

# **ATTACHMENTS FOR: AGENDA NO. 1/18 Finance and Governance Committee**

Meeting Date: Tuesday 20 February 2018

Location: Council Chambers, Level 1A, 1 Pope Street, Ryde

Time: 6.00pm

### ATTACHMENTS FOR FINANCE AND GOVERNANCE COMMITTEE

**Item** 

5 DECEMBER QUARTERLY REVIEW REPORT - FOUR YEAR DELIVERY PLAN 2017-2021 AND 2017/2018 OPERATIONAL PLAN

Attachment 1 Quarterly Review Report - Quarter Two - October - December 2017



### PART A - GENERAL MANAGER'S OVERVIEW

- Highlights
- Financial Management
- Corporate Performance Measures

### **PART B – OUTCOME SUMMARIES**

- City of Liveable Neighbourhoods
  - Summary Highlights
  - Financial Management
  - Program Performance Measures
  - Projects
- City of Wellbeing
- City of Prosperity
- City of Environmental Sensitivity
- City of Connections
- City of Harmony and Culture
- City of Progressive Leadership

### PART C – APPENDICES

- Appendix A Reserve Listing Report
- Appendix B 2017/18 Quarterly Changes Report
- Appendix C- Consolidated Income and Expenditure Estimates 2017/18

### **General Manager**

This December Quarterly Review reports on the progress towards the achievement of the City of Ryde's Delivery Plan 2017-2021 including the 2017/18 One Year Operational Plan. Council monitors the progress of the Operational Plan on a quarterly basis, with the report highlighting Council's performance against key indicators and the planned projects.

Council's available Working Capital is projected to decrease by \$1.04 million to approximately \$4.61 million as at 30 June 2018, noting \$1.50 million from working capital is proposed to be transferred to the Ryde Central Reserve. Council is projecting an Operating Result before Depreciation and Capital Grants and Contributions as at 30 June 2018 from an original budget surplus of \$19.42 million to a revised surplus of \$20.33 million. Overall, Council's financial position continues to be sound.

This report demonstrates Council's commitment to complete the majority of planned projects in our 2017/18 Operational Plan. In total there are 113 Capital and Non Capital projects, for completion by the 30 June 2018. The 113 projects are made up of the 2017/18 Operational Plan projects, new projects added throughout the quarter by Council resolution and projects carried over into this year from 2016/17. All projects had commenced during the October - December Quarter. Of these 13 were reported as completed, 10 were noted as requiring attention and one had been cancelled. The remaining 89 were reported as on track to be delivered as planned.

All Departments were progressing well towards delivering their Corporate Performance Indicator targets. The majority of corporate indicators are on track to achieve or exceed their annual targets by June 2018. During the quarter Council responded to 8,357 customer requests and 5,595 items of correspondence within required timeframes, giving a result of 94% and 91% respectively. Income and expenditure results are also within target projections.

As at December 2017, 29% of management positions were held by women, against a target of 35%. A total of 5 of the 9 Audit Recommendations scheduled to be completed during the quarter were actually completed, with plans in place to complete the remainder during the March quarter in 2018.

The following financial summary is provided on the key components of Council's Operational Plan 2017-18 and is supported by detailed information in the appendices.

# **Quarterly Review Report 1 October – 31 December 2017**

## Highlights

### **December Quarterly Review**

- Council's available Working Capital is projected to decrease by \$1.04 million to approximately \$4.61 million as at 30 June 2018, noting \$1.50 million Working Capital is proposed to be transferred to Ryde Central Reserve. This level of Working Capital is regarded as acceptable, being above Council's minimum Working Capital balance of \$4 million.
- Council is projecting an Operating Result before Depreciation and Capital Grants and Contributions from an original \$19.42 million budget surplus to a revised \$20.33 million surplus.
- Overall, Council's financial position continues to be sound.

2017/18	Original Budget 2016/17 (\$'000)	Carryover Budget 2016/17 (\$'000)	Previously Approved Changes (\$'000)	Revised Budget (\$'000)	Proposed Changes (\$'000)	Projected Budget (\$'000)	Actual YTD (\$'000)	Budget YTD (\$'000)	% Variance
Base									
Income	(119,609)		245	(119,364)	(999)	(120,364)	(104,282)	(101,636)	2.60%
Expenditure	95,232		839	96,071	39	96,110	39,788	44,594	-10.78%
Total Base	(24,377)		1,084	(23,294)	(960)	(24,254)	(64,494)	(57,042)	13.06%
Non-Capital									
Income	(20)	(172)		(192)	134	(58)	(29)	(192)	-84.70%
Expenditure	3,372	585	106	4,063	(78)	3,984	1,162	2,337	-50.27%
Total Non-capital	3,352	413	106	3,871	56	3,927	1,133	2,145	-47.18%
Capital									
Income	(20,414)	(433)	(2,544)	(23,391)	(1,005)	(24,396)	(10,102)	(12,074)	-16.34%
Expenditure	39,433	12,089	4,795	56,316	2,046	58,362	22,102	35,555	-37.84%
Total Capital	19,019	11,655	2,250	32,925	1,041	33,966	12,000	23,480	-48.89%
Transfers from reserves	(67,511)	(12,033)	(3,950)	(83,493)	(5,314)	(88,808)	(169)	(13,051)	-98.71%
Transfers to Reserves	68,945	(35)	980	69,890	6,112	76,002		(35)	-100.00%
<b>Total Reserve Movements</b>	1,434	(12,068)	(2,970)	(13,604)	798	(12,806)	(169)	(13,086)	-98.71%
Net Result Excluding Reserves	(2,006)	12,068	3,440	13,502	137	13,639	(51,361)	(31,417)	63.48%
Book Value of Assets	(1,000)			(1,000)		(1,000)	(920)	(500)	84.09%
Advances									
Loan Proceeds	(350)			(350)	100	(250)		(175)	-100.00%
Loan Repayments	914			914		914	441	457	-3.41%
Total Other Items	(436)			(436)	100	(336)	(479)	(218)	119.72%
Net Result	(1,008)	0	470	(538)	1,035	497	(52,009)	(44,721)	16.30%

### **Quarterly Review Report 1 October – 31 December 2017**

### Financial Position – December Quarterly Review

Following this quarter's budget review as stated, Council's financial position has improved with a net increase of \$1.91 million in Council's Operating Surplus (\$0.91 million before Depreciation and Capital Grants and Contributions). A majority of this increase will be \$1.00 million for Developer Contribution received in relation to Capital Projects, \$0.60 million additional investment interest received, \$0.20 million additional rates income and \$0.20 million Enforcement levy.

Council's available Working Capital has reduced by \$1.04 million to \$4.61 million. The reduction is mainly due to \$1.50 million working capital transferred to Ryde Central Reserve.

The Capital Works Program, YTD, is at approximately 37.87% net financially, excluding contributed assets.

Operating expenses, YTD, are within 12.74% (favourable) of the budgeted amounts, which is a good result.

Operating Income (Base Budget and Non-Capital & Capital Income) is projected to increase by \$1.87 million (1.31%) and Operating Expenses are projected to decrease by \$0.04 million (-0.04%), a net increase in Operating Surplus of \$1.91 million to \$44.72 million. This is an excellent result given the tight revenue base from which Council is operating.

Council had budgeted to undertake \$56.32 million of capital works. This is projected to increase by \$2.05 million, resulting in a revised total capital works budget of \$58.36 million.

### **Base Budget**

Base Budget Income is projected to increase by \$1.00 million to \$120.36 million, while Base Budget Expenses are projected to increase by \$0.04 million to \$96.11 million, giving a net projected increase in the Base Budget Surplus of \$0.96 million (4.12%).

### **Non-Capital Budget**

Non-Capital Expenses are projected to decrease by \$0.08 million to \$3.98 million, giving a net projected increase in net Non-Capital Expenditure of \$0.06 million (1.45%).

### **Capital Budget**

Capital Income is projected to increase by \$1.01 million to \$24.40 million, while Capital Expenses are projected to increase by \$2.05 million to \$58.36 million, giving a net projected increase in net Capital Expenditure of \$1.04 million (3.16%).

### **Reserve Movements**

The net movement of Reserves was budgeted to be a net transfer from reserves of \$13.60 million for works carried over plus funding other works. This is projected to have a net decrease of \$0.80 million from reserves to a total of \$12.80 million transfer from reserves.

# **Quarterly Review Report 1 October – 31 December 2017**

# **Summary by Program – Net Financial Result**

Period ended December 2017	Original Budget 2017/18 (\$'000)	Revised Budget (\$'000)	Proposed Changes (\$'000)	Projected Budget (\$'000)	Actual YTD (\$'000)	Budget YTD (\$'000)	% Variance
Catchment program	2,164	2,169	0	2,169	2,315	2,958	-21.7%
Centres and Neighbourhood program	3,576	3,576	0	3,576	2,808	3,862	-27.3%
Community and Cultural program	2,976	3,010	-10	3,000	955	1,687	-43.4%
Customer and Community Relations program	3,616	3,485	0	3,485	1,495	1,687	-11.3%
Economic Development program	339	339	-14	325	189	209	-9.5%
Environmental program	625	625	0	625	772	336	129.8%
Foreshore program	87	87	0	87	208	644	-67.8%
Governance and Civic program	3,939	3,968	0	3,968	1,984	2,489	-20.3%
Internal Corporate Services program	-37,870	-37,258	1,235	-36,023	-65,102	-62,207	4.7%
Land Use Planning program	1,269	1,195	-15	1,180	-7,182	-9,323	-23.0%
Library program	4,615	4,610	0	4,610	2,104	2,692	-21.8%
Open Space, Sport & Recreation program	8,817	8,832	39	8,871	9,601	8,792	9.2%
Organisational Development program	252	267	0	267	121	137	-11.8%
Paths and Cycleways program	1,582	1,582	-75	1,507	2,064	2,627	-21.4%
Property Portfolio program	1,141	1,233	0	1,233	1,388	2,568	-45.9%
Regulatory program	-1,325	-1,661	-200	-1,861	-1,499	-867	72.9%
Risk Management program	3,130	3,242	0	3,242	2,000	2,066	-3.2%
Roads program	569	686	0	686	6,006	5,586	7.5%
Strategic City program	128	115	0	115	140	184	-24.0%
Traffic & Transport program	490	490	75	565	1,267	1,814	-30.2%
Waste and Recycling program	-1,128	-1,128	0	-1,128	-13,643	-12,661	7.8%
GRAND TOTAL NET RESULT	-1,008	-538	1,035	497	-52,009	-44,721	16.3%

### CORPORATE PERFORMANCE DASHBOARD

**Customer Satisfaction** 

Annual Indicator







# Insights

### **Customer**

Responses to customer requests, inwards correspondence response times and responses to complaints were all above target during the quarter.



Income



Expenditure



# **Financials and Projects**

**Income and Expenditure** – results are consistent with previous years and previous quarters.

# Lost Time Injuries

approved income

4

Lost time Injury during the Quarter

Dec-17





# **Organisation**

Women in Leadership – As at December 2017, 29% of management positions were held by women, compared to a target of 35%.

Audit Recommendations – Four recommendations were not completed on time. Plans are in place for completion of these by March 2018.

City of Liveable Neighbourhoods City of Wellbeing City of Prosperity City of Environmental Sensitivity City of Connections City of Harmony and Culture City of Progressive Leadership

# City of Liveable Neighbourhoods

A range of well-planned clean and safe neighbourhoods, and public spaces, designed with a strong sense of identity

### **GOAL ONE**

All residents enjoy living in clean, safe, friendly and vibrant neighbourhoods

### **STRATEGIES**

To create welcoming neighbourhoods that are inviting, safe and enjoyable.

To support a variety of uses and activities in our neighbourhoods, which contribute to a desirable lifestyle.

To collaborate with our partners to increase social and recreational opportunities in our neighbourhoods.

### **GOAL TWO**

Our community has a strong sense of identity in their neighbourhoods and are actively engaged in shaping them.

### **STRATEGIES**

To plan and design our neighbourhoods in response to our community's needs, wants and sense of belonging.

To encourage and support local identity and character in our suburbs and neighbourhoods and protect our local heritage.

### **GOAL THREE**

Our neighbourhoods thrive and grow through sustainable design, planning and regulation that support community needs.

#### **STRATEGIES**

To design our city to reflect the unique character, identity and housing needs of our community.

To pursue sustainable design and adopt best practice in the planning of our suburbs and neighbourhoods.

To create active public places and spaces through good planning and design.

### **Summary**

Delivery of this outcome is progressing well.

Highlights include the completion of the Gladesville Clock Tower Monument and the relocation of the Tramway Monument in the Ryde Town Centre to the Corner of Church Street and Balxland Road.

2017/18 (\$'000)	Revised Budget	Proposed Changes	Projected Budget	Actual YTD	Budget YTD	% Variance
Base						
Income	(4,837)	(196)	(5,033)	(3,191)	(2,659)	20.04%
Expenditure	9,616	(4)	9,612	4,375	4,878	-10.30%
Total Base	4,779	(200)	4,579	1,184	2,219	-46.66%
Non-Capital						
Income						
Expenditure	556		556	107	296	-64.00%
Total Non-Capital	556		556	107	296	-64.00%
Capital						
Income						
Expenditure	527	(40)	487	219	289	-24.34%
Total Capital	527	(40)	487	219	289	-24.34%
Transfers from reserves	(1,153)		(1,153)	(21)	(67)	-68.33%
Transfers to Reserves	99		99		(21)	-100.00%
<b>Total Reserve Movements</b>	(1,054)		(1,054)	(21)	(88)	-75.95%
Book Value of Assets						
Advances						
Loan Proceeds						
Loan Repayments						
<b>Total Loan Proceeds</b>						
Net Result for Outcome	4,807	(240)	4,567	1,488	2,717	-45.23%

# **Outcome: A City of Liveable Neighbourhoods**

## **Performance Indicators 2017/18**

Measure	Program	Target	Result	Status	Comments
% community satisfaction with graffiti removal	Centres and Neighbourhood Program	≥ 44%	98%	Annual Measure	
# of food premises inspections, annually	Regulatory Program	≥ 850	150	On Track	Staff vacancy being filled in Qrt 3. Inspection numbers expected to increase during last 2 quarters and achieve target as a result.
Mean gross assessment time (in days)	Regulatory Program	< 95	80	On Track	
Mean gross determination time - commercial, retail, office	Regulatory Program	< 91	88	On Track	
Mean gross determination time – residential alts & adds	Regulatory Program	< 77	60	On Track	
Mean gross determination time – single new dwellings	Regulatory Program	< 105	86	On Track	
Mean no. of DAs per FTE	Regulatory Program	> 59	22	Annual Measure	YTD results indicate the Assessment Department are on track to achieve the annual target.
Total approved development value (in millions)	Regulatory Program	> 0	553	On Track	
Total no. of DAs determined	Regulatory Program	> 0	220	On Track	

	Centres and Neighbourhoods Program	Time	Cost	Scope	Delivery date	Status	Approved budget	YTD Actual	Comments
CF	Gladesville Clocktower Monument Conservation	on track	on track	on track	December 2017	Completed	\$100,866	\$102,374	
	Neighbourhood Centre Renewal	on track	on track	on track	June 2018	On Track	\$109,800	\$18,404	Design consultation for Avon and Pittwater undertaken in Q2.
CF	Ryde Town Centre Monuments	on track	on track	on track	Jul 2017	Completed	\$23,100	\$21,926	Relocation of the Tramway Monument has been completed.
	Land Use Planning program								
CF	Affordable Housing Calculator	on track	on track	on track	June 2018	On Track	\$15,000	\$11,680	Planning Proposal forwarded to Department of Planning requesting Gateway Determination.
	Local Environmental Plan Review	on track	on track	on track	2018-19	On Track	\$120,000	\$0	
	Open Space, Sport & Recreation program								
CF	Street Tree Planting Program	on track	on track	on track	June 2018	On Track	\$88,447	\$41,261	Stock being procured, letters to residents sent, plantings to occur in Q4.
	Update Open Space Planning Master Plan	on track	on track	on track	June 2018	On Track	\$200,000	\$34,776	Consultation for Gannon and ELS Hall Master plans undertaken in Q2.

# City of Wellbeing

A healthy and safe community, with all supported throughout their life by services, facilities and people.

### **GOAL ONE**

Our residents are encouraged and supported to live healthy and active lives.

#### **STRATEGIES**

To offer a range of cultural, sport, recreational and leisure facilities to meet the needs of all.

To provide a variety of activities that encourage social interaction and stimulate every day wellbeing.

To collaborate with our partners to encourage more people to lead healthy and active lives locally.

### **GOAL TWO**

All residents feel supported and cared for in their community through the provision of ample services and facilities.

### STRATEGIES

To provide services and facilities that meets the needs and challenges of all our community, throughout the cycles of their life.

To collaborate with our partners to offer the whole community a range of quality services and facilities.

To influence decision makers to provide health and welfare services that meet the needs of all our community..

### **GOAL THREE**

Residents feel secure and included in an environment where they can connect socially and are supported by their neighbours.

#### **STRATEGIES**

To encourage a healthy, happy, inclusive and active community where neighbours look out for each other.

To provide safe community spaces and places for people to meet and get to know each other.

## **Summary**

Delivery of this outcome is progressing well. Highlights for the quarter include the completion of John Miller and Lynelle Parks projects.

There are two projects that are not on track for time. Current issues may impact the completion date for one of these projects - Playground Renewal & Upgrade.

The current Statewide shortage of Occupational Therapists is impacting delivery of Council's Home Modification service.

2017/18 (\$'000)	Revised Budget	Proposed Changes	Projected Budget	Actual YTD	Budget YTD	% Variance
Base		J				
Income	(8,235)	(3)	(8,238)	(5,022)	(4,787)	4.91%
Expenditure	17,130	8	17,138	7,943	8,752	-9.24%
Total Base	8,895	5	8,900	2,921	3,964	-26.32%
Non-Capital						
Income	(134)	134			(134)	-100.00%
Expenditure	531	(134)	397	93	406	-77.12%
Total Non-Capital	397		397	93	272	-65.82%
Capital						
Income	(360)		(360)	(14)	(360)	-96.22%
Expenditure	18,978	125	19,102	6,687	13,791	-51.51%
Total Capital	18,617	125	18,742	6,674	13,431	-50.31%
Transfers from reserves	(23,045)	(196)	(23,241)		(8,579)	-100.00%
Transfers to Reserves	4,467	150	4,617		50	-100.00%
<b>Total Reserve Movements</b>	(18,578)	(46)	(18,623)		(8,529)	-100.00%
Book Value of Assets						
Advances						
Loan Proceeds						
Loan Repayments	275		275	136	138	-1.34%
<b>Total Loan Proceeds</b>	275		275	136	138	-1.34%
Net Result for Outcome	9,607	84	9,691	9,823	9,276	5.90%

# **Outcome: A City of Wellbeing**

## **Performance Indicators 2017/18**

Measure	Program	Target	Q2 Result	Status	Comments
% capacity of leased halls booked (capacity based on 8 hour booking per day)	Community and Cultural Program	60%	77.5%	On Track	
% capacity of leased meeting rooms booked (capacity based on 8 hour booking per day)	Community and Cultural Program	40%	68%	On Track	
% of program and policy initiatives demonstrating collaboration	Community and Cultural Program	-	80%	On Track	
No. of clients using the home modification service	Community and Cultural Program	≥ 250	78	Off Track	HMMS has met with Occupational Therapists in October with a view of improving process due to the existing OT shortage. There is a waiting list of 46 clients waiting for an OT assessment. Had these assessments occurred the KPI would have been met and be on track
% capacity of parks/fields booked (capacity based on 8 hour booking per day)	Open space, sport and recreation program	≥ 38%	31%	On Track	On Track to meet annual target
% compliance - % compliance with pool water bacteriological criteria at the RALC	Open space, sport and recreation program	= 100%	100%	On Track	
Number of participants in organised sport on Council's active open space areas	Open space, sport and recreation program	> 500,000	121,000	On Track	On Track to meet annual target
Number of visitors to RALC	Open space, sport and recreation program	≥ 790,000	221,074	On Track	On track to meet yearly target

	Property Portfolio program	Time	Cost	Scope	Delivery date	Status	Approved budget	YTD Actual	Comments
CF	Community Buildings Renewal	on track	on track	on track	June	On Track	\$442,043	\$88,686	
	Library program								
	Community Buildings Renewals - Libraries	action required	on track	on track	Jun 2018	On Track	\$100,000	\$15,792	Two child projects. CCTV at North Ryde Library on track. Upgrade to staff exit at Eastwood Library requires further action.
	Digital enhancement for Libraries	on track	on track	on track	Jun 2018	On Track	\$34,000	\$743	Preliminary work undertaken, quotes received
CF	RFID equipment replacement	on track	on track	on track	Mar 2018	On Track	\$212,000	\$204,517	Installation complete. Minor works underway to finalize project
	Traffic & Transport program								
	Pedestrian Infrastructure Safety Around Schools Program	on track	on track	on track	Jun 2018	On Track	\$540,000	\$81,000	75% designs complete. Badajoz Road raised crossing implemented. Remaining raised crossings to commence construction in Q3 for completion in Q4.
	Road Safety Plan	on track	on track	on track	July 2017	Completed	\$134,306	\$0	This project was completed in 2016/17 and incorporated within the Morrison Road LATM study investigation and implementation.
	Strategic City program								
CF	Lachlan's Line - Community Facility	on track	on track	on track	June 2018	On Track	\$17,764	\$29,016	

	Open Space, Sport & Recreation program	Time	Cost	Scope	Delivery date	Status	Approved budget	YTD Actual	Comments
CF	Construction of Skate Facilities within City of Ryde	on track	on track	on track	June 2018	On Track	\$547,001	\$95,022	Tender commenced - report on results of tender to be reported to Council in Q3.
	Denistone East Bowling Club - Future Use	on track	on track	on track	June 2018	On Track	\$21,100	\$0	Preparatory work for next year's design/construct project is scheduled for Q4.
CF	Development of the Olympic Park Strategic Plan and Master Plan	on track	on track	on track	July 2017	On Track	\$396,915	\$92,934	There are 6 stages to the project. Stage 1 (Background Report) is complete, Stage 2 (Community Facility Analysis & Report) is complete, Stage 3 (Stakeholder Consultation) is complete and Stage 4 (Component Brief and Draft Strategic Plan) is 20% complete
	Implementation of Children Play Plan	on track	on track	complete	Jan 2018	Completed	\$6,175	\$4,975	Funds expended for the Elouera Reserve Playground Upgrade.
CF	Implementation of Children Play Plan -P2	on track	on track	on track	Jan 2018	On Track	\$279,624	\$285,371	Funds expended on the Elouera Reserve Project to be completed Q3.
	Passive Parks Expansion and Improvement	on track	on track	on track	May 2018	On Track	\$721,753	\$255,820	255 Quarry Rd works scheduled to be completed Q3, Tuckwell Park works scheduled to be completed Q4, Denistone Park dog off leash works scheduled for Q4, Fitness Equipment and Carryover projects completed.
CF	Playground Renewal & Upgrade	action required	on track	on track	2018-19	Issues noted	\$1,249,471	\$645,222	Forward Planning to be completed Q3, Carryover, John Miller Park and Lynelle Park playgrounds complete, ELS Hall Park works scheduled to commence in Q4 and completed in Q1 2018/19.
	RALC Asset Renewal	on track	on track	on track	June 2018	On Track	\$145,000	\$32,453	3 Child Projects completed - painting in Centre, pool inflatable, & security system upgrade. Two planned projects are to be cancelled - renewal of speakers, staff room upgrade. Remaining child projects on track
CF	Shrimptons Creek Corridor Embellishment (Precinct Activation)	on track	on track	on track	2018-19	On Track	\$2,850,114	\$1,542,688	Elouera Reserve to be completed Q3, Creek rehabilitation works to be completed Q4. Design consultant appointed and works in Wilga Park not scheduled to commence until August 2018.
	Sportsfield Floodlighting Expansion	on track	on track	on track	Jun 2018	On Track	\$150,000	\$25,948	Awaiting DA approval. RFQ scheduled for Q3
CF	Sportsfield Floodlighting Renewal	on track	on track	on track	Apr 2018	On Track	\$282,693	\$105,579	Forward Planning complete, Meadowbank Park contract awarded and works scheduled for Q4, Westminster Park works to be completed Q3.
CF	Sportsfield Renewal & Upgrade	on track	on track	on track	Mar 2018	On Track	\$1,016,792	\$644,309	Four projects including the carryover projects completed, Santa Rosa and Bill Mitchell Car Parks works scheduled for Q3, Tuckwell Park works scheduled for Q4, Meadowbank Park Field Renewal works to be completed Q3.
	Sportsground Amenities Renewal & Upgrade	on track	on track	on track	May 2018	On Track	\$530,000	\$335,321	Three projects completed, Pidding Park design scheduled for Q4, Putney Park community consultation in progress.
	Synthetic Playing Surfaces Expansion	on track	on track	on track	May 2018	On Track	\$3,891,331	\$2,208,156	Synthetic Surface works (Christie Park) scheduled to be completed in Q3, Consultant engaged for design of amenities building scheduled for completion in Q4.

# City of Prosperity

Creating urban centres which champion business, innovation and technology to stimulate economic growth and local

### **GOAL ONE**

Our Community and businesses across the city flourish and prosper in an environment of innovation progression and economic growth.

#### **STRATEGIES**

To create a strong economic direction, with incentives that encourages new and diverse business investment and opportunities.

To work with relevant partners to share

our brand, provide facilities and services to attract and retain local business in our city.

To share growth, prosperity and opportunities across the whole community.

### **GOAL TWO**

Our city is well-designed and planned to encourage new investment, local jobs and business opportunities.

#### STRATEGIES

To respond in our planning, now and in the future, to global and metropolitan trends.

To provide innovative and integrated solutions to locate jobs, transport and housing together, to reduce time and travel costs and improve amenity.

To design retailing places that encourage and attract a diversity of business opportunities and jobs.

### **GOAL THREE**

Macquarie Park is recognised globally and locally as an innovative education and technology hub.

### **STRATEGIES**

To brand, design and activate Macquarie Park as a distinctive, attractive and sustainable high technology centre of regional excellence.

To take a leadership role to improve movement to, from, through and within Macquarie Park.

To optimise and promote Macquarie Park's distinctive qualities, to attract and create new and ongoing investment, assisting business to contribute to the Ryde community.

### **Summary**

Delivery of this outcome is progressing well.

One project, Multi Function Poles in Macquarie Park now needs to be deferred until 2018-19 pending completion of the Bus Priority works by RMS.

2017/18 (\$'000)	Revised Budget	Proposed Changes	Projected Budget	Actual YTD	Budget YTD	% Variance
Base		J	j			
Income	(16)		(16)	(3)	(8)	-58.31%
Expenditure	1,460		1,460	664	746	-11.06%
Total Base	1,444		1,444	660	738	-10.54%
Non-Capital						
Income				(4)		
Expenditure	499	(44)	455	164	276	-40.77%
Total Non-Capital	499	(44)	455	160	276	-42.13%
Capital						
Income						
Expenditure	3,841	(341)	3,500	798	2,433	-67.20%
Total Capital	3,841	(341)	3,500	798	2,433	-67.20%
Transfers from reserves	(4,454)	341	(4,113)	(15)	(1,078)	-98.61%
Transfers to Reserves						
<b>Total Reserve Movements</b>	(4,454)	341	(4,113)	(15)	(1,078)	-98.61%
Book Value of Assets						
Advances						
Loan Proceeds						
Loan Repayments						
Total Load Proceeds						
Net Result for Outcome	1,329	(44)	1,285	1,603	2,369	-32.34%

# **Outcome: A City of Prosperity**

## **Performance Indicators 2017/18**

Measure	Program	Target	Result	Status	Comments
% community satisfaction with Council's supporting of	Economic Development	0	No Data	Annual	
local jobs and businesses	Program	U	NO Data	Measure	
% Customers Satisfied with CoR's Business Workshops	Economic Development	0	No Data	Annual	
% Customers Satisfied with Con's Business Workshops	Program		NO Data	Measure	

	Centres and Neighbourhood program	Time	Cost	Scope	Delivery date	Status	Approved budget	YTD Actual	Comments
CF	Multi-Function Poles in Macquarie Park	action required	action required	action required	2018-19	Deferred	\$1,227,437	\$114,695	This project has been deferred pending completion of the Bus Priority works. The project will be reconsidered following the rail shutdown to ensure no undue impact on traffic and pedestrians during the shutdown.
CF	Town Centre Upgrade Renewal	on track	on track	on track	June 2018	On Track	\$1,351,655	\$441,002	Tender completed - results to be reported to Council in Q3.
	Transport Management Association	on track	on track	on track	June 2018	On Track	\$100,000	-	
CF	West Ryde Plaza	on track	on track	on track	June 2018	On Track	\$1,151,415	\$242,091	Consultation on concept designs undertaken. Tender to be held in Q3.
	Community and Cultural program								
CF	Macquarie-Ryde Futures - PhD - Housing and Community Development (Macquarie Park)	on track	on track	on track	June 2018	On Track	\$30,000	\$30,000	
	Economic Development program								
	Centres Activation Program (Town and Neighbourhood Centres)	on track	on track	on track	Jun-18	On Track	\$155,800	\$72,863	
	Economic Development Plan Implementation	on track	on track	on track	Jun-18	On Track	\$40,000	\$18,777	25 businesses utilised our SME Business Advisory services this quarter, Council's Shop Local campaign was also launched with two videos highlighting local businesses serving their local communities.
	Implementation-Macquarie Park Marketing Plan	on track	on track	on track	Jun-18	On Track	\$75,000	\$8,309	Advanced Manufacturing Forum held, early stakeholder consultation for an updated Macquarie Park Marketing Plan has also commenced, and planning/preparations for February's IT Industry Sector Forum also commenced.

	Land Use Planning program	Time	Cost	Scope	Delivery date	Q2 Status	Approved budget	YTD Actual	Comments
CF	Macquarie-Ryde Futures - PhD - Housing and Community Development (Macquarie Park)	on track	on track	on track	Jun-18	On Track	30,000	-	
	Open Space, Sport & Recreation program								
CF	Macquarie Park, Waterloo Rd	on track	on track	on track	2018-19	Issues noted	6,000,000	-	Discussions with State Government regarding the details of the delivery of the park are still ongoing.
	Strategic City program								
	Wireless Services and Smart Technologies Implementation in Macquarie Park	on track	on track	on track	Jun-18	On Track	50,000	\$4,540	MPID received grant funding to provide complementary project. Collaboration with MPID will be undertaken in Q3 to ensure the scope of Council's project and the Grant project are synchronised to maximise community benefit.

# City of Environmental Sensitivity

Working together as a community to protect and enhance our natural and built environments for the future.

### **GOAL ONE**

Our residents, businesses and visitors collaborate in the protection and enhancement of our natural environment.

### **STRATEGIES**

To raise awareness in our community on the future challenges to our natural environment and the actions required to mitigate them.

To actively collaborate with our community and businesses to care for and enhance our environment.

To provide incentives which encourage all to enhance, preserve and protect our natural ecosystems.

### **GOAL TWO**

To encourage and enable all our residents to live a more environmentally sensitive life.

### **STRATEGIES**

To collaborate with relevant partners to facilitate simple and flexible planning controls, to encourage our community to embrace sustainable development.

To promote and offer education on the benefits and savings that can be achieved by supporting sustainable lifestyles.

### **GOAL THREE**

As we grow, we protect and enhance the natural and built environments for future enjoyment and manage any impacts of climate change.

### **STRATEGIES**

To lead by example and demonstrate environmental sensitivity in all that we do.

To work collaboratively with neighbouring councils to develop measures to protect our natural environment and bio-diversity.

To take a leadership role and enhance our capacity to manage any impact of climate change and protect our community.

### **Summary**

Overall delivery of this outcome is progressing well.

There are potential delays affecting delivery of two projects - Ann Thorn Park Catchment Works and Shepherds Bay Outlet works.

Additional funding is being requested for **Stormwater Asset Replacement Renewal** to meet scope adjustments due to latent conditions (rock excavation and utility relocation) and integration with developer works.

Council is currently awaiting a decision from RMS on whether they want to proceed with the **Bennelong Park Groyne and Foreshore Improvement Project** once design and costing is confirmed.

2017/18 (\$'000)	Revised Budget	Proposed Changes	Projected Budget	Actual YTD	Budget YTD	% Variance
Base						
Income	(22,365)		(22,365)	(20,984)	(20,056)	4.63%
Expenditure	23,462		23,462	8,633	8,932	-3.35%
Total Base	1,097		1,097	(12,351)	(11,124)	11.03%
Non-Capital						
Income				(0)		
Expenditure	482	100	582	284	266	6.78%
Total Non-Capital	482	100	582	284	266	6.78%
Capital						
Income	(455)	(670)	(1,125)	(1,060)	(215)	392.26%
Expenditure	6,311	1,270	7,581	3,357	3,592	-6.54%
Total Capital	5,855	600	6,455	2,297	3,376	-31.97%
Transfers from reserves	(24,267)	(700)	(24,967)		(1,110)	-100.00%
Transfers to Reserves	20,099		20,099			
<b>Total Reserve Movements</b>	(4,168)	(700)	(4,868)		(1,110)	-100.00%
Book Value of Assets						
Advances						
Loan Proceeds						
Loan Repayments						
Total Loan Proceeds						
Net Result for Outcome	3,266		3,266	(9,770)	(8,591)	13.72%

# **Outcome: A City of Environmental Sensitivity**

### **Performance Indicators 2017/18**

Measure	Program	Target	Result	Status	Comments
% of stormwater assets that are condition level 4 or better	Catchment Program	99%	99%	Annual	
				Measure	
% reduction in water used - all facilities below 2003/04 base	<b>Environmental Program</b>	≥ 10	7.8	Annual	Usage is trending below target when compared to first 2 quarters of 03/04
year (shared with Operations)				Measure	

	Catchment program	Time	Cost	Scope	Delivery date	Status	Approved budget	YTD Actual	Comments
	Ann Thorn Park Catchment Works	action required	on track	on track	Jun 2018	Issues noted	\$600,000	\$90,000	Final design dependent on adjacent development works
	Shepherds Bay Outlet	action required	on track	on track	June 2018	Issues noted	\$100,000	\$15,000	Design only in 2017/18. Design consultant to be commissioned in Q3. Final design is dependent on adjacent development.
CF	Stormwater Asset Replacement Renewal	on track	action required	on track	June 2018	Issues noted	\$1,940,000	\$1,332,655	4 projects are completed. 3 Projects are due to commence construction in Q3. All remaining projects are well advanced into detailed design. QBR2 has been requested to meet necessary scope adjustments.
CF	Stormwater Improvement Works Renewal	on track	on track	on track	June 2018	On Track	\$1,275,138	\$929,504	3 projects completed. Remaining projects to commence construction in Q3
	Foreshore program								
	Bennelong Park Groyne and Foreshore Improvement Project	on track	on track	on track	Mar 2018	Issues noted	\$400,000	\$60,000	Stage 1 desktop scope and costing audit to commence Qrt 3. GHD Consultants have been engaged. There were initial delays in negotiating delivery agreement and construction contract with RMS and Department of Transport. This project is being fully funded by RMS and they will determine whether or not the project proceeds beyond Stage 1 once the scope, design and costing is confirmed. RMS have committed \$400k to this project and have requested that Council deliver the project. Contracts are being designed on that basis.

	Environmental program	Time	Cost	Scope	Delivery date	Status	Approved budget	YTD Actual	Comments
CF	RALC Multi-Purpose Centre - Solar	on track	on track	on track	May 2018	On Track	\$670,779	\$483,988	Panel installation commenced. Control and optimisation of the RALC site with solar under investigation. Investigation for solar credits underway. RALC site registration as Power Plant underway/ awaiting confirmation by Ausgrid. On-track for completion this financial year.
	SWAP_ Waste - to - Art	on track	on track	on track	2018-19	On Track	\$32,000	\$17,878	SWAP 2017 completed in August 2017. SWAP 2018 scheduled for completion August/September 2018. Currently advertising for new curator. Appointment of curator next quarter.
	Open Space, Sport & Recreation program								
CF	Park & Open Space Tree Planting Program	on track	on track	on track	May 2018	On Track	\$73,341	\$21,946	Locations identified, stock currently being procured. Planting to occur in Q4.
	Ryde Biodiversity Plan - Implementation	on track	on track	on track	Jun 2018	On Track	\$140,000	\$0	Companion Animal flyer for FOM Wildlife Reserve designed, printed and distributed. Signage installed at FOM entry points and social media promotion. Finalisation of Bundarra Reserve delineation fencing to restore Reserve. Spring Flora and Fauna Surveying completed in draft. Reviewed new site management strategies for Bushcare Volunteer Program.
CF	Terry Creek Walking Trail	on track	on track	on track	2018-19	On Track	\$351,377	\$45,586	Community consultation completed in October 2017. Site assessment for drainage works completed. Tender for initial stage of trail out to market.
	Waste and Recycling program								
	Community Problem Waste Recycling Centre	on track	on track	on track	2018-19	Completed	\$185,000	\$196,891	
	Home Waste & Sustainability	on track	on track	on track	Jun 2018	On Track	\$75,000	\$32,878	37 audits applications received. 34 audits conducted. Annual evaluation designed and launched this quarter.
CF	Illegal Dumping Surveillance & Reduction	on track	on track	on track	June 2018	On Track	\$35,395	\$30,195	Lease of surveillance cameras extended to April. Positive feedback from residents relating to illegal dumping surveillance camera deterring illegal dumping.
	Managing Waste Reduction in Multi Unit Dwellings	on track	on track	on track	June 2018	On Track	\$80,000	\$1,879	Project is underway, working with Strata to assist with clean up booking and illegal dumping.
CF	Mobile Problem Waste Recycling Stations	on track	on track	on track	June 2018	On Track	\$14,599	\$4,301	Investigation underway for further sites
	Old Landfill Sites Subsidence Program Renewal	on track	on track	on track	Feb 2018	On Track	\$300,000	\$168,377	Bill Mitchell Park and Morrison Bay Park Field 3 works to be completed Q3.
	Porters Creek Precinct	on track	on track	on track	June 2018	On Track	\$600,000	\$208,473	Project scope reduced, budget adjustment has been entered to reflect reduced scope.

# City of Connections

Access and connection to, from and within the City of Ryde. Providing safe, reliable and affordable public and private travel, transport and communication infrastructure.

### **GOAL ONE**

Our residents, visitors and workers are able to easily and safely travel on public transport to, from and within the City of Ryde

#### **STRATEGIES**

To improve transport connections between our centres, neighbourhoods and workplaces, that are accessible and safe.

To collaborate with relevant parties to maintain and develop better transport options that are convenient, safe, affordable and sustainable.

To encourage the use of environmentally friendly transport options..

### **GOAL TWO**

Our community has the option to safely and conveniently drive, park, cycle or walk around their city.

#### **STRATEGIES**

To improve connectivity between and accessibility to our suburbs, centres, open spaces and places.

To improve car parking options in our busiest centres.

To influence decision makers so they respond to our major road, cycle and pathway needs.

### **GOAL THREE**

Our residents, visitors, workers and businesses are able to communicate locally and globally...

#### **STRATEGIES**

To create publicly available spaces that offer access to communication technologies.

To create a WiFi City that offers our community accessible and fl exible communication.

To collaborate with others to provide emerging communication technology in our city.

## **Summary**

Delivery of this outcome is progressing well.

There are 6 projects noting issues:

- Road Resurfacing Renewal, and Road Kerb Renewal are experiencing delays while additional funds are sought
- Footpath Construction Expansion is also awaiting funding, and delivery of the Eastwood Transport Management and Access Plan 2008 is awaiting Parramatta Council approvals
- Eastwood Transport Management and Access Plan 2008 and Roundabout Monash/Buffalo Roads are delayed while scope and design issues are resolved:

2017/18 (\$'000)	Revised Budget	Proposed Changes	Projected Budget	Actual YTD	Budget YTD	% Variance
Base		<u> </u>				
Income	(9,393)		(9,393)	(4,093)	(4,580)	-10.62%
Expenditure	11,077		11,077	5,532	5,597	-1.16%
Total Base	1,684		1,684	1,439	1,018	41.40%
Non-Capital						
Income	(25)		(25)		(25)	-100.00%
Expenditure	245		245	33	165	-79.99%
Total Non-Capital	220		220	33	140	-76.41%
Capital						
Income	(22,575)	(335)	(22,910)	(8,564)	(11,499)	-25.52%
Expenditure	20,097	1,233	21,331	8,203	11,832	-30.67%
Total Capital	(2,478)	898	(1,580)	(361)	334	-208.16%
Transfers from reserves	(18,208)	(898)	(19,106)	(60)	(1,391)	-95.70%
Transfers to Reserves	19,945		19,945		(55)	-100.00%
<b>Total Reserve Movements</b>	1,737	(898)	839	(60)	(1,446)	-95.86%
Book Value of Assets						
Advances						
Loan Proceeds						
Loan Repayments						
<b>Total Loan Proceeds</b>						
Net Result for Outcome	1,163		1,163	1,051	45	2,228.06%

# **Outcome: A City of Connections**

### **Performance Indicators 2017/18**

Measure	Program	Target	Q2 Result	Status	Comments
% of Seawalls that are condition level 4 or better	Foreshore Program	0	95.17%	On Track	Seawall assets in condition 5 are included in the capital work program
# Shop Ryder passengers transported, annually	Traffic & Transport Program	> 38,000	11,017	Annual Measure	Trending to achieve annual target

	Centres and Neighbourhood program	Time	Cost	Scope	Delivery date	Status	Approved budget	YTD Actual	Comments
CF	Ped Access & Mobility Plan - Macquarie Park	Complete	Complete	Complete	Oct 17	Completed	80,361	\$79,634	Carry over from 16/17 completed 1st quarter 17/18
	Foreshore program								
CF	Seawalls/Retaining Walls Refurbishment	on track	on track	on track	Jun-18	On Track	1,810,384	\$187,406	Contractor engaged for Morrison Bay seawall. Construction commenced November 2017. Contractor will make progress claims
	Internal Corporate Services program								
CF	Integrated Field Connectivity	on track	on track	on track	Dec-17	On Track	23,688	25,567	Test system is currently being used by staff. Final rollout after testing has been completed.
	Paths and Cycleways program								
	Cycleways Construction - Expansion	on track	on track	on track	May 2018	On Track	\$2,098,522	\$403,885	Finalised Detail Design. Tender in early Q3 with construction to commence in later Q3 to be completed in Q4
	Footpath Construction Expansion	on track	action required	action required	May 2018	On Track	\$799,000	\$506,017	8 projects are completed. 4 Projects are due to commence construction in Q3. All remaining projects are well advanced into detailed design. QBR2 has been requested to meet necessary scope changes to meet DDA compliance, following site specific investigation and design. Increase cost of work due to change in unit rates in Minor Works contract
	Footpath Construction Renewal	on track	on track	on track	May 2018	On Track	\$850,000	\$311,134	Rowe Street paver replacement completed. Remainder of the program to be undertaken in Q3 & Q4
	Traffic & Transport program								
	Bus Shelters - new	on track	on track	on track	Jun 2018	On Track	\$60,000	\$48,233	RFQ submissions currently being evaluated. Two sites to be installed
	Bus Stop DDA compliance	on track	on track	action required	June 2018	On Track	\$195,500	\$29,063	Construction scheduled for Q3 and Q4
	Bus Stop Seats - new	on track	on track	on track	March 2018	On Track	\$35,800	\$5,370	
	Car Park Renewal	on track	on track	on track	May 2018	On Track	\$425,000	\$63,750	Works underway, with project due to be completed in Q4

	Roads program	Time	Cost	Scope	Delivery date	Status	Approved budget	YTD Actual	Comments
CF	Bridge Upgrade / Renewal	on track	on track	on track	Jun 2018	On Track	\$100,239	\$138,230	Project due for completion in Q3, Latent conditions – bedrock was much deeper than anticipated, hence piling cost escalated.
	Flood Mitigation/Constitution Road Upgrade	on track	on track	on track	Apr 2018	On Track	\$1,000,000	\$232,491	Angus Street Bridge only. RFQ process for design completed. Consultant engaged
	Heavy Patching	on track	on track	on track	May 2018	On Track	\$273,180	\$74,730	Contractor engaged. Works to be completed in Q3
	ITS Implementation	on track	on track	on track	May 2018	On Track	\$150,000	\$73,547	Local Area Traffic Calming Policy - 75% complete. Parking Strategy (audit kerbside allocation in key centres and define kerbside allocation policy improvement plan - Stage 1) - 50% complete.
	Road Kerb Renewal	on track	action required	action required	Jun 2018	Issues noted	\$3,525,620	\$1,373,913	3 projects completed. 4 locations in progress, with 7 remaining locations scheduled to be completed in Q3 & Q4. QBR2 has been requested to meet necessary scope adjustments due to latent conditions (Soft subgrade & Drainage Issue) encountered at Morrison Road (both sections), William Street and Terry Road (Eastwood)
	Road Resurfacing Renewal	on track	action required	on track	Jun 2018	Issues noted	\$5,630,760	\$3,936,015	Completed 23 of 44. 5 locations in progress, with remainder of works scheduled for Q3 and Q4. QBR2 has been requested to reflect the actual income received under Roads to Recovery Grant + Latent conditions (Soft Subgrade & Leaking Water main)
	Traffic & Transport program								
CF	Centre Pedestrian Accessibility & Mobility Plans for Ryde	on track	on track	on track	Apr 2018	On Track	\$48,829	\$16,468	Exhibition completed. Scheduled for Council meeting in February 2018 for adoption of both PAMP's
	Constitution/Railway Rd, Meadowbank TCS	on track	on track	on track	Apr 2018	On Track	\$750,000	\$112,500	Design approved. Tender awarded. Construction to commence in January 2018.
CF	Devlin Street Traffic Update - RMS Pinch Point Program	on track	on track	on track	February 2018	On Track	\$36,000	\$16,514	Traffic volumes updated for Devlin St and details will be reported to Council for referral to RMS, to discontinue any proposed action as part of the Pinch Point Program.
	Eastwood Traffic & Parking Study	action required	on track	on track	2018-19	Issues noted	\$160,000	\$0	Draft Technical Study Brief prepared, awaiting feedback from TfNSW and RMS. Targeting Tender release to market, in Q3.
CF	Eastwood Transport Management and Access Plan 2008	on track	action required	on track	February 2018	On Track	\$150,000	\$9,338	Awaiting Parramatta City Council approval. Upon approval, Council can then proceed with construction.
CF	PAMP Implementation Works - Central, East and West Wards	on track	on track	on track	Jun 2018	On Track	\$287,091	\$48,279	Finalisation of site scoping and designs complete. First site out for tender and expected to be completed by end January 2018.  Working with Assets to complete integration of PAMP actions into Delivery Plan works with footpaths, bus stops for delivering cost and project efficiencies.
	Road Safety Upgrades and Improvement	on track	on track	on track	May 2018	On Track	\$50,000	\$7,500	Abuklea Road and Culloden Road pedestrian refuge design approved at November Traffic Committee. Works to commence in Q3 to be completed in Q4
CF	Roundabout Monash/Buffalo Roads	action required	on track	action required	Jun 2018	Issues noted	\$333,225	\$0	The roundabout proposal cannot be constructed within the existing intersection due to site constraints. An alternative traffic management solution has been developed to be tabled at the February 2018 Traffic Committee. If approved, works to be scheduled in Q4.

Traffic Calming Devices	on track	on track	on track	Apr 2018	On Track	\$555,000	\$316,293	Works scheduled to commence in Q3 following concurrence from RMS on the proposed location of the traffic management device.
Traffic Facilities Renewal	on track	on track	on track	April 2018	On Track	\$374,000	\$138,441	Works progressing, further major renewal upgrades (roundabout in Orchard Street) planned for reconstruction in Q3.

# City of Harmony and Culture

A welcoming and diverse community, celebrating our similarities and differences, in a vibrant city of culture and

### **GOAL ONE**

Our residents are proud of their diverse community, celebrating their similarities and differences.

#### **STRATEGIES**

To provide activities and opportunities for people to share and celebrate their unique cultures.

To bring people together in their local neighbourhoods to encourage connection and belonging.

To create a distinct local identity built on our city's character and cultural heritage.

### **GOAL TWO**

People living in and visiting our city have access to an inclusive and diverse range of vibrant community and cultural places and spaces.

### **STRATEGIES**

To create and activate diverse cultural spaces and places for people to come together.

To support opportunities for creative industries to flourish in our city.

To collaborate and work with relevant parties to enhance the community's capacity to deliver and enjoy cultural activities.

### **GOAL THREE**

Our community is able to learn and grow through a wealth of art, culture and lifelong learning opportunities.

### **STRATEGIES**

To collaborate with relevant partners to develop and deliver education and lifelong learning opportunities in our city.

To provide a diversity of art, heritage, cultural and learning activities and opportunities in our city.

### **Summary**

Delivery of this outcome is progressing well. Scoping of the **Art Project** will be completed with the newly created Arts Committee.

2017/18 (\$'000)	Revised Budget	Proposed Changes	Projected Budget	Actual YTD	Budget YTD	% Variance
Base						
Income	(1,326)		(1,326)	(1,090)	(591)	84.61%
Expenditure	5,785		5,785	2,794	3,008	-7.11%
Total Base	4,459		4,459	1,704	2,417	-29.52%
Non-Capital						
Income	(33)		(33)	(26)	(33)	-21.88%
Expenditure	298		298	174	211	-17.27%
Total Non-Capital	265		265	149	178	-16.41%
Capital						
Income						
Expenditure	577		577	222	244	-8.77%
Total Capital	577		577	222	244	-8.77%
Transfers from reserves	(679)		(679)	(31)	(21)	45.50%
Transfers to Reserves	245		245		(9)	-100.00%
<b>Total Reserve Movements</b>	(433)		(433)	(31)	(30)	2.08%
Book Value of Assets						
Advances						
Loan Proceeds						
Loan Repayments						
<b>Total Loan Proceeds</b>						
Net Result for Outcome	4,868		4,868	2,044	2,809	-27.23%

# **Outcome: A City of Harmony and Culture**

### **Performance Indicators 2017/18**

Measure	Program	Target	Q2 Result	Status	Comments
% of Community Buildings that are condition level 4 or better	Community and Cultural Program	-	60%	Annual Measure	Linked to ongoing capital programs & annual maintenance programs
Number of library loans per capita	Library Program	≥ 7.2	1.57	Annual Measure	On track for annual target
Number of visits to the libraries annually	Library Program	≥ 960,000	240,999	Annual Measure	On track for annual target

	Centres and Neighbourhood program	Time	Cost	Scope	Delivery date	Status	Approved budget	YTD Actual	Comments
	Night Time Economy Implementation (Stage 1)	on track	on track	on track	Jun-18	On Track	\$400,000	\$94,923	Gladesville - Trim Place lighting successfully implemented in Q2.
	Community and Cultural program								
CF	2017 NSW Youth Council Conference	complete	complete	complete	Sep-17	Completed	\$99,091	\$85,667	Project delivered
CF	Art Project	on track	on track	action required	2018-19	On Track	\$36,100		The scope of this project will be consulted consult with the newly created Arts Committee.
CF	Ryde Remembers - ANZAC	on track	on track	on track	2018-19	On Track	\$18,078	\$2,365	Anzac Day Service on track and the final event for the committee is Remembrance Day 11 November 2018.
	Ryde Youth Theatre Group	on track	on track	on track	Jul-17	On Track	\$75,000	\$46,738	
	Land Use Planning program								
	Heritage Grants Scheme	on track	on track	on track	Jun-18	On Track	\$20,000	\$3,322	
	Macquarie Library and Creativity Hub Design	on track	on track	on track	2018-19	On Track	\$50,000	\$36,291	Developer is reviewing the design and associated documents with a view to exhibiting the VPA in Q3-4.
	Library program								
	Online Interactive Newspaper Reading Desks	on track	on track	on track	Jun-18	On Track	\$90,000	\$13,500	Detail of project and anticipated costs have been finalized. Work likely in March/April
	Library Books	on track	on track	on track	Jun-18	On Track	\$487,190	\$208,726	Ongoing purchase of books

# City of Progressive Leadership

A well led and managed city, supported by ethical organisations which deliver projects and services to the community by listening, advocating and responding to their

#### **GOAL ONE**

Our city is well led and managed.

#### **STRATEGIES**

To lead, govern and regulate in an ethical, equitable, transparent and accountable way.

To be responsive to the changing needs of our community.

To unite decision makers to deliver.

### **GOAL TWO**

The City of Ryde will deliver value for money services for our community and our customers.

#### **STRATEGIES**

To optimise value for money and deliver responsible spending across all of our services.

To provide our customers with a continuously improving best practice service.

To use knowledge and foresight to strategically plan and deliver services to meet the changing needs of our city.

### **GOAL THREE**

Our residents trust their council, feel well informed, heard, valued and involved in the future of their city

#### **STRATEGIES**

To make our community aware of things happening in their city that impact on the daily lives.

To engage and consult with the whole community to ensure they have a voice, and that feedback is captured and considered.

To deliver a brand identity for our city tha engages the community and promotes its positive attributes and direction.

## **Summary**

All projects for the Progressive Leadership Outcome including the review of Council's Community Strategic Plan are generally on track to be delivered as planned.

Key points to note from the Quarterly Review:

- This review is recommending a transfer of approximately \$1.5
  million to the Ryde Central reserve, with \$1 million being utilised
  from Council's Working Capital. Working Capital after this
  adjustment is projected to be \$4.61 million. This results in the
  Ryde Central Reserve having a balance of \$6.1 million.
- Council has successfully progressed its eServices program, now providing an expanded service for payments that now includes section 149, 603 and 735A certificates.
- Council's preparation of its Community Strategic Plan 2028 is on track with a Councillor Workshop now scheduled for 20 March 2018.

2017/18 (\$'000)	Revised Budget	Proposed Changes	Projected Budget	Actual YTD	Budget YTD	% Variance
Base						
Income	(73,192)	(800)	(73,992)	(69,897)	(68,956)	1.37%
Expenditure	28,455	35	28,490	10,288	13,138	-21.69%
Total Base	(44,738)	(765)	(45,503)	(59,609)	(55,818)	6.79%
Non-Capital						
Income				(0)		
Expenditure	1,452		1,452	308	717	-57.07%
Total Non-Capital	1,452		1,452	308	717	-57.07%
Capital						
Income				(464)		
Expenditure	5,985	(200)	5,785	2,616	3,374	-22.48%
Total Capital	5,985	(200)	5,785	2,151	3,374	-36.24%
Transfers from reserves	(11,687)	(3,862)	(15,549)	(42)	(805)	-94.82%
Transfers to Reserves	25,033	5,962	30,996			
<b>Total Reserve Movements</b>	13,347	2,100	15,447	(42)	(805)	-94.82%
Book Value of Assets	(1,000)		(1,000)	(920)	(500)	84.09%
Advances						
Loan Proceeds	(350)	100	(250)		(175)	-100.00%
Loan Repayments	639		639	306	319	-4.30%
<b>Total Loan Proceeds</b>	(711)	100	(611)	(615)	(356)	72.86%
Net Result for Outcome	(24,665)	1,235	(23,430)	(57,807)	(52,889)	9.30%

# **Outcome: A City of Progressive Leadership**

## **Performance Indicators 2017/18**

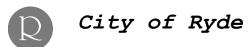
Measure	Program	Target	Result	Status	Comments
% of Calls to the Customer Call Centre Resolved at the first point of contact	Customer and Community Relations Program	≥ 85%	83%	Off Track	The majority of the Customer Service Team are new and are still progressing through training and additional assistance with technical information is required.  Influx of calls to a few departments where issues has caused the department not completing report requests within the timeframe of expectation causing a spike in messages taken.
% of Councillor requests responded to within agreed service standard	Governance and Civic Program	≥ 85%	77%	Off Track	This is an organisation wide measure and the Risk, Audit and Governance department plays the role of a post office in coordinating requests and obtaining responses from the organisation
Number of known breaches of statutory / council policy requirements	Governance and Civic Program	≤ 0	0	On Track	There have been no known breaches of Council policy or statutory requirements this quarter
% of allocated annual capital works program completed (annually)	Internal Corporate Services Program	≤ 85%	40%	Annual Measure	
% return on investment over the standard investment benchmark (i.e. Bank Bill Swap Reference Rate (Australian financial market) - BBSW)	Internal Corporate Services Program	≥ 0.85%	1.11%	On Track	
% of project milestones met on time	Organisational development program	≥ 90%	89%	On Track	Project approvals and changes.
Occupancy of commercial properties (income generating) over 12 months	Property Portfolio Program	> 75%	100%	On Track	

	Customer and Community Relations program	Time	Cost	Scope	Delivery date	Status	Approved budget	YTD Actual	Comments
	Community Forums	on track	on track	on track	December 2017	On Track	\$30,000	\$31,249	
CF	Events Strategy	on track	on track	on track	May 2018	On Track	\$41,733	\$0	The Events Strategy will be presented to ET and then a Councillor Workshop 27 March
	Community and Cultural program								
	Commercial Buildings Renewal	on track	on track	on track	April 2018	Completed	\$100,000	\$98,339	
	Governance and Civic program								
	Councillor Induction	on track	on track	on track	Feb 2018	On Track	\$20,000	\$6,769	This project is complete but we are still awaiting an invoice from the NSW Electoral Commission for the costs relating to the September 2017 election.
	Election 2017	complete	complete	complete	September 2017	Completed	\$600,000	\$23,827	
	Provision of Councillor Equipment	complete	complete	complete	Jul 2017	Completed	\$48,000	\$10,659	All necessary equipment has now been provided to Councillors. Some further costs are anticipated to be incurred against this budget as internal costs are transferred from Council's IT section. These costs are currently being investigated and will be transferred in Q3.
	Internal Corporate Services program								
	Financial Systems Review	on track	on track	on track	March	Cancelled	\$0	\$0	There are no funds allocated to this Project in 2017/18. This project should therefore be cancelled. There are separate funds available should council wish to use the LG Solutions product for the preparation of the 2017/18 Financial Statements.
	Fit for the Future Action Plan Implementation	on track	on track	on track	Jun 2018	On Track	\$150,000	\$0	Funds set aside to review Resource Strategy by June 2018 that will underpin the revised Draft Community Strategic Plan 2028, and 2018-2022 Draft Delivery Plan.
CF	Office Fitout - North Ryde Office and Top Ryde Office	on track	on track	on track	June 2018	On Track	\$167,992	\$7,429	Funds for the project to carryout minor ongoing works to the facility.
	Plant & Fleet Purchases	on track	on track	on track	Jun 2018	On Track	\$3,200,000	\$1,793,411	
	Strategic Asset Management Capability	on track	on track	on track	March 2018	On Track	\$100,000	\$0	Review of AMPs and implications on LTFP has now been scoped and a quote accepted from Technology One Solutions. Project is expected to commence January 2018 and be completed by March 2018.

	Internal Corporate Services program - Continued	Time	Cost	Scope	Delivery date	Status	Approved budget	YTD Actual	Comments
CF	Information Technology Renewals	on track	on track	on track	June 2018	On Track	\$1,113,630	\$453,372	<ul> <li>Online payments for rates and debtors replaced by Techone ePayments</li> <li>eLodgement testing for production release in Jan 2018</li> <li>System tests and upgrades as prerequisite for TRIM upgrade (Easylink, Ezescan, Infocouncil, Office 2010)</li> <li>Adobe suite external license audit completed</li> <li>CLASS Booking system replacement tender completed moving to planning phase for implementation</li> <li>Planning completed for Resident Parking Permit changes in Tech One - Targeted live processing in June 2018</li> <li>Open Office contract and deliverable negotiations complete. For implementation planning in Q3.</li> <li>Increased memory capacity for SQL server to improve performance</li> <li>Security management against known threats</li> <li>Business partnership meetings commenced to provide further value to business units</li> </ul>
	Open Space, Sport and Recreation Program								
	Facility Software Upgrade	on track	on track	on track	April 2018	On Track	\$150,000	\$11,511	Council approved the recommendation to appoint Links Modular Solutions to provide software. Contract has been issued and Council is waiting for a signed copy to be returned.

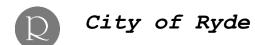
	Property Portfolio program	Time	Cost	Scope	Delivery date	Status	Approved budget	YTD Actual	Comments
CF	Civic Centre- Essential Renewal	on track	on track	on track	January 2018	On Track	\$154,353	\$30,730	
	Corporate Buildings Renewals	on track	on track	on track	June 2018	On Track	\$40,000	\$26,889	
	Development of 33-35 Blaxland Road, Ryde (Argyle Centre)	on track	on track	on track	June 2018	On Track	\$600,000	\$155,563	The initial planning stage is to be delivered by end of Financial Year 2017/18. Project budget will be revised to reflect scope change
	Development of 741-747 Victoria Road (Battery World)	on track	on track	on track	June 2018	On Track	\$100,000	\$24,965	The initial planning stage is to be delivered by end of Financial Year 2017/18.
	Operational Buildings Renewal	on track	on track	on track	June 2018	On Track	\$51,500	\$7,725	Works planned to be carried out in Q3 and Q4
	Ryde Civic Hub - International Design Competition	complete	complete	complete	Jun 2018	Completed	\$0	\$9,864	This project is complete and in accordance with Council's resolution, no further funds will be expended.
	Regulatory program								
	Mobile Field Worker App - Health and Building Compliance	on track	on track	on track	Jun 2018	On Track	\$250,000	\$0	Final contract negotiations and extensive scenario testing conducted this quarter. Purchase Order is now being finalised to submit in January 2018. Project start date

								expected 1 March 2018. Project delivery plan next quarter
Risk Management program	Time	Cost	Scope	Delivery date	Status	Approved budget	YTD Actual	Comments
Additional Safehold Modules	on track	on track	on track	March 2018	On Track	\$50,000	\$0	Additional work has been undertaken in conjunction with Council's IT section in relation to the investigation as to whether the current platform is the most suitable for future requirements. An alternative platform is currently being investigated with further action expected by the end of Q3.
Vendor Panel	complete	complete	complete	August 2017	Completed	\$10,000	\$11,500	
Strategic City program								
Review of the Community Strategic Plan	on track	on track	on track	Jun 2018	On Track	\$200,000	\$36,934	Project is progressing to timeline. Community engagement and focus groups have been completed and draft Community Strategic Plan currently being drafted.



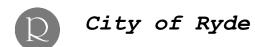
Reserves Listing Report

Natural Account	Description	17/18 Opening Balance	Budget To Reserve	Budget From Reserve	17/18 Budget Result	Review To Reserve	Review From Reserve	17/18 Review Result
93001 - Int	ernally Restricted Revenues							
8301	Stockland Creche Contribution	16,692.90			16,692.90		-16,693.00	-0.10
8302	Voluntary Planning Agreement Reserve	11,014,648.77		-1,569,630.00	9,445,018.77		-850,000.00	8,595,018.77
8303	Accommodation Reserve	13,476,842.14	141,760.00	-2,442,085.00	11,176,517.14			11,176,517.14
8304	Asset Replacement Reserve	18,941,022.38	7,045,660.00	-9,631,379.00	16,355,303.38		-160,000.00	16,195,303.38
8305	Plant Replacement Reserve	3,416,387.34	2,987,230.00	-3,578,240.00	2,825,377.34			2,825,377.34
8306	Ryde Aquatic Leisure Centre Reserve	3,308,763.55	4,267,370.00	-4,339,170.00	3,236,963.55			3,236,963.55
8308	Public Art Reserve	15,279.00			15,279.00			15,279.00
8309	Council Election Reserve	660,363.27	150,000.00	-800,000.00	10,363.27			10,363.27
8310	Risk Rebate Reserve	111,797.49		-111,797.00	0.49			0.49
8311	Investment Property Reserve	20,033,432.02	2,120,000.00	-570,900.00	21,582,532.02		100,000.00	21,682,532.02
8312	Ryde Central Reserve	898,954.21		-250,000.00	648,954.21	5,462,114.00		6,111,068.21
8313	Community Grants Reserve	176,737.00			176,737.00			176,737.00
8314	Carryover Works Reserve	168,761.28	-75,929.00	-92,833.00	-0.72			-0.72
8315	Synthetic Sports Surface Reserve	48,248.00			48,248.00	150,000.00	-85,000.00	113,248.00
8316	Transport & Pedestrian Initiatives MP Reserve	144,536.62			144,536.62			144,536.62
8317	Merger and Transition Reserve	4,156,072.53		-250,000.00	3,906,072.53		-3,746,072.00	160,000.53
8318	Porters Creek Reserve	199,348.89			199,348.89		-199,349.00	-0.11
8319	Insurance Fluctuation Reserve	809,048.19		-159,048.00	650,000.19			650,000.19
8320	WHS & Injury Management Reserve	186,711.55		-50,000.00	136,711.55			136,711.55
8321	Public Domain Plan Reserve	138,602.00			138,602.00		-138,602.00	
8322	Planning Proposal Reserve	267,597.15	120,210.00	-120,000.00	267,807.15			267,807.15
8323	Macquarie University VPA Reserve	273,053.67			273,053.67			273,053.67
	Total Internally Restricted Revenues	78,462,899.95	16,756,301.00	-23,965,082.00	71,254,118.95	5,612,114.00	-5,095,716.00	71,770,516.95
93002 - Int	ernally Restricted Liabilities							
8327	Employee Leave Entitlements Reserve	3,821,540.00			3,821,540.00			3,821,540.00
8328	Refundable Deposits Reserves	12,462,781.13			12,462,781.13			12,462,781.13
8329	Interest on Refundable Deposits Reserve	377,366.19			377,366.19			377,366.19
	Total Internally Restricted Liabilities	16,661,687.32			16,661,687.32			16,661,687.32



Reserves Listing Report

Natural Account	Description	17/18 Opening Balance	Budget To Reserve	Budget From Reserve	17/18 Budget Result	Review To Reserve	Review From Reserve	17/18 Review Result
93003 - Sec	ction 94 Contribution Reserves							
8351	Community & Cultural Facilities Reserve	11,415,427.87	5,493,540.00	-1,511,349.00	15,397,618.87	500,000.00		15,897,618.87
8352	Open Space & Recreation Facilities Reserve	46,504,256.22	13,450,630.00	-8,698,271.00	51,256,615.22		138,602.00	51,395,217.22
8353	Roads & Traffic Management Facilities Reserve	1,799,250.64	1,874,430.00	-4,015,077.00	-341,396.36		-265,000.00	-606,396.36
8354	Stormwater Management Facilities Reserve	5,301,822.73	617,750.00	-3,358,593.00	2,560,979.73			2,560,979.73
8355	Section 94 Plan Administration Reserve	92,636.71	90,050.00	-144,250.00	38,436.71			38,436.71
8901	Internal Loan - RALC Reserve							
	Total Section 94 Contribution Reserves	65,113,394.17	21,526,400.00	-17,727,540.00	68,912,254.17	500,000.00	-126,398.00	69,285,856.17
02004 044								
	ner External Restrictions							
8376	Domestic Waste Management Reserve	9,328,966.85	19,834,062.00	-19,527,525.00	9,635,503.85		200,000.00	9,835,503.85
8378	Macquarie Park Corridor Special Rate Reserve	1,306,554.12	1,373,541.00	-1,894,208.00	785,887.12		1,080,975.00	1,866,862.12
8379	Stormwater Management Service Charge Reserve	1,171,158.64	1,039,780.00	-892,805.00	1,318,133.64		-200,000.00	1,118,133.64
8381 8382	Affordable Housing Contribution	138,910.00	0.640.000.00	0.247.040.00	138,910.00		1 072 220 00	138,910.00
8382	Infrastructure Special Rate Reserve	690,433.75	8,649,092.00	-8,317,040.00	1,022,485.75		-1,073,230.00	-50,744.25
	Total Other External Restrictions	12,636,023.36	30,896,475.00	-30,631,578.00	12,900,920.36		7,745.00	12,908,665.36
02005 115	averaged Counts Bassaries							
	expended Grants Reserves							
8401	U/Exp Grant - Home Modification & Maintenance	67,708.46	30,700.00		98,408.46			98,408.46
8403	U/Exp Grant - Volunteer Referral Agency	49,767.96	55,320.00		105,087.96			105,087.96
8405	U/Exp Grant - Library Subsidy		254,400.00	-255,380.00	-980.00			-980.00
8416	U/Exp Grant - Financial Assistance Grants	1,211,988.00		-1,211,988.00				
8417 8418	U/Exp Grant - Road Services Unit Management	446,080.00 30,000.00		-446,080.00	20 000 00			30,000.00
8434	U/Exp Grant - Macquarie Park Master Plan U/Exp Grant - Sport Development Program	30,000.00			30,000.00			30,000.00
8434	U/Exp Grant - WASIP	29,640.86			29,640.86			29,640.86
8438	U/Exp Grant - WASIF U/Exp Grant - Parramatta River Catchments Flood	23,040.00			23,040.00			23,040.00
8439	U/Exp Grant - Vacation Care Program Grant	5,253.73			5,253.73			5,253.73
8443	U/Exp Grant - Curzon St/ Smith St Pedestrian (RT	765.05			765.05			765.05
8446	U/Exp Grant - Vimiera Road Traffic Facilities Rene	1,959.22			1,959.22			1,959.22
8447	U/Exp Grant - M2 Advertising Public Benefit (RMS	35,844.00			35,844.00			35,844.00
8451	U/Exp Grant - Rowe St Eastwood Traffic Calming	9,725.16			9,725.16			9,725.16



Reserves Listing Report

Natural Account	Description	17/18 Opening Balance	Budget To Reserve	Budget From Reserve	17/18 Budget Result	Review To Reserve	Review From Reserve	17/18 Review Result
8455	U/Exp Grant - Planning for Ageing Population	4,560.00			4,560.00			4,560.00
8458	U/Exp Grant - Macquarie Park - Property	6,000,000.10		-6,000,000.00	0.10			0.10
8459	U/Exp Grant - Restoring Blue Gum High in Denisto	1,725.01			1,725.01			1,725.01
8461	U/Exp Grant - Better Waste & Recycling Fund	20,121.35	264,960.00	-49,994.00	235,087.35		-100,000.00	135,087.35
8462	U/Exp Grant - Agincourt and Balaclava Rd TCS	8,039.11			8,039.11			8,039.11
8463	U/Exp Grant - Ivan Hoe Estate Collective Impact	20,000.00			20,000.00			20,000.00
8464	U/Exp Grant - CDAT	3,100.00			3,100.00			3,100.00
8465	U/Exp Grant - Blaxland Road SUP – Stage 3 (RMS	3,463.39			3,463.39			3,463.39
8466	U/Exp Loan - LIRS Phase 1	6,175.23		-6,175.23				
8467	U/Exp Loan - LIRS Phase 2	264,324.43		-264,324.00	0.43			0.43
8468	U/Exp Grant - Ryde Remembers (ANZAC)	5,273.59		-5,274.00	-0.41			-0.41
8469	U/Exp Grant - NSW Youth Council Conference	49,382.00	-9,091.00	-30,000.00	10,291.00			10,291.00
8470	U/Exp Grant - Shrimptons Creek Corridor Embellis	4,850,114.00	49,886.00	-2,900,000.00	2,000,000.00			2,000,000.00
8471	U/Exp Grant - Morrison Rd LATM	11,720.00			11,720.00			11,720.00
	Total Unexpended Grants Reserves	13,136,730.65	646,175.00	-11,169,215.23	2,613,690.42		-100,000.00	2,513,690.42
Internal Loa	ans							
8901	Internal Loan - RALC Reserve	-2,101,000.09	64,190.00		-2,036,810.09			-2,036,810.09
	Total Internal Loans	-2,101,000.09	64,190.00		-2,036,810.09			-2,036,810.09
TOTAL RES	SERVES	183,909,735.36	69,889,541.00	-83,493,415.23	170,305,861.13	6,112,114.00	-5,314,369.00	171,103,606.13

# City of Ryde - 2017/2018 Quarterly Changes Report

### Community and Cultural program

6811272 Youth	Op Inc		(382)	(3,033)	To align budget to the actuals
6811272 Youth	Op Exp		1,129	7,903	To align budget to the actuals
6930691 Macquarie-Ryde Futures-PhDSocial Inclusio	NCP Ex	30,000		(15,000)	Project commenced this year - \$15,000/annum as per Council's funding agreement with Macquarie University. Funds carried over from last year have been re-allocated according to the new schedule (ie. three years 17/18-19/20).
Total Community and Cultural program				(10,130)	

. ,			
Approved		Proposed	
Budget	Actual	Changes	
2017/2018	2017/2018	2017/2018 Comments	s

### Open Space, Sport & Recreation program

7711113 Garden Competition	Op Inc	(14,080)	(9,500)	4,000	Reductions due to over estimation
7711113 Garden Competition	Op Exp	15,990	182	(4,000)	Reductions due to over estimation
7711178 Sports & Recreation Income	Op Inc	(639,530)	(229,175)	150,000	Transfer to Synthetic Playing Surfaces due to future income expected to be made from the 2 field synthetic surface facility at Christie Park which will open in March and Council will receive hire fees for March, April, May and June
55029 Income - Traffic Facilities	Op Inc		(33,797)	(150,000)	Transfer the net operating profit from Synthetic Playing Surface progrator reserve as per Council's resolution
55029 Income - Traffic Facilities	To Res			150,000	Transfer the net operating profit from Synthetic Playing Surface progra
53114 Oper - Sportsgrounds, Parks & Gardens	Op Exp	2,114,710	1,168,788	(85,000)	Transfer to Synthetic Playing Surfaces maintenance program
54029 Maint - Synthetic Playing Surface	Op Exp		9,444	85,000	Transfer from Sportsground, Parks & Gardens program
54029 Maint - Synthetic Playing Surface	From Re	es		(85,000)	Transfer the net operating profit from Synthetic Playing Surface progra to reserve as per Council's resolution
4141776 Shrimptons Creek Corridor Embellishment	Cap Ex	2,850,114		124,500	Transfer from Centres Activation budget and from Town Centre Renewal Public Arts funding to Shrimptons Creek project
4141776 Shrimptons Creek Corridor Embellishment	From R			(110,500)	Transfer from Control Activation budget and from Town Control Denoval
7741889 Update Open Space Plans of Management at	nd Cap Ex	200,000		(40,000)	Transferred to Operations to complete Plans of Management in accordance with adjustment to Open Space Planning accountable
50011 Sportsfield Floodlighting Renewal	Cap Ex	282,693	119,436	20,000	Savings from Sportsfield Floodlighting Expansion to fund additional costs associated with electrical supply at Meadowbank
50011 Sportsfield Floodlighting Renewal	From R	(282,693)		(20,000)	Savings from Sportsfield Floodlighting Expansion to fund additional costs associated with electrical supply at Meadowbank
50016 Playground Renewal & Construction Renewa	al Cap Ex	1,249,471	646,073	220,000	Construction of Peel Park Playground brought forward( Savings sought from Synthetic Playing Surfaces project to fund construction of Peel Park playground)
50016 Playground Renewal & Construction Renewa	al From R	(1,249,471)		(220,000)	Construction of Peel Park Playground brought forward( Savings sought from Synthetic Playing Surfaces project to fund construction of Peel Park playground)
51011 Sportsfield Floodlighting Expansion	Cap Ex	150,000	25,948	(20,000)	Savings from Sportsfield Floodlighting Expansion to fund additional costs associated with electrical supply to Meadowbank
51011 Sportsfield Floodlighting Expansion	From R	(150,000)		20,000	Savings from Sportsfield Floodlighting Expansion to fund additional costs associated with electrical supply to Meadowbank

			Approved Budget 2017/2018	Actual 2017/2018	Proposed Changes 2017/2018	Comments
51029	Synthetic Playing Surfaces Expansion	Cap Ex	3,891,331	2,217,251	(220,000)	Construction of Peel Park Playground brought forward( Savings sought from Synthetic Playing Surfaces project to fund construction of Peel Park playground)
51029	Synthetic Playing Surfaces Expansion	From R	(3,566,331)		220,000	Construction of Peel Park Playground brought forward( Savings sought from Synthetic Playing Surfaces project to fund construction of Peel Park playground)
Total C	Open Space, Sport & Recreation program				39,000	

#### Centres and Neighbourhood program

4140788 Multi Function Poles in Macquarie Park	Cap Ex	1,227,437		(1,080,975)	Project Deferred until after the Macquarie Park Bus Priority Works
4140788 Multi Function Poles in Macquarie Park	From R	(1,227,437)			Project Deferred until after the Macquarie Park Bus Priority Works
4141893 West Ryde Plaza	Cap Ex	1,151,415			Increase in project scope as a result of additional community consultation.
4141893 West Ryde Plaza	From R	(180,000)		(850,000)	Increase in project scope as a result of additional community consultation.
50023 Town Centre Upgrade Implementation Renewa	lCap Ex	1,462,155	441,002	(110,500)	Transfer Public Arts funding to Shrimptons Creek project.
50023 Town Centre Upgrade Implementation Renewa	From R	(1,462,155)		110,500	Transfer Public Arts funding to Shrimptons Creek project.
Total Centres and Neighbourhood program					

Approved		Proposed	
Budget	Actual	Changes	
2017/2018	2017/2018	2017/2018 Comments	

#### Internal Corporate Services program

1211142 Investment Income	Op Inc	(1,526,400)		(500,000)	The pool of available funds for investment has increased
1211142 Investment Income	Op Inc	(2,298,310)	(1,904,954)	(100,000)	The pool of available funds for investment has increased
1211142 Investment Income	To Res	1,526,400		500,000	The pool of available funds for investment has increased
1311210 Residential Rates	Op Inc	(30,006,892)	(30,221,259)	(200,000)	Additional Rate Revenue derived from growth
1311001 Rates & Revenue Administration	Op Exp	115,240	104,629	50,000	Increased transactional business has necessitated the need to increase the budget estimate and is in line with prior year
1311001 Rates & Revenue Administration	Op Exp	75,940	28,029	(15,000)	Budget adjustment to align with previous years' results
8810001 Project Development Management	Op Exp	1,828,850		700,000	Increased expenditure budget to reflect increased actual income
8810001 Project Development Management	Op Exp	(5,144,902)	(6,243,503)	(700,000)	Increased expenditure budget to reflect increased actual income
12111109 Finance Controlled Items	From R			(16,693)	Transfer to Ryde Central Reserve, as funding has not been committed
12111109 Finance Controlled Items	From R			(3,746,072)	Transfer to Ryde Central Reserve, as funding has not been committed
1211109 Finance Controlled Items	From R			(199,349)	Transfer to Ryde Central Reserve, as funding has not been committed
1211109 Finance Controlled Items	To Res			5,462,114	Funding transferred from various uncommitted internal reserves
Total Internal Corporate Services program				1,235,000	

### Land Use Planning program

4111001 Strategic Planning Administration	Op Exp	896,700	407,337	(50,000)	Reallocation of Salary Savings to Consultant expenditure due to vacant positions
4111001 Strategic Planning Administration	Op Exp	50,000	60,184		Reallocation of Salary Savings to Consultant expenditure due to vacant positions
4111125 Heritage - Policy	Op Exp	30,900			Transfer from Salaries and Wages to Consultant Fees to fund Council's Heritage Advisor
4111125 Heritage - Policy	Op Exp		26,210	61,800	Transfer from Salaries and Wages to Consultant Fees to fund Council's Heritage Advisor
4111190 Practices & Advice	Op Exp	30,900			Transfer from Salaries and Wages to Consultant Fees to fund Council's Heritage Advisor
4130690 Macquarie-Ryde Futures-PhD-Urban Planning	NCP Ex	30,000		(15,000)	Project commenced this year - \$15,000/annum as per Council's funding agreement with Macquarie University. Funds carried over from last year have been re-allocated according to the new schedule (ie. three years 17/18-19/20).
Total Land Use Planning program				(15,000)	

Approved Proposed Budget Actual Changes 2017/2018 2017/2018 2017/2018 Comments				
	App	pproved		Proposed
2017/2018 2017/2018 2017/2018 Comments		Budget	Actual	Changes
	2017	17/2018	2017/2018	2017/2018 Comments

### Regulatory program

3511001 Building & Land Use Enforcement Administra	Op Inc	(858,710)	(1,062,546)		Increased enforcement levy -income charged to large development sites
2811081 Development Assessments	Op Exp	1,735,390	848,697	(45,000)	Transfer salaries and wages savings to consultants fees due to vacant position
2811081 Development Assessments	Op Exp	698,170	303,403	45.000	Transfer salaries and wages savings to consultants fees due to vacant position
Total Regulatory program				(200,000)	

### Economic Development program

1030671 Centres Activation Program (Town and Neigh	NCP Ex	155,800	(14,000)	Transfer of funding for Neighbourhood Activation works to be delivered as part of Shrimptons Creek Project
Total Economic Development program			(14,000)	

Approved		Proposed
Budget	t Actual	Changes
2017/2018	2017/2018	2017/2018 Comments

### Catchment program

53119 Oper - Road Drainage (P & C & SS)	Op Exp	559,160	506,334	152,220	infrastructure and Public Domain
54119 Maint - Road Drainage (P & C &SS)	Op Exp	746,140	197,324	(152,220)	Streamline the budget and expenditure allocation between Civil infrastructure and Public Domain
5142867 146 Bowden St Trunk Drainage	Cap In		(1,000,000)	(1,000,000)	Developer contribution related to 146 Bowden St (court settlement).
5142867 146 Bowden St Trunk Drainage	Cap Ex			1,000,000	New project related to the development property at 146 Bowden St, works funded by developer contribution
50008 Stormwater Asset Replacement Renewal	Cap Ex	1,940,000	1,373,810	800,000	Latent Conditions encountered on Delange Road (rock excavation); Brabyn Street (utility services). Farm Street scope changed to integrate with developer works.
50008 Stormwater Asset Replacement Renewal	From R	(1,940,000)		(800,000)	Latent Conditions encountered on Delange Road (rock excavation); Brabyn Street (utility services). Farm Street scope changed to integrate with developer works.
Total Catchment program					

Approved Proposed Budget Actual Changes 2017/2018 2017/2018 2017/2018 Comments			
	Appro	oved	Proposed
2017/2018 2017/2018 2017/2018 Comments	Bud	dget Actual	Changes
	2017/2	2018 2017/2018	2017/2018 Comments

### Traffic & Transport program

4954005 Maint - Traffic Facilities	Op Exp		75,000	Increased works due to high requests and maintenance of traffic infrastructure
4930673 Road Safety Plan	NCP In	(134,306)	134,306	Road Safety Plan is funded through Morrison Rd LATM Project
4930673 Road Safety Plan	NCP Ex	134,306	(134,306)	Road Safety Plan is funded through Morrison Rd LATM Project
Total Traffic & Transport program			75,000	

Approved Proposed Budget Actual Changes
Budget Actual Changes
2017/2018 2017/2018 2017/2018 Comments

### Waste and Recycling program

5830713 Managing Waste Reduction in Multi Unit Dwg	NCP Ex		100,000	New project funded by EPA grant
5830713 Managing Waste Reduction in Multi Unit Dw	From R		(100,000)	New project funded by EPA grant
5840033 Porters Creek Precinct	Cap Ex	600,000	(200,000)	Reduction due to change in the scope of work
5840033 Porters Creek Precinct	From R	(600,000)	200,000	Reduction due to change in the scope of work
Total Waste and Recycling program				

Approved Proposed Budget Actual Changes
Budget Actual Changes
2017/2018 2017/2018 2017/2018 Comments

### Property Portfolio program

5641785 33-35 Blaxland Road	Cap Ex	300,000	(100,000)	Reduction due to change in the scope of work
5641785 33-35 Blaxland Road	Cap Ex	(300,000)	100,000	Reduction due to change in the scope of work
5641785 33-35 Blaxland Road	Cap Ex	600,000	(200,000)	Reduction due to change in the scope of work
5641785 33-35 Blaxland Road	From R	(300,000)	100,000	Reduction due to change in the scope of work
Total Property Portfolio program			(100,000)	

Budget Actual Changes 2017/2018 2017/2018 2017/2018 Comments	Approved		Proposed		
2017/2018 2017/2018 2017/2018 Comments			Changes		
	2017/2018	2017/2018	2017/2018 Comments		

### Roads program

50002	Road Resurfacing Renewal	Cap In	(413,710)	(708,679)	(334.979)	Amount adjusted to reflect the actual income received under Roads to Recovery Grant
50002	Road Resurfacing Renewal	Cap Ex	5,630,760	3,997,969	454,979	Amount adjusted to reflect the actual income received under Roads to Recovery Grant + Latent conditions (Soft Subgrade & Leaking Water main encountered at Darval Road, Thompson Street, Lovell Road, Aeolus Avenue Abuklea Road and Pittwater Road.
50002	Road Resurfacing Renewal	From R	(5,217,050)		(120,000)	Amount adjusted to reflect the actual income received under Roads to Recovery Grant + Latent conditions (Soft Subgrade & Leaking Water main encountered at Darval Road, Thompson Street, Lovell Road, Aeolus Avenue Abuklea Road and Pittwater Road.
50004	Road Kerb Renewal	Cap Ex	3,525,620	1,434,366	473,230	Latent conditions (Soft subgrade & Drainage Issue) encountered at Morrison Road (both sections), William Street and Terry Road (Eastwood)
50004	Road Kerb Renewal	From R	(3,525,620)		(473,230)	Latent conditions (Soft subgrade & Drainage Issue) encountered at Morrison Road (both sections), William Street and Terry Road (Eastwood)
50006	Bridge Upgrade / Renewal	Cap Ex	100,239	138,230	40,000	Latent conditions - bedrock was much deeper than anticipated, hence piling cost escalated
50006	Bridge Upgrade / Renewal	From R	(100,239)		(40.000)	Latent conditions - bedrock was much deeper than anticipated, hence piling cost escalated
Total R	coads program					

Approved	ā	Proposed
Budget	t Actual	Changes
2017/2018	8 2017/2018	2017/2018 Comments

### Foreshore program

8442387 Bennelong Park Groyne and Foreshore Impro	Cap In	(400,000)	(60,000)	330,000	Reduce the budget due to delay in negotiating delivery agreement and construction with RMS & Department of Transport
8442387 Bennelong Park Groyne and Foreshore Impro	Cap Ex	400,000		(330,000)	Reduce the budget due to delay in negotiating delivery agreement and construction with RMS & Department of Transport
Total Foreshore program					

Approved		Proposed
Budget	Actual	Changes
2017/2018	2017/2018	2017/2018 Comments

### Paths and Cycleways program

53003	Oper - Footpaths & Nature Strips	Op Exp	814,040	383,295	(115,000)	Increased works due to high requests and maintenance
54001	Maint - Cycleways	Op Exp	73,580	91,734	40,000	Increased works due to high requests and maintenance of traffic infrastructure
51003	Footpath Construction Expansion	Cap Ex	799,000	570,052	265,000	Scope changes to meet DDA compliance, following site specific investigation and design. Increase cost of work due to change in unit rates in Minor Works contract.
51003	Footpath Construction Expansion	From R	(799,000)		(265,000)	Scope changes to meet DDA compliance, following site specific investigation and design. Increase cost of work due to change in unit rates in Minor Works contract.
Total P	aths and Cycleways program				(75,000)	

	Approved Budget 2017/2018	Actual 2017/2018	Proposed Changes 2017/2018 Comments	
GRAND TOTAL			934,870	



#### Consolidated Income & Expenditure Estimates 2017/2018 Includes all Special Rates & Levies Original C/Over **PROPOSED VARIANCE** Original Dec Mar ACTUAL **APPROVED** Sep Jun Jun Budget TO ACTUAL **Budget** Budget Changes Changes Changes Carryovers Changes **Budget** YTD **Budget** 2017/2018 2017/2018 2017/2018 2017/2018 2017/2018 2017/2018 2017/2018 2017/2018 2017/2018 2017/2018 2017/2018 2017/2018 PROJECTED OPERATING RESULT \$'000 \$'000 \$'000 \$'000 \$'000 \$'000 \$'000 \$'000 \$'000 \$'000 \$'000 \$'000 OPERATING REVENUE Rates & Annual Charges 82,315 82,315 658 200 83,173 83,445 82,973 (272)User Charges & Fees 16,571 16,571 400 200 17,171 10,556 16,971 6,615 2,081 4,165 300 600 2,984 4,465 Interest 4,165 5,065 Other Operating Revenue 9,262 9,262 9,271 5,481 9,268 3,789 2,485 Operating Grants & Contributions 7,269 172 7,441 (1,609)(138) 5,694 3,209 5,832 172 TOTAL OPERATING REVENUE 119,582 119,754 (245)865 14,699 120,374 105,675 119,509 **OPERATING EXPENSES Employee Costs** 47,641 47,641 (24)(157)47,460 23,420 47,617 24,040 585 31,206 913 32,201 16,211 32,119 15,991 Materials & Contracts 30,621 82 **Borrowing Costs** 146 146 20,149 20,239 9,538 20,204 10,701 Other Operating Expenses 20,149 56 35 TOTAL OPERATING EXPENSES 98,557 585 945 (39) 100,047 50,829 99,142 49,218 100,086 **Operating Result Before Capital Amounts** 21,025 (413)20,612 (1,189)904 20,327 56,457 19,423 (36, 130)433 8,234 20,847 2,544 1,005 24,396 23,391 Capital Grants & Contributions 20,414 16,162 In-kind Contributions Net Gain / (Loss) on Disposal of Assets (612)612 433 2,544 1,005 7,622 **Total Capital Income** 20,414 20,847 24,396 16,774 23,391 20 41,459 1,355 Operating Result Before Depreciation 41,439 1,909 44,723 73,231 42,814 (28,508)Depreciation & Impairment 16,295 16,295 16,295 950 16,295 15,344 Operating Result 25,144 20 25,165 1,355 1,909 28,429 72,281 26,520 (43,852)

4,606

55,141

5,641

(50,535)



Closing Working Capital

#### Consolidated Income & Expenditure Estimates 2017/2018 Includes all Special Rates & Levies **TOTAL** Original Budget Original C/Over Sep Dec Mar **PROPOSED ACTUAL APPROVED VARIANCE** Jun Jun PROJECTED FUNDING Changes TO ACTUAL Budget Changes Changes Carryovers Changes **Budget** YTD Budget **OPERATING RESULT** 25,144 20 25,165 1,355 1,909 28,429 72,281 26,520 (43,852)Funding ADD (Non-Cash) - Depreciation 16,295 16,295 16,295 950 16,295 15,344 ADD (Non-Cash) - ELE Accruals ADD (Non-Cash) - Interest on Security Deposits - Accruals ADD Book Value of Assets Disposed 1,000 1,000 1,000 499 1,000 501 20 Cash Available to Fund Capital Expenditure 42,439 42,459 1,355 1,909 45,723 73,730 43,814 (28,007)CAPITAL EXPENDITURE 7,707 760 2,209 10,785 City Planning and Development 5,238 12,945 (711)12,994 13,705 3,770 35,745 4,035 2,758 42,537 19,874 39,779 22,663 City Works and Infrastructure 31,975 **Customer and Community Services** 1,439 221 1,660 1,660 628 1,660 1,032 781 391 1,172 1,172 554 1,172 618 Corporate and Organisational Support Services TOTAL CAPITAL EXPENDITURE 39,433 12,089 51,522 4,795 2,046 58,362 23,265 56,316 35,097 (137)Cash Flow to Fund 3,006 (12,068)(9,062)(3,440)(12,639)50,465 (12,502)(63,104)Financed by: **Opening Working Capital** 249 5,103 5,103 5,103 4,854 5,103 **Borrowings New Borrowings** 350 350 (100)250 350 250 (318)Less: Loan Repayments (914)(914)(914)(596)(914) Net Loan Funds (Payments/Receipts) (564)(564)(100)(664)(596)(564) (68)(1,434)12,068 10,634 2,970 (798)12,806 169 13,604 12,637 Reserves

(470)

(1,035)

5,862

249

6,111