City of Ryde

Social Wellbeing Research

Prepared by: Micromex Research

Date: March 2019







Table of Contents

Background	3
Sample Profile	5
Key Findings	
Results	11
Community Wellbeing and Connectedness	12
Cultural and Racial Tolerance	23
Participation in Activities	26
<u>Appendix</u>	31
Questionnaire	49



Background







Methodology & Sample

Why?

- Identify the community's perceived quality of life
- Identify the community's level of agreement with statements regarding living in the City of Ryde
- Understand the community's ability to access local services
- Identify the community's level of participation in local activities and connectedness

How?

- Telephone survey (landline and mobile) to N=403 residents
- 81 acquired through number harvesting
- Greatest margin of error +/- 4.9%

When?

• Implementation 6th – 12th March 2019



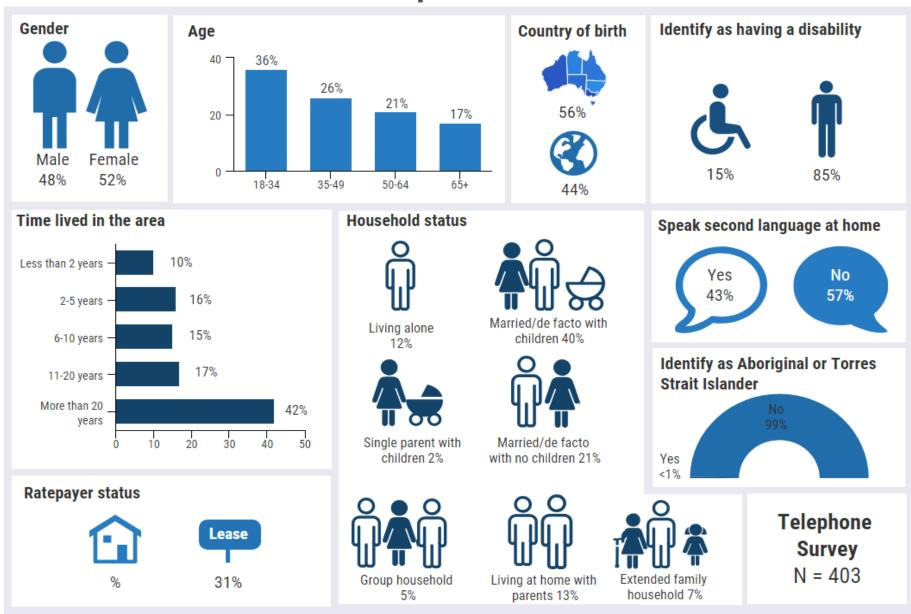
Sample Profile







Sample Profile



The sample was weighted by age and gender to reflect the 2016 ABS community profile of the City of Ryde

Key Findings







Living in the City of Ryde LGA



93% rated their quality of life as good to excellent



stated they feel satisfied with their work/life balance often or almost always



70% of respondents undertake 30 mins of physical activity 3 or more times a week



Residents feel safe in the local area

All 4 safety measures were in the top 5 agreement statements



The City of Ryde is a good place to live

87% agree/strongly agree that the LGA is a good place to live



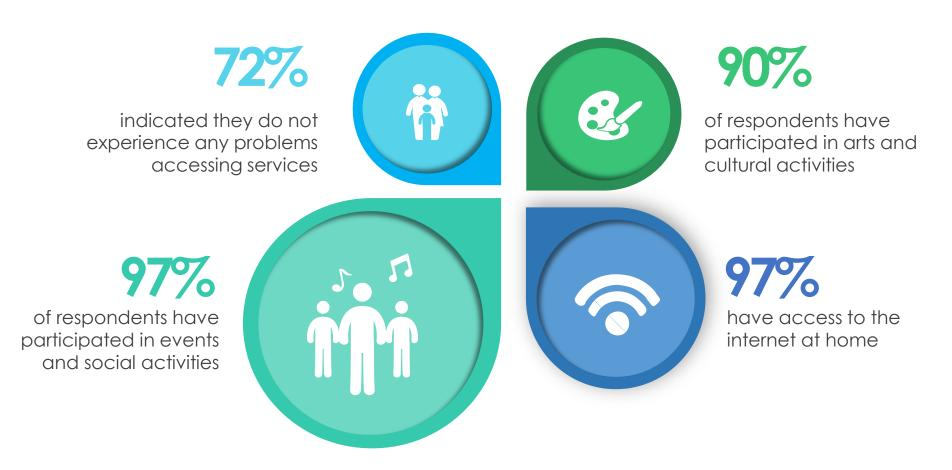
Affordable housing

Housing affordability was the lowest scoring agreement statement, with 53% stating they disagree/strongly disagree



81% have not seen or experienced discrimination in the last 12 months

Community Connectedness/Participation



Social Opportunities

While people feel very safe living in the City of Ryde LGA, there remains opportunity to build a stronger sense of community and increase connectivity and social participation.

While residents perceived quality of life is strong and safety measure exceed our Metro Benchmark norms, some community measures are slightly weaker than our Metro norms. Perhaps driven by background, time lived in the area and age. These include:

- I can call on a neighbor or local relative if I need assistance
- I feel part of my local community
- Living in the City of Ryde gives you a sense of living in a community
- I have enough opportunities to participate in arts and cultural activities

Results







Community Wellbeing and Connectedness



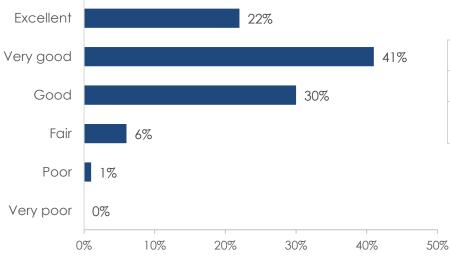


Quality of Life

Q2. Overall, how would you rate the quality of life you have living in the City of Ryde?

	O a wall	Ge	nder		Ą	ge	
	Overall	Male	Female	18-34	35-49	50-64	65+
Mean rating	4.77	4.78	4.77	4.81	4.75	4.67	4.85

	Ratepay	er Status		other language English at home
	Ratepayer Non- ratepayer		Yes	No
Mean rating	4.82	4.66	4.71	4.83



	T3 Box	Mean rating
City of Ryde	93%	4.77▼
Micromex Metro Benchmark	92%	4.91

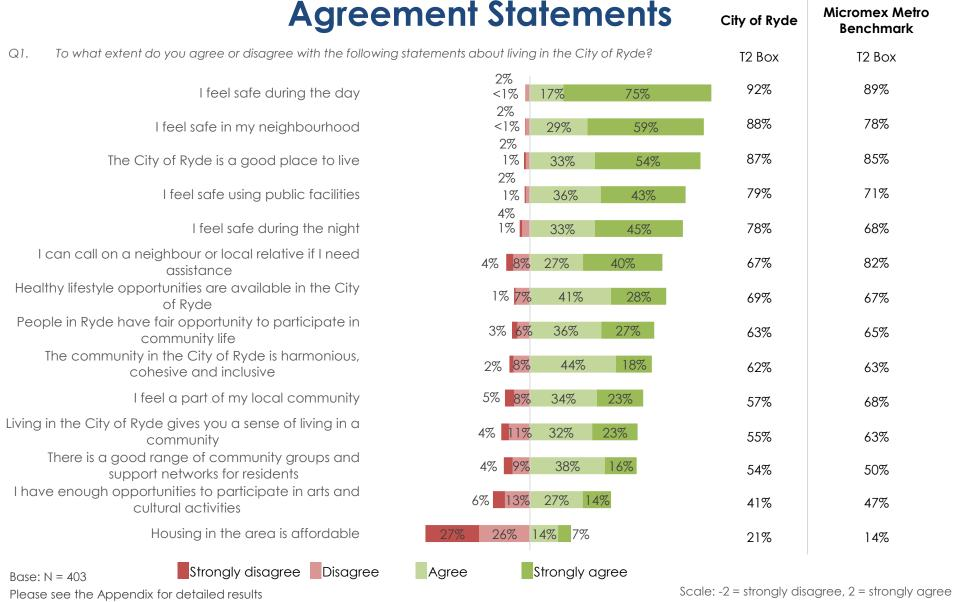
Scale: 1 = very poor, 6 = excellent

• \blacksquare = A significantly higher/lower rating compared to the Benchmark

Base: N = 403

▲ ▼ = A significantly higher/lower rating compared to the Benchmark





City of Ryde residents feel safe in their local area, with the 4 safety measures rated in the top 5 agreement statements.

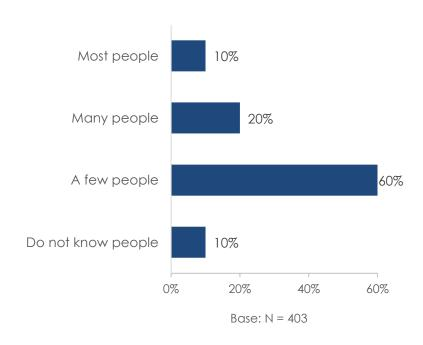
All agreement statements received moderate to high agreement levels, with the exception of housing affordability, where just over half (53%) disagree/strongly disagree that housing in the area is affordable.

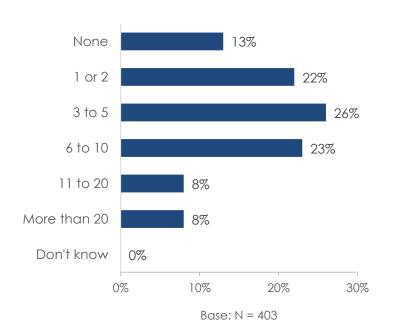
Connecting with People in the Neighbourhood

In your street or local neighbourhood would you say that you know:

Q4.

How many close relatives or friends do you have that live in the City of Ryde? These are people you feel at ease with, or can call on for help.





Please see the Appendix for results for Q3 by language spoken

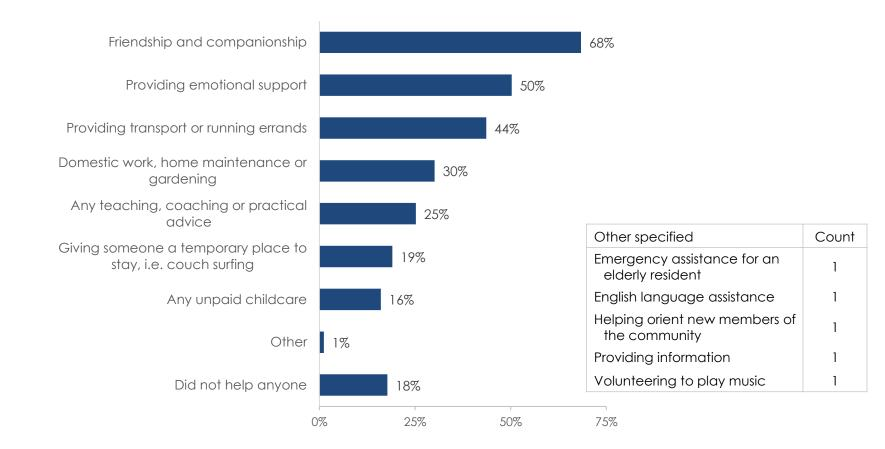


Q3.

60% of respondents stated they know a few people in their street or neighbourhood. English-only speaking respondents were significantly more likely to state that they know 'many people'.
65% of respondents indicated they have at least 3 close relatives or friends that reside in the City of Ryde.

Helping People in the Neighbourhood

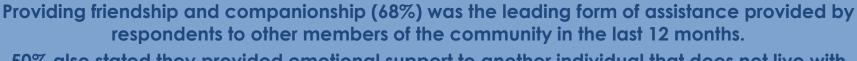
In the last 12 months, have you helped an individual (not an organisation or group) who doesn't live with you, in the City of Ryde with any of the following activities?



Base: N = 403

Q5.

Please see the Appendix for results by demographics

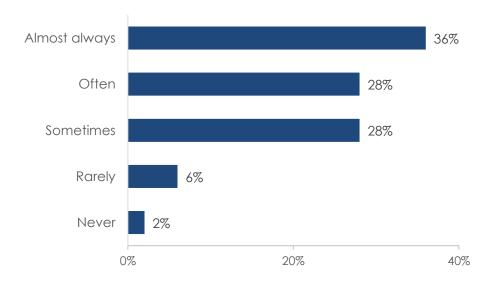


Work/Life Balance

Q16. I feel satisfied with my work/life balance:

	Overall	Ge	nder		Ą	ge	
	Overall	Male	Female	18-34	35-49	50-64	65+
Mean rating	3.91	3.86	3.95	3.71▼	3.78	4.05	4.35▲

	Ratepay	er Status		other language English at home
	Ratepayer Non- ratepayer		Yes	No
Mean rating	4.02▲	3.66	3.87	3.94



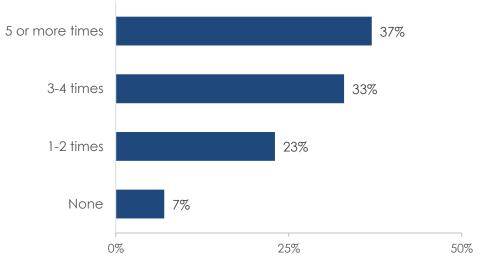
Base: N = 403

Satisfaction with work/life balance in the City of Ryde was high, with 64% stating they feel satisfied with their work/life balance often/almost always.

Satisfaction with this balance increases with age, with 18-34 years significantly less satisfied and those aged 65+ significantly more satisfied.

Healthy Active Living

Q10. How many times a week do you usually do 30 minutes or more of physical activity or walking that increases your heart rate or makes you breathe harder than normal?



Base: N = 403

	Ge	nder	Age				
	Male	Female	18-34	35-49	50-64	65+	
5 or more times	42%	32%	42%	32%	37%	33%	
3-4 times	33%	33%	37%	35%	30%	27%	
1-2 times	20%	25%	17%	27%	24%	28%	
None	5%	9%	5%	6%	9%	12%▲	

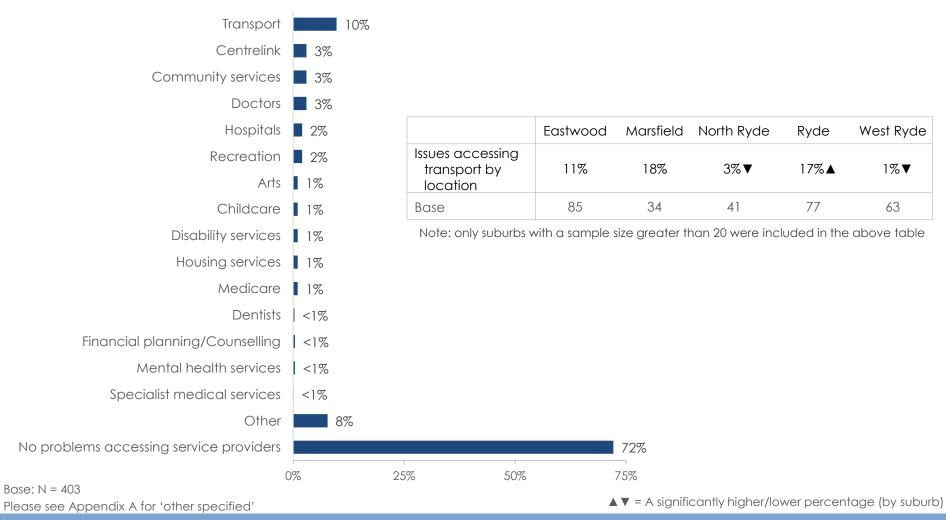
▲ ▼ = A significantly higher/lower percentage (by group)



Unsurprisingly, those aged 65+ were significantly more likely to state they do not participate in physical activity or walking that increases their heart rate.

Accessing Services

Q6. What services in your local area, if any, do you have problems accessing?

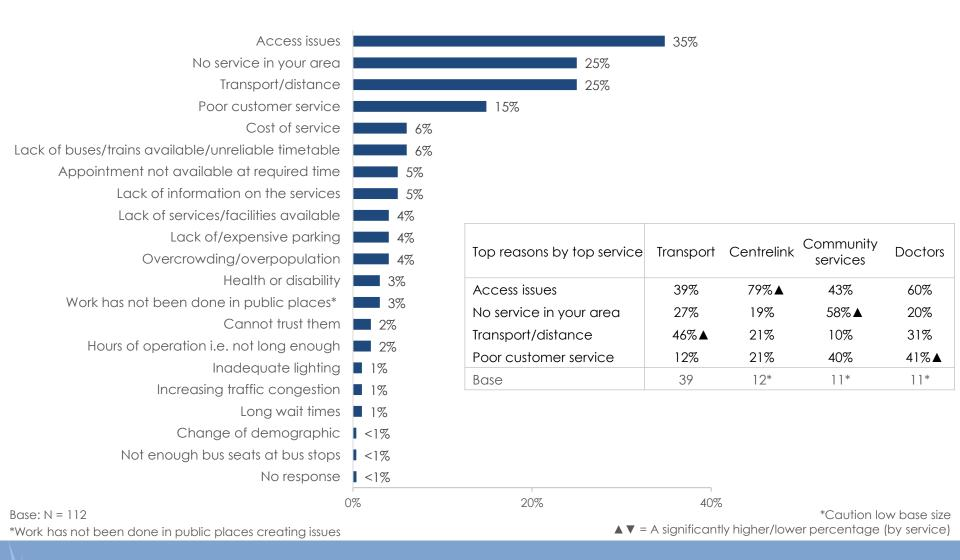


72% of respondents indicated they do not have any problems accessing services in their local area.

10% indicated issues accessing transport, with those located in Ryde significantly more likely to state so and those located in North and West Ryde significantly less likely.

Accessing Services

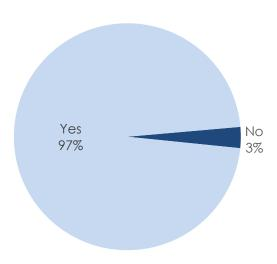
Q7. If you have experienced difficulty in accessing services, what are the main reasons for this?



The leading reasons as to why respondents indicated they experienced difficulty accessing services in their local area were access issues (35%), no services in the area (25%) and transport/distance (25%).

Internet Access

Q17. Do you have access to the internet at home?



Base: N = 403

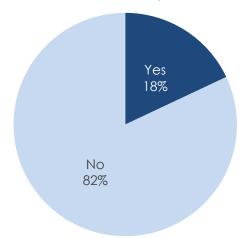
Q18c. Why do you not have the internet?

Response	Count
I don't need it	13
Don't know how to use a computer/tablet/smartphone	5
Not interested/don't like it	4

Please see the Appendix for responses fewer than 4

Q18a. (If no to Q17), Do you feel disadvantaged by not having access to the internet?

Due to the implications of weighting, Q18a, Q18b and Q18c results have been reported unweighted



Base: N = 28

Q18b. (If yes to Q18a), Why do you feel disadvantaged by not having

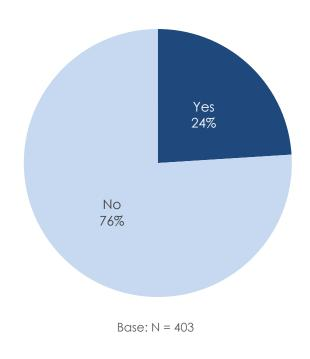
Response	Count
Access to MyGov services, My Aged Care, Medicare, Centrelink, NDIS, etc.	2
Access up to date information	1
Easier e.g. to pay bills, make complaints	1
Explore the internet	1
Find out what is happening in my community	1
Wider range of TV entertainment	1

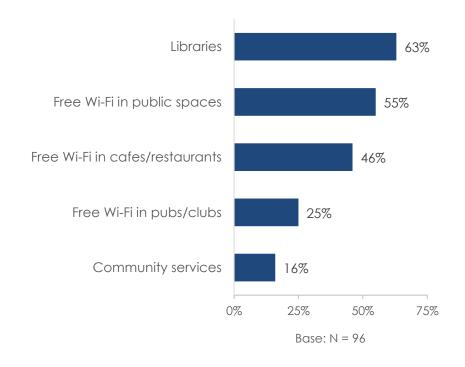
The vast majority (97%) of respondents have access to the internet at home.

Of the 28 respondents that do not have access to the internet at home, 5 feel disadvantaged by this.

Q18d. Do you use any public services to access the internet?

Q18dd. (If yes to Q18d.), What public services do you use to access the internet?







Cultural and Racial Tolerance



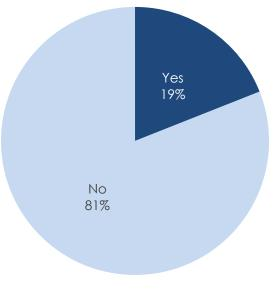




Seeing or Experiencing Discriminatory Attitudes

In the last 12 months, have you seen or experienced any discriminatory attitudes towards yourself or other people because of race, religion, gender or age?

	Gender		Age				other language English at home	
	Male	Female	18-34	35-49	50-64	65+	Yes	No
Yes	12%	26%▲	17%	20%	20%	23%	18%	20%

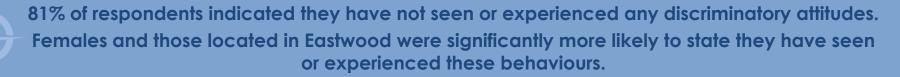


Q8.

Suburb	Yes
Eastwood	33%▲
Marsfield	14%
North Ryde	8%
Ryde	15%
West Ryde	19%

Base: N = 403

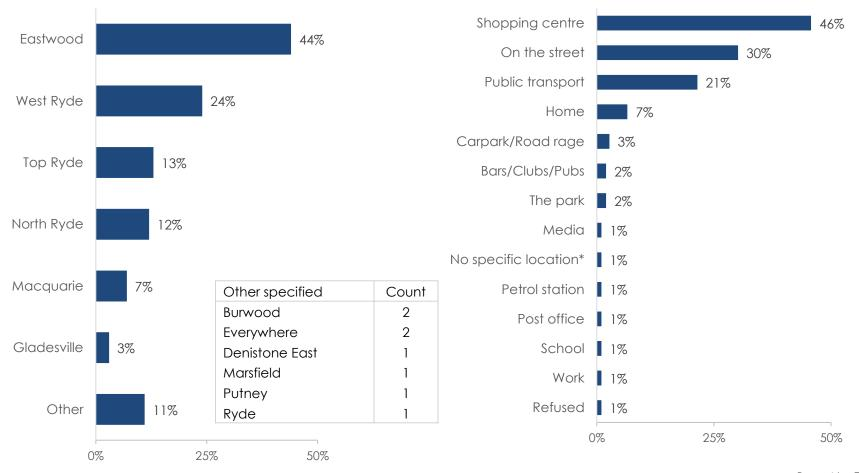
▲ ▼ = A significantly higher/lower percentage (by group)



Seeing or Experiencing Discriminatory Attitudes

Q9a. If yes (Q9), where (geographically) did you experience this behaviour?

Q9b. What setting was this in?



Base: N = 78

*No specific location – shop signage in languages other than English

Base: N = 78

Of those that have seen or experienced discriminatory behaviours, 44% indicated they have experienced this in Eastwood.

Almost half (46%) have experienced this in shopping centres and 30% experienced these attitudes or behaviours on the street.

Participation in Activities

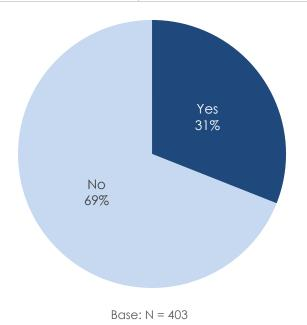


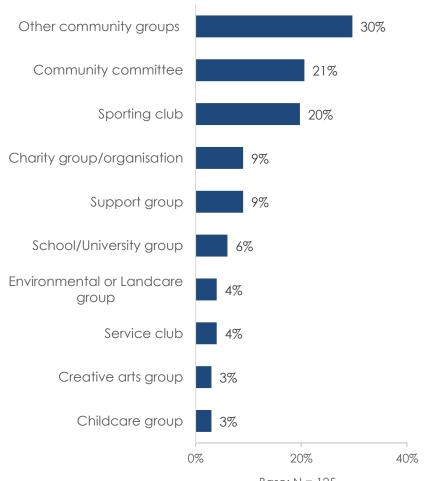


Volunteering with Community Groups

Q11a. In the past 12 months have you volunteered as a member of a community organisation or group?

	Gender		Age				
	Male	Female	18-34	35-49	50-64	65+	
Yes	24%	37%▲	20%▼	36%	38%	38%	





Base: N = 125

▲ ▼ = A significantly higher/lower percentage (by group)

Please see the Appendix for the complete list of results

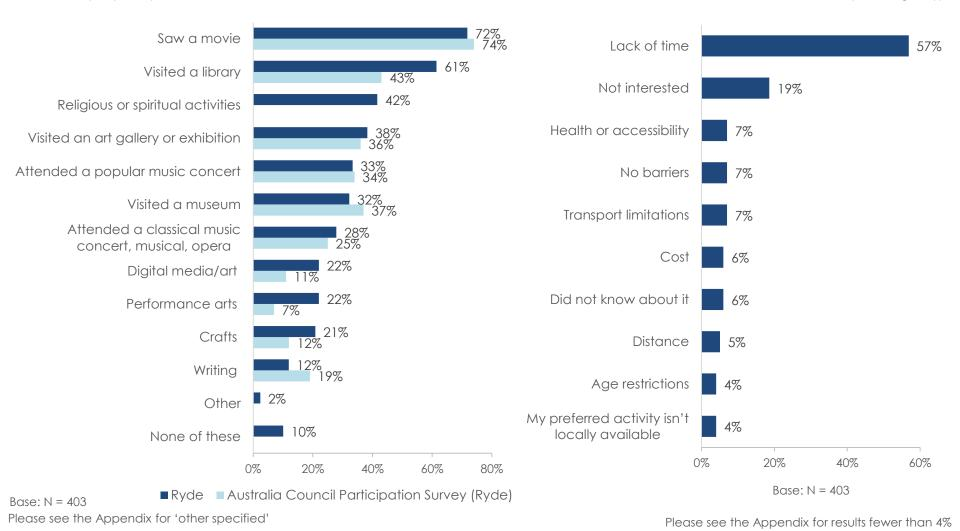
31% of respondents indicated they volunteered as a member of a community organisation or group in the past 12 months.

Of those that have volunteered in the past 12 months, 30% volunteered as a part of other community groups such as walking, scouts, church groups, etc.

Participation in Arts and Cultural Activities

Q12a. In the past 12 months, which of the following arts and cultural activities have you participated in?

What are the barriers to you undertaking these types of activities (more regularly)?



In the past 12 months, 90% of respondents indicated they had participated in some form of art and cultural activity, with 72% stating they saw a movie.

Lack of time was the leading reason as to why respondents could not undertake/undertake these activities more regularly. Participation levels remain reasonably consistent with the Australian Council Participation Survey (June 2013 – July 2014).

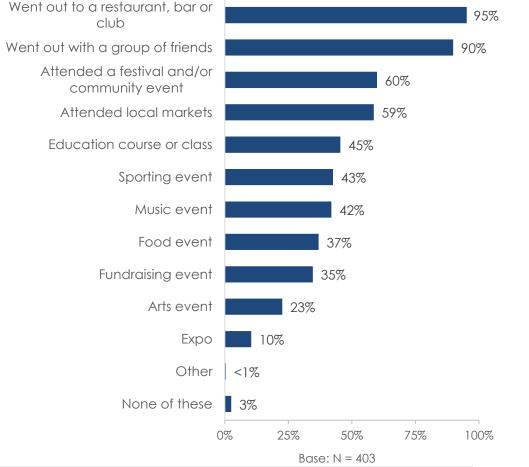
Participation in Events and Social Activities

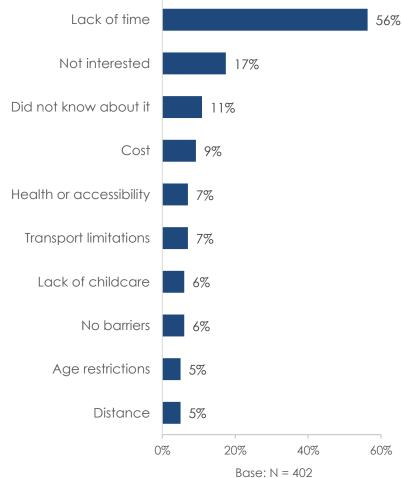


Other specified

Club/community group meetings or events

Q14c. What are the barriers to you undertaking these types of activities (more regularly)?





Please see the Appendix for results fewer than 5%

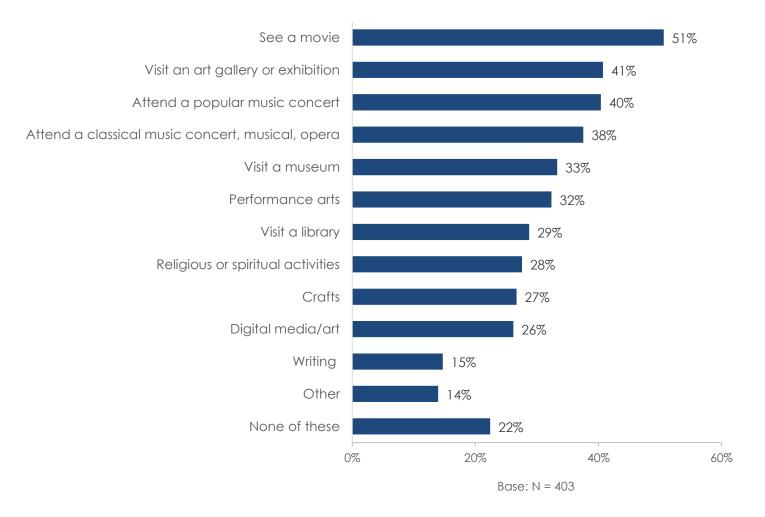
The vast majority of respondents (97%) indicated they have participated in events and social activities in the past 12 months, with 95% stating they went out to a restaurant, bar or club and 90% stating they went out with a group of friends.

Count

Just over half (56%) identified a lack of time as a barrier to participating in these activities or undertaking them more often.

Desired Activities Not Currently Available

Q15. What activities would you like to be able to do in the City of Ryde in your spare time that are not currently available?



Please see the Appendix for 'other specified'



Appendix







Methodology & Sample

Data collection

Micromex Research, together with City of Ryde Council, developed the questionnaire.

Data collection period

Telephone interviewing (CATI) was conducted during period 6th – 12th March 2019.

Sample

N=403 interviews were conducted. A sample size of 403 provides a maximum sampling error of plus or minus 4.9% at 95% confidence. This means that if the survey was replicated with a new universe of N=403 residents, that 19 times out of 20 we would expect to see the same results, i.e. +/- 4.9%.

For the survey under discussion the greatest margin of error is 4.9%. This means for example, that an answer 'yes' (50%) to a question could vary from 45% to 55%. As the raw data has been weighted to reflect the real community profile of the City of Ryde Council, the outcomes reported here reflect an 'effective sample size'; that is, the weighted data provides outcomes with the same level of confidence as unweighted data of a different sample size. In some cases this effective sample size may be smaller than the true number of surveys conducted. Due to the implications of weighting and small sample size for Q18a, Q18b and Q18c, weighting was not applied.

Interviewing

322 of the 403 of respondents were selected by means of a computer based random selection process using the electronic White Pages and SamplePages.

In addition 81 respondents were recruited face-to-face, this was conducted at a number of areas around the City of Ryde LGA, i.e. Eastwood Train Station, West Ryde Train Station and Top Ryde City Shopping Centre.

Data analysis

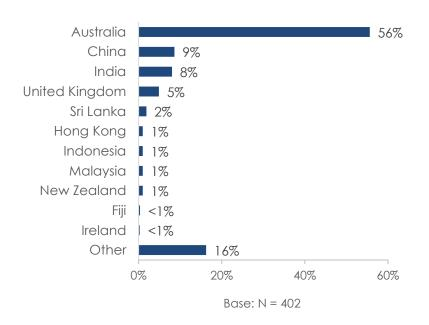
The data within this report was analysed using Q Professional.

Percentages

All percentages are calculated to the nearest whole number and therefore the total may not exactly equal 100%.

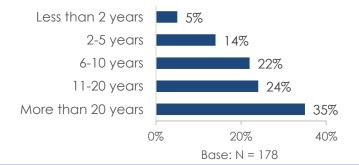
Demographics

D2a. Which country were you born in?



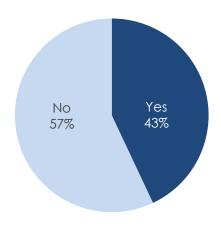
Other specified	N = 402	Other specified	N = 402
Bahamas	1%	Croatia	<1%
Dominican Republic	1%	Denmark	<1%
Iran	1%	Egypt	<1%
Italy	1%	Greece	<1%
Korea	1%	Hungary	<1%
Mauritius	1%	Iraq	<1%
Nepal	1%	Israel	<1%
Philippines	1%	Japan	<1%
Singapore	1%	Latvia	<1%
South Africa	1%	Lebanon	<1%
Uganda	1%	Malaysia	<1%
United Arab Emirates	1%	Netherlands	<1%
United States of America	1%	Poland	<1%
Vietnam	1%	Scotland	<1%
Armenia	<1%	South America	<1%
Austria	<1%	Switzerland	<1%
Brazil	<1%		

D2b. How long have you live in Australia?



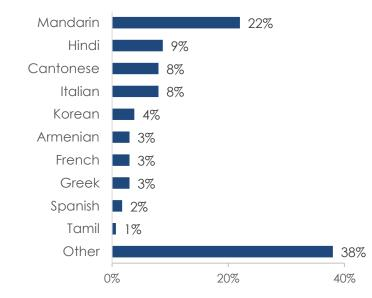
Demographics





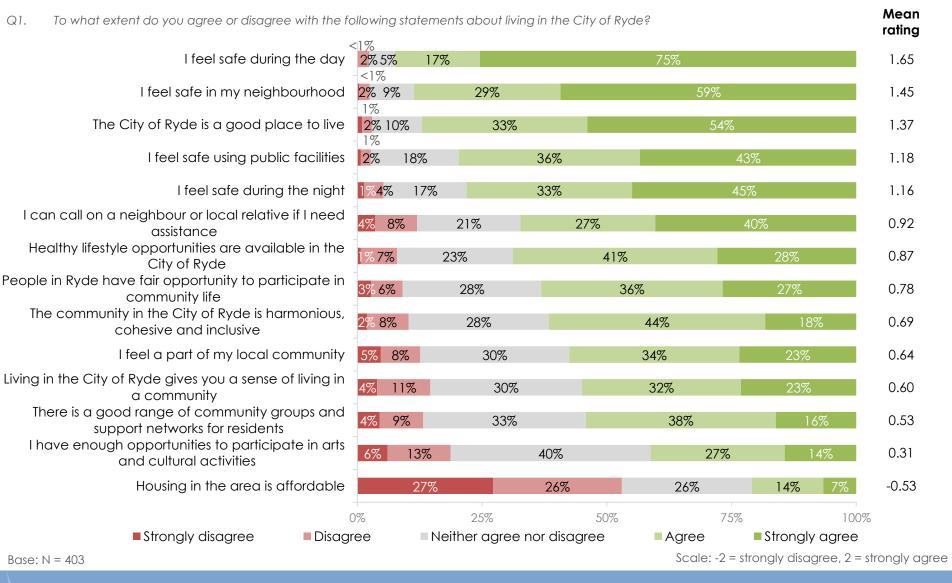
Base: N = 403

D8b. (If yes QD8a), Which language?



Other language	N = 173	Other language	N = 173
Sinhalese	4%	Polish	1%
Arabic	3%	Russian	1%
Nepali	3%	Thai	1%
Telugu	3%	Amharic	<1%
Vietnamese	3%	Auslan	<1%
Indonesian	2%	Croatian	<1%
Kannada	2%	Danish	<1%
Malayalam	2%	Dutch	<1%
Multiple languages	2%	Farsi	<1%
Filipino	1%	Fijian	<1%
Gujarati	1%	German	<1%
Hokkien	1%	Latvian	<1%
Hungarian	1%	Punjabi	<1%
Japanese	1%	Scottish Gaelic	<1%
Luganda	1%	Tagalog	<1%
Persian	1%	Refused	1%

Agreement Statements



Agreement Statements

Q1. To what extent do you agree or disagree with the following statements about living in the City of Ryde?

	Gender		Age			
	Male	Female	18-34	35-49	50-64	65+
I feel safe during the day	1.67	1.63	1.82▲	1.69	1.37▼	1.59
I feel safe in my neighbourhood	1.55▲	1.37	1.56	1.44	1.28	1.47
The City of Ryde is a good place to live	1.35	1.39	1.59▲	1.32	1.10▼	1.32
I feel safe using public facilities	1.20	1.17	1.29	1.24	0.99▼	1.08
I feel safe during the night	1.30▲	1.04	1.31	1.20	0.86▼	1.17
I can call on a neighbour or local relative if I need assistance	0.83	1.01	0.78	1.05	0.83	1.11
Healthy lifestyle opportunities are available in the City of Ryde	0.88	0.87	0.93	0.71▼	0.87	1.01
People in Ryde have fair opportunity to participate in community life	0.67	0.88	0.73	0.76	0.81	0.87
The community in the City of Ryde is harmonious, cohesive and inclusive	0.66	0.71	0.77	0.86▲	0.52	0.48▼
I feel a part of my local community	0.63	0.65	0.52	0.69	0.66	0.77
Living in the City of Ryde gives you a sense of living in a community	0.48	0.72	0.54	0.74	0.48	0.69
There is a good range of community groups and support networks for residents	0.49	0.56	0.54	0.52	0.44	0.61
I have enough opportunities to participate in arts and cultural activities	0.34	0.27	0.20	0.27	0.38	0.50▲
Housing in the area is affordable	-0.59	-0.47	-0.31	-0.62	-0.92▼	-0.38

Scale: -2 = strongly disagree, 2 = strongly agree

▲ ▼ = A significantly higher/lower level of agreement (by group)

Base: N = 403

Agreement Statements

Q1. To what extent do you agree or disagree with the following statements about living in the City of Ryde?

	Ratepa	yer Status	Speaks anoth other than Eng	
	Ratepayer	Non-ratepayer	Yes	No
I feel safe during the day	1.63	1.70	1.72	1.60
I feel safe in my neighbourhood	1.43	1.50	1.47	1.45
The City of Ryde is a good place to live	1.30	1.51 ▲	1.49▲	1.27
I feel safe using public facilities	1.09	1.39▲	1.24	1.14
I feel safe during the night	1.10	1.31	1.34▲	1.03
I can call on a neighbour or local relative if I need assistance	1.01▲	0.71	0.73	1.06▲
Healthy lifestyle opportunities are available in the City of Ryde	0.87	0.87	0.87	0.88
People in Ryde have fair opportunity to participate in community life	0.85	0.62	0.63	0.90▲
The community in the City of Ryde is harmonious, cohesive and inclusive	0.62	0.82	0.77	0.63
I feel a part of my local community	0.64	0.62	0.61	0.66
Living in the City of Ryde gives you a sense of living in a community	0.62	0.57	0.59	0.62
There is a good range of community groups and support networks for residents	0.53	0.50	0.48	0.56
I have enough opportunities to participate in arts and cultural activities	0.30	0.30	0.17	0.41
Housing in the area is affordable	-0.68	-0.18▲	-0.39	-0.63

Scale: -2 = strongly disagree, 2 = strongly agree

▲ ▼ = A significantly higher/lower level of agreement (by group)

Base: N = 403

Agreement Statements

Q1. To what extent do you agree or disagree with the following statements about living in the City of Ryde?

	Time lived in the area					
	Less than 2 years	2 – 5 years	6 – 10 years	11 – 20 years	More than 20 years	
I feel safe during the day	1.94▲	1.82▲	1.47	1.54	1.63	
I feel safe in my neighbourhood	1.71▲	1.53	1.46	1.41	1.38	
The City of Ryde is a good place to live	1.61▲	1.66▲	1.32	1.33	1.23▼	
I feel safe using public facilities	1.45	1.42▲	1.09	1.15	1.07▼	
I feel safe during the night	1.51 ▲	1.51▲	0.90	1.10	1.07	
I can call on a neighbour or local relative if I need assistance	0.74	0.62	0.73	0.87	1.17▲	
Healthy lifestyle opportunities are available in the City of Ryde	0.80	0.85	0.70	0.79	0.99▲	
People in Ryde have fair opportunity to participate in community life	0.37	0.69	0.78	0.69	0.95▲	
The community in the City of Ryde is harmonious, cohesive and inclusive	0.95	0.77	0.76	0.59	0.61	
I feel a part of my local community	0.36	0.36	0.85	0.58	0.76	
Living in the City of Ryde gives you a sense of living in a community	0.54	0.73	0.63	0.42	0.63	
There is a good range of community groups and support networks for residents	0.35	0.41	0.36	0.69	0.61	
I have enough opportunities to participate in arts and cultural activities	0.15	0.29	0.20	0.27	0.41	
Housing in the area is affordable	0.16▲	0.07▲	-0.87▼	-0.41	-0.84▼	

Scale: -2 = strongly disagree, 2 = strongly agree

▲ ▼ = A significantly higher/lower level of agreement (by group)

Base: N = 403

Connecting with People in the Neighbourhood

In your street or local neighbourhood would you say that you know:

	Overall	Speaks of language of English of	other than
		Yes	No
Most people	10%	8%	12%
Many people	20%	13%	24%▲
A few people	60%	69%	53%▼
Do not know people	10%	10%	11%
Base	403	173	230

▲ ▼ = A significantly higher/lower percentage (by group)



Q3.

Helping People in the Neighbourhood

Q5.

In the last 12 months, have you helped an individual (not an organisation or group) who doesn't live with you, in the City of Ryde with any of the following activities?

	Overell	Ge	nder		Ą	ge	
	Overall	Male	Female	18-34	35-49	50-64	65+
Friendship and companionship	68%	65%	71%	60%▼	68%	76%	78% ▲
Providing emotional support	50%	42%	58%▲	41%▼	52%	57%	59% ▲
Providing transport or running errands	44%	42%	45%	38%	47%	49%	43%
Domestic work, home maintenance or gardening	30%	31%	29%	25%	32%	39%	28%
Any teaching, coaching or practical advice	25%	24%	26%	25%	32%	20%	23%
Giving someone a temporary place to stay, i.e. couch surfing	19%	15%	23%	23%	18%	15%	18%
Any unpaid childcare	16%	11%	20%▲	14%	21%	15%	15%
Other	1%	1%	2%	0%	2%	3%	1%
Did not help anyone	18%	21%	15%	25%▲	17%	10%	13%
Base	403	193	210	145	105	83	70

▲ ▼ = A significantly higher/lower percentage (by group)



Helping People in the Neighbourhood

In the last 12 months, have you helped an individual (not an organisation or group) who doesn't live with you, in the City of Ryde with any of the following activities?

	Ratepayer Status			ther language nglish at home
	Ratepayer	Non- ratepayer	Yes	No
Friendship and companionship	70%	64%	60%	75% ▲
Providing emotional support	52%	48%	39%	59% ▲
Providing transport or running errands	46%	37%	33%	51%▲
Domestic work, home maintenance or gardening	33%	24%	21%	37%▲
Any teaching, coaching or practical advice	27%	22%	25%	25%
Giving someone a temporary place to stay, i.e. couch surfing	17%	23%	23%	16%
Any unpaid childcare	18%	13%	11%	20%
Other	1%	1%	1%	2%
Did not help anyone	15%	24%	26%▲	12%
Base	276	126	173	230

▲ ▼ = A significantly higher/lower percentage (by group)



Q5.

Accessing Services

What services in your local area, if any, do you have problems accessing?

Other specified	Count
Council services	5
Aged care services	4
Parking/access to own driveway	4
Waste disposal services e.g. garbage bins, tip, etc.	4
Library services	3
Local parks/dog parks	3
Shopping centres/local shops	3
Cultural facilities	2
Banking	1
Classes e.g. drama and sport for adults	1
Fitness facilities	1
Local newspaper delivery	1
National Broadband Network	1
Public toilets	1
Telstra	1



Q6.

Internet Access

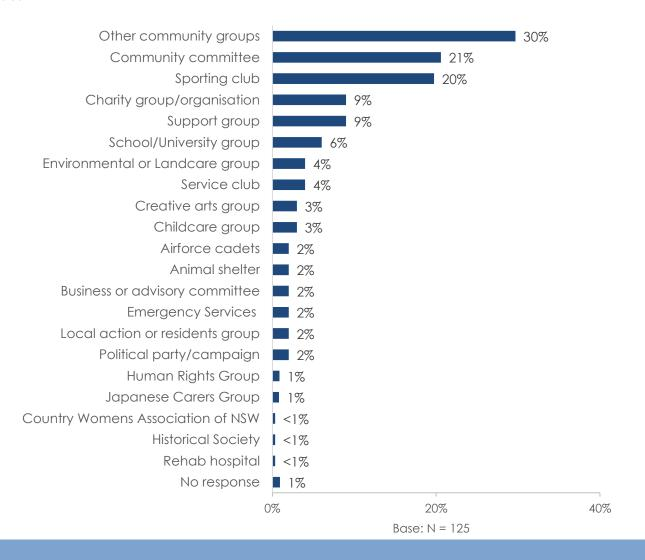
Q18c. Why do you not have the internet?

Response	Count
Too difficult/can't be bothered	3
Previous experience with hackers/scammers	2
It's too expensive	1
Too busy to use it	1
Too old	1



Volunteering with Community Groups

Q11b. What type of group(s)?





Participation in Arts and Cultural Activities

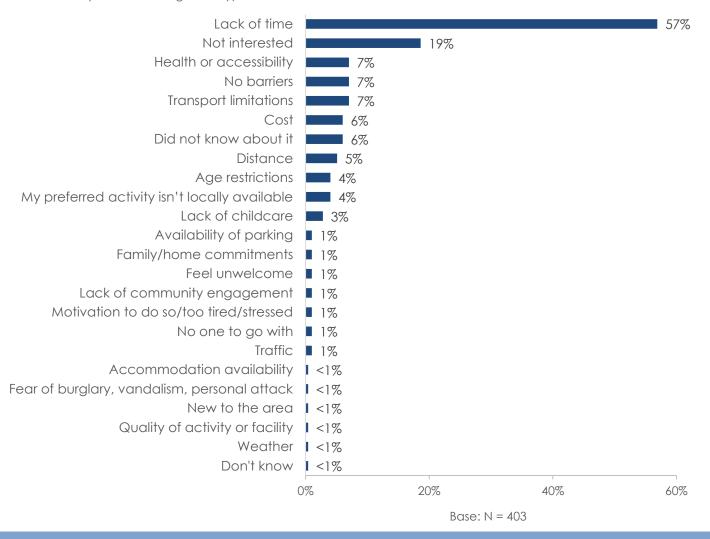
Q12a. In the past 12 months, which of the following arts and cultural activities have you participated in?

Other specified	Count
Sporting events/activities	5
Local festivals e.g. Chinese New Year, Granny Smith Festival	2
College lectures	1
Political activities	1
Yoga & meditation	1



Participation in Arts and Cultural Activities

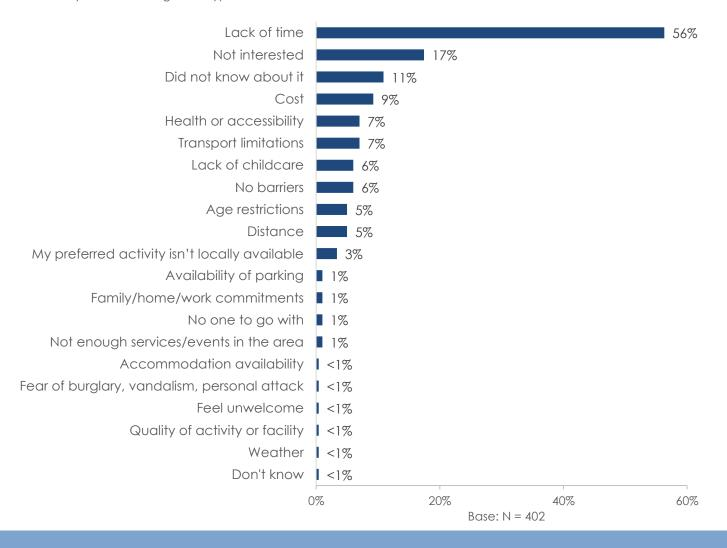
Q13b. What are the barriers to you undertaking these types of activities more regularly? Q13bb. What are the barriers to you undertaking these types of activities?





Participation in Events and Social Activities

Q14c. What are the barriers to you undertaking these types of activities more regularly? Q14cc. What are the barriers to you undertaking these types of activities?





Desired Activities Not Currently Available

5. What activities would you like to be able to do in the City of Ryde in your spare time that are not currently available?

Other specified	Count
Sports, health and fitness related activities e.g. all weather facilities, affordable gyms, swimming, cycling	13
Family-friendly activities e.g. mini golf, free activities for children, outdoor activities/events	11
Local markets/festivals e.g. open air markets, food festivals	11
Educational activities e.g. university events, language courses, environmental talks, driver education	7
Gardening	3
Fishing	2
Outdoor movie theatre	2
Shooting ranges	2
Affordable recreational facilities or events for older residents	1
Australia Day events	1
Bay walk facilities	1
Cafes and restaurant bars overlooking the water	1
Community local productions	1
Cooking Demonstrations	1
Creative writing group	1
Games e.g. board games, card games	1
LGBT Groups	1
Men's group	1



Questionnaire







City of Ryde Council Social Wellbeing Survey March 2019

Firstly, is your household in the City of Ryde Council area and are you over the age of 18? [IF NOT, TERMINATE INTERVIEW]

Are you or anyone in your household a Councillor or employed by City of Ryde Council? [IF YES, TERMINATE INTERVIEW]

I just have to inform you that my supervisor may monitor this call for quality control purposes and all of your details will be kept strictly confidential.

Q1. On a scale of 1 to 5, where 1 means you strongly disagree and 5 means you strongly agree, to what extent do you agree with the following statements about living in the City of Ryde? Prompt

	Strongly disagree		Strongly agree		
	1	2	3	4	5
I feel safe during the day	0	0	0	0	0
I feel safe during the night	0	0	0	0	0
The LGA is a good place to live	0	0	0	0	0
l can call on a neighbour or local relative if I need	0	0	0	0	0
	_	_	_	-	-
I feel safe in my neighbourhood	0	0	0	0	0
I feel a part of my local community	0	0	0	0	0
I feel safe using public facilities	0	0	0	0	0
People in Ryde have fair opportunity to participate in community life	0	0	0	0	0
Living in this LGA gives you a sense of living in a community	0	0	0	0	0
Healthy lifestyle opportunities are available in this LGA	0	0	0	0	0
The community in this LGA is harmonious, cohesive and inclusive	0	0	0	0	0
There is a good range of community groups and support networks for residents	0	0	0	0	0
I have enough opportunities to participate in arts and cultural activities	0	0	0	0	0
Housing in the area is affordable	0	0	0	0	0

Q2.	Overall, how would you rate the quality of life you have living in the City of Ryde? Prompt
	O
Comr	nunity Wellbeing & Connectedness
Q3.	In your street or local neighbourhood would you say that you know: Prompt
	O Most people O Many people O A few people O Do not know people
Q4.	How many close relatives or friends do you have that live in the City of Ryde? These are people you feel at ease with, or can call on for help. <i>Prompt</i>
	O None O 1 or 2 O 3 to 5 O 6 to 10 O 11 to 20 O More than 20 O Don't know
Q5.	In the last 12 months, have you helped an individual (not an organisation or group) who doesn't live with you, in the City of Ryde with any of the following activities? Please answer yes or no as I read each one. Prompt (MR)
	O Domestic work, home maintenance or gardening O Providing transport or running errands O Any unpaid childcare O Any teaching, coaching or practical advice O Providing emotional support O Giving someone a temporary place to stay, i.e. couch surfing O Friendship and companionship O Other activities (please specify)

Did not help anyone

Q6.	What services in your local area, if any, do you have problems accessing? Do not prompt (MR)	Q9a. Wi	nere (geographically) did you experience this behaviour?
	O Education O Childcare O Community services O Financial planning/Counselling O Transport O Arts O Recreation O Centrelink	0000000	Gladesville Eastwood North Ryde West Ryde Top Ryde Macquarie Other (please specify)
	O Disability services Specialist medical services Dentists Doctors Employment services Hospitals Legal services Medicare Mental health services Housing services Other (please specify)	000000000	hat setting was this in? Do NOT prompt Shopping centre Work Home TAFE Uni School Childcare Bars/Clubs/Pubs On the street
Q7.	If you have experienced difficulty in accessing services, what are the main reasons for this? Do not prompt (MR)	0 0 0	Online Healthy active living Other (please specify)
	O Access issues O Cost of service O Health or disability O Appointment not available at required time Language difficulties O No service in your area Transport/distance Poor customer service Inadequate internet access Discrimination C Cannot trust them O Other (please specify)	Q10. Ho inc	w many times a week do you usually do 30 minutes or more of physical activity or walking that creases your heart rate or makes you breathe harder than normal? Prompt None 1-2 3-4 5 or more ion in Activities the past 12 months have you volunteered as a member of a community organisation or group?
Cultur Q8.	al and Racial Tolerance In the last 12 months, have you seen or experienced any discriminatory attitudes towards yourself or other people because of race, religion, gender or age?	0	Yes No (Go to Q12a)
	O Yes O No (Go to Q10)		

Q6.

Q11b. What type of group(s)? Do not prompt (MR)

- Sporting club
- Service club
- Creative arts group
- Community committee
- Local action or residents group
- Environmental or Landcare group
- Support group
- Business or advisory committee
- Emergency Services (ie. SES State Emergency Service, RFS Rural Fire Service, Volunteers in Policina)
- O Other community groups (e.g. walking/gardening, church, Scouts)
- Other (please specify).....

Q12a. In the past 12 months, which of the following arts and cultural activities have you participated in? Please answer yes or no as I read each one. Prompt (MR)

0	Visited a library	(Go to Q13a)
0	Visited a museum	(Go to Q13a)
0	Visited an art gallery or exhibition	(Go to Q13a)
0	Attended a classical music concert, musical, opera	(Go to Q13a)
0	Attended a popular music concert	(Go to Q13a)
0	Saw a movie	(Go to Q13a)
0	Crafts (mosaic, scrapbooking, sewing, etc.)	(Go to Q13a)
0	Writing (fiction, poetry, blogs etc.)	(Go to Q13a)
0	Digital media/art (radio, film, editing, photography, social gaming etc)	(Go to Q13a)
0	Performance arts (i.e. dance, theatre, comedy etc.)	(Go to Q13a)
0	Religious or spiritual activities	(Go to Q13a)
0	Other (please specify)	(Go to Q13a)
0	None (do not prompt)	(Go to Q13bb)

Q13a. [ONLINE RESPONDANTS ONLY]. For all the activities selected above, was this:

- O In Ryde
- Outside of Ryde
- Unsure

IF Q12A.A1-A12 ASK Q13B:

IF Q12A.A13 ASK Q13BB:

Q13b. What are the barriers to you undertaking these types of activities more regularly? Do not prompt (MR) Q13bb.What are the barriers to you undertaking these types of activities? Do not prompt (MR)

- O Lack of time
- O Lack of childcare
- O Cost
- O Transport limitations
- Distance
- Health or accessibility
- Not interested
- O No one to go with
- Did not know about it
- Feel unwelcome
- O Fear of burglary, vandalism, personal attack
- Quality of activity or facility
- My preferred activity isn't locally available
- Age restrictions
- Accommodation availability
- Other (please specify).....

Q14a. In the past 12 months, which of the following events and social activities have you participated in? Please answer yes or no as I read each one. Prompt (MR)

0	Went out to a restaurant, bar or club	(Go to Q14c)
0	Went out with a group of friends	(Go to Q14c)
0	Education course or class	(Go to Q14c)
0	Attended local markets	(Go to Q14c)
0	Attended a festival and/or community event	(Go to Q14c)
0	Arts event	(Go to Q14c)
0	Music event	(Go to Q14c)
0	Sporting event	(Go to Q14c)
0	Fundraising event	(Go to Q14c)
0	Expo	(Go to Q14c)
0	Food event	(Go to Q14c)
0	Other (please specify)	(Go to Q14c)
0	None (do not prompt)	(Go to Q14cc)

Q14b. [ONLINE RESPONDANTS ONLY]. For all the activities selected above, was this:

- O In Ryde
- O Outside of Ryde
- O Unsure

IF Q14A.A1-A12 ASK Q14C:

IF Q14A.A12 ASK Q14CC:

Q14c. What are the barriers to you undertaking these types of activities more regularly? Do not prompt (MR) Q14cc. What are the barriers to you undertaking these types of activities? Do not prompt (MR)

- Lack of time
- Lack of childcare
- Cost
- Transport limitations
- Distance
- Health or accessibility
- Not interested
- O No one to go with
- Did not know about it
- O Feel unwelcome
- O Fear of burglary, vandalism, personal attack
- Quality of activity or facility
- 0 My preferred activity isn't locally available
- Age restrictions
- O Accommodation availability
- O Other (please specify).....

Q15.	Q15. What activities would you like to be able to do in the City of Ryde in your spare time that are not currently available? Please answer yes or no as I read each one. Prompt (MR)		Q18d. Do you use any public services to access the internet, and if so, what? O Yes				
	0	Visit a library		ŏ	No	(Go to Q	19
	ŏ	Visit a museum				•	
	0	Visit an art gallery or exhibition	Q18de			services do	you use to access the internet? Please answer yes or no as I read each
	0	Attend a classical music concert, musical, opera		one.	Prompt		
	0	Attend a popular music concert		0	Librari	ec	
	0	See a movie		ŏ			spaces (i.e. Eastwood Plaza)
	0	Crafts (mosaic, scrapbooking, sewing, etc.) Writing (fiction, poetry, blogs, etc.)		0			/restaurants (i.e. McDonalds)
	ö	Digital media/art (radio, film, editing, photography, social gaming, etc.)		0			es (i.e. community aids, youth centres, etc.)
	ŏ	Performance arts (i.e. dance, theatre, comedy, etc.)		0	Free V	Vi-Fi in pubs/	clubs (i.e. RSL's)
	ō	Religious or spiritual activities	ONILIN	IE V/EDS	NO NO	LY Q19-21	
	0	Other (please specify)					er can we ask?
	0	None (do not prompt)	mars	incumy	CVCIYII	ilig, noncre	a dall we dak!
			Q19.	Do y	ou have	any ideas th	nat would add to arts and creativity in the City of Ryde?
Q16.	I teel	satisfied with my work/life balance: Prompt					
	0	Almost always					
	ŏ	Often	Q20.	Do ve	ou have	anv ideas t	nat would add to social wellbeing in the City of Ryde?
	Ö	Sometimes		,		,	
	0	Rarely					
	0	Never		_			
017	D		Q21.				omments you'd like the make about social wellbeing and creativity in the
QI/.	ро ус	u have access to the internet at home?		City	of Ryde?		
	0	Yes (Go to Q18d)					
	ŏ	No					
			<u>Demo</u>	graphi	ic and P	ofiling Ques	<u>tions</u>
Q18a.	Q18a. Do you feel disadvantaged by not having access to the internet?		The following information is used for demographic purposes only.				
	0	Yes No (Go to Q18c)	D1.	Pleas	e stop n	ne when I re	ad out your age group. Prompt
	0	(G0 10 Q10C)			-		
Q18b.	Why o	to you feel disadvantaged by not having access to the internet? Do NOT Prompt (MR)		0	18 – 3		
	•			0	35 – 4		
	0	Access up to date information (ie news/sports)		0	50 – 6 65+	4	
	0	Apply for jobs online		_	00.		
	0	Access to MyGov services, My Aged Care, Medicare, Centrelink, NDIS etc	D2a.	Whic	h countr	y were you	born in?
	0	Stream music/Tv/radio, etc. Purchase tickets to events					
	ŏ	Find out what is happening in my community		0	Austro		(Go to QD3)
	ŏ	Other (please specify)		0	China	d Kingdom	
	-	(0	India		
Q18c.	Why o	to you not have the internet? Do NOT prompt (MR)		ŏ	Sri Lar	ıka	
				ō		ealand.	
	0	I don't need it		0	Malay	rsia .	
	0	It's too expensive		0	Fiji		
	0	I rent and can't install it		0	Hong		
	0	It's not available at my address		0	Indon		
	0	Don't know how to use a computer/tablet/smartphone		0	Irelan Other		cify)
	0	Other (please specify)		_	Ome	(hiense she	Olly)

)2b.	How Io	ong have you lived in Australia? Prompt	
	00000	Less than 2 years 2 – 5 years 6 – 10 years 11 – 20 years More than 20 years	
)3.	Do you identify as Aboriginal or Torres Strait Islander? Prompt		
	0 0	Yes No	
)4.	Which of the following best describes the place where you are currently living? Prompt		
	0 0	I/We own/are currently buying this property I/We currently rent this property	
)5.	Which	of the following best describes your household status? Prompt	
	0000000	Living at home with parents Living alone Single parent with children Married/de facto with no children Married/de facto with children Group household Extended family household (multiple generations)	
)6.	How Id	ong have you lived in the council area? Prompt	
	00000	Less than 2 years 2 – 5 years 6 – 10 years 11 – 20 years More than 20 years	
)7.	What i	s your gender?	
	000	Male Female Alternative identity	
)8a.	Do yo	u speak any language(s) other than English at home?	

(If no, go to D9)

0	Mandarin
0	Hindi
0	Cantonese
0	Italian
0	Greek
0	French
0	Spanish
0	Korean
0	Tamil
0	Armenian
0	Other (please specify)
Dov	ou or anyone in your household identify as having a diss


Do you or anyone in your household identify as having a disability?

O Yes O No

D8b. Which language?

Thank you very much for your time, enjoy the rest of your evening. This market research is carried out in compliance with the Privacy Act, and the information you provided will be used only for research purposes. Just to remind you, I am calling from Micromex Research on behalf of City of Ryde Council.

The information contained herein is believed to be reliable and accurate, however, no guarantee is given as to its accuracy and reliability, and no responsibility or liability for any information, opinions or commentary contained herein, or for any consequences of its use, will be accepted by Micromex Research, or by any person involved in the preparation of this report.





Telephone: (02) 4352 2388

Fax: (02) 4352 2117

Web: www.micromex.com.au Email: stu@micromex.com.au