•	DA Stage 2 & 3 - Sheet List		
Sheet Number/Rev	Sheet Name	Print Set	
DA-23-000/B	STAGE 2&3 - Cover Sheet	B1 & A3	
DA-23-001/B	STAGE 2&3 - SITE PLAN	B1 & A3	
DA-23-100/B	STAGE 2&3 - LOWER BASEMENT	B1 & A3	
DA-23-101/B	STAGE 2&3 - BASEMENT	B1 & A3	
DA-23-102/B	STAGE 2&3 - UPPER BASEMENT	B1 & A3	
DA-23-103/B	STAGE 2&3 - LOWER GROUND	B1 & A3	
DA-23-104/B	STAGE 2&3 - GROUND LEVEL	B1 & A3	
DA-23-105/B	STAGE 2&3 - LEVEL 1	B1 & A3	
DA-23-106/B	STAGE 2&3 - LEVEL 2	B1 & A3	
DA-23-107/B	STAGE 2&3 - LEVEL 3	B1 & A3	
DA-23-108/B	STAGE 2&3 - LEVEL 4	B1 & A3	
DA-23-109/B	STAGE 2&3 - LEVEL 5	B1 & A3	
DA-23-110/B	STAGE 2&3 - LEVEL 6	B1 & A3	
DA-23-111/B	STAGE 2&3 - LEVEL 7	B1 & A3	
DA-23-112/B	STAGE 2&3 - LEVEL 8	B1 & A3	
DA-23-113/B	STAGE 2&3 - LEVEL 9	B1 & A3	
DA-23-114/B	STAGE 2&3 - LEVEL 10	B1 & A3	Q J
DA-23-115/B	STAGE 2&3 - LEVEL 11	B1 & A3	
DA-23-116/B	STAGE 2&3 - ROOF	B1 & A3	1
DA-23-201/B	NORTH ELEVATIONS	B1 & A3	λ
DA-23-202/B	EAST ELEVATIONS - 1	B1 & A3	
DA-23-203/B	EAST ELEVATIONS - 2	B1 & A3	\leq
DA-23-204/B	SOUTH ELEVATIONS	B1 & A3	<
DA-23-205/B	WEST ELEVATIONS - 1	B1 & A3	
DA-23-206/B	WEST ELEVATIONS - 2	B1 & A3	T
DA-23-301/B	SECTIONS STAGE 2 & 3	B1 & A3	<
DA-23-302/B	STAGE 2 SECTIONS - 1	B1 & A3)
DA-23-303/B	STAGE 2 SECTIONS - 2	B1 & A3	
DA-23-304/B	STAGE 3 SECTIONS - 1	B1 & A3	ì,
DA-23-305/B	STAGE 3 SECTIONS - 2	Approver	5
DA-23-501/B	STAGE 2 SCHEDULES	B1 & A3	
DA-23-502/B	STAGE 3 SCHEDULES	B1 & A3	_/
DA-23-600/B	STAGE 2&3 - SHADOW DIAGRAMS	B1 & A3	\sum
DA-23-701/B	STAGE 2&3 - EXTERIOR FINISHES Sheet 1	B1 & A3	
DA-23-801/B	STAGE 2&3 - Amenities Sheet 1	A3 Only	
DA-23-802/B	STAGE 2&3 - Amenities Sheet 2	A3 Only	~
DA-23-803/B	STAGE 2&3 - Amenities Sheet 3	A3 Only	4
DA-23-804/B	STAGE 2&3 - Amenities Sheet 4	A3 Only	<u>`</u> .
DA-23-805/B	STAGE 2&3 - Amenities Sheet 5	A3 Only	
DA-23-806/B	STAGE 2&3 - Amenities Sheet 6	A3 Only	
DA-23-807/B	STAGE 2&3 - Amenities Sheet 7	A3 Only	
DA-23-808/B	STAGE 2&3 - Amenities Sheet 8	A3 Only	
UA-23-808/B	JUNGE 203 - AMENILIES SNEEL 8	ASUNIY	

P2&3 PARKING SCH	EDULE	P2&3 PARKING SCHEDU	LE - No. OF SLOTS		Unit MIX - S	Stage 2	Unit MIX - S	Stage 3	Unit MIX - Sta	age 2 & 3
Туре	Count	Туре	Count		TYPE	Count	TYPE	Count	TYPE	Count
Lower BASEMENT		04 Lower BASEMENT			1B	114	1B	114	1B	228
Igle Disable	19	Single Disable	19		2B	99	2B	96	2B	195
igle Space	207	Single Space	207		3B	11	3B	6	3B	17
indem Front	12	Tandem Front	12		LOFT	8	LOFT	4	LOFT	12 L
indem Rear	12		238		STUDIO	1	STUDIO	1	STUDIO	2
	250					233		221		454
		03 BASEMENT								
BASEMENT		Car Share	7		1					
ar Share	7	Single Disable	15	Γ	~ ^	~ 1		Λ		
ngle Disable	15	Single Space	93 84	<u> </u>		1		- ' '	\sim	·
ngle Space	93	Visitor Space	199	\sum			·			
sitor Space	84		199	1						
	199	02 UPPER BASEMENT								
		Single Disable	9)						
UPPER BASEMENT		Single Space	145	5						
ngle Disable	9	Silligie Space	145	1						
ngle Space	145	Grand total	591	\checkmark						
	154	Grand total	291	{						
and total	603									



	CLIENT	NOTES	REVISIONS	TRI
DEVELOPMENT		Dimensions - Contractors to check all dimensions on site prior to commencing construction.	Issue Date Description By	
APPLICATION ROBERTSON+MARKS		Do not scale from this drawing. Use given dimensions. Copyright. This document is copyright. All rights reserved.	A 19-DEC-2014 DA Submission AO B 05-JUN-2015 AMENDED DA SUBMISSION AO	
		Internal layouts shown are indicative only for information purposes and are subject to further design development and change		
Concept Plan Approval	2/2-4 GIFFNOCK AV. P: (02) 9889 5540	Window mullions, if shown, are indicative only		
Concept Plan Approval Ground Level 11-17 Buckingham St. Surry Hills 2010 Australia	MACQUARIE PARK F: (02) 9888 5829	Louvre panels, if shown, are indicative only		
(MP 09_0216) E. (+61) 2 9319 4388 e. mai@marks.net.au www.marks.net.au	NSW 2113	All dimensions and levels shown are approximate		
(IVIF 0.9_0Z10) BRIAN MANN 5975 • ANDREW SCARVELIS • MARCO O, ABBONDANZA		Any finishes nominated are indicative only and subject to change Articulations shown on the facade are indicative only and are subject to further design development and change		
STAGE 2 & 3	e. info@holdmark.com.au www.holdmark.com.au	Storage allocations and areas are not necessarily shown on the drawings and are subject to change		

TRUE NORTH & KEY PLAN

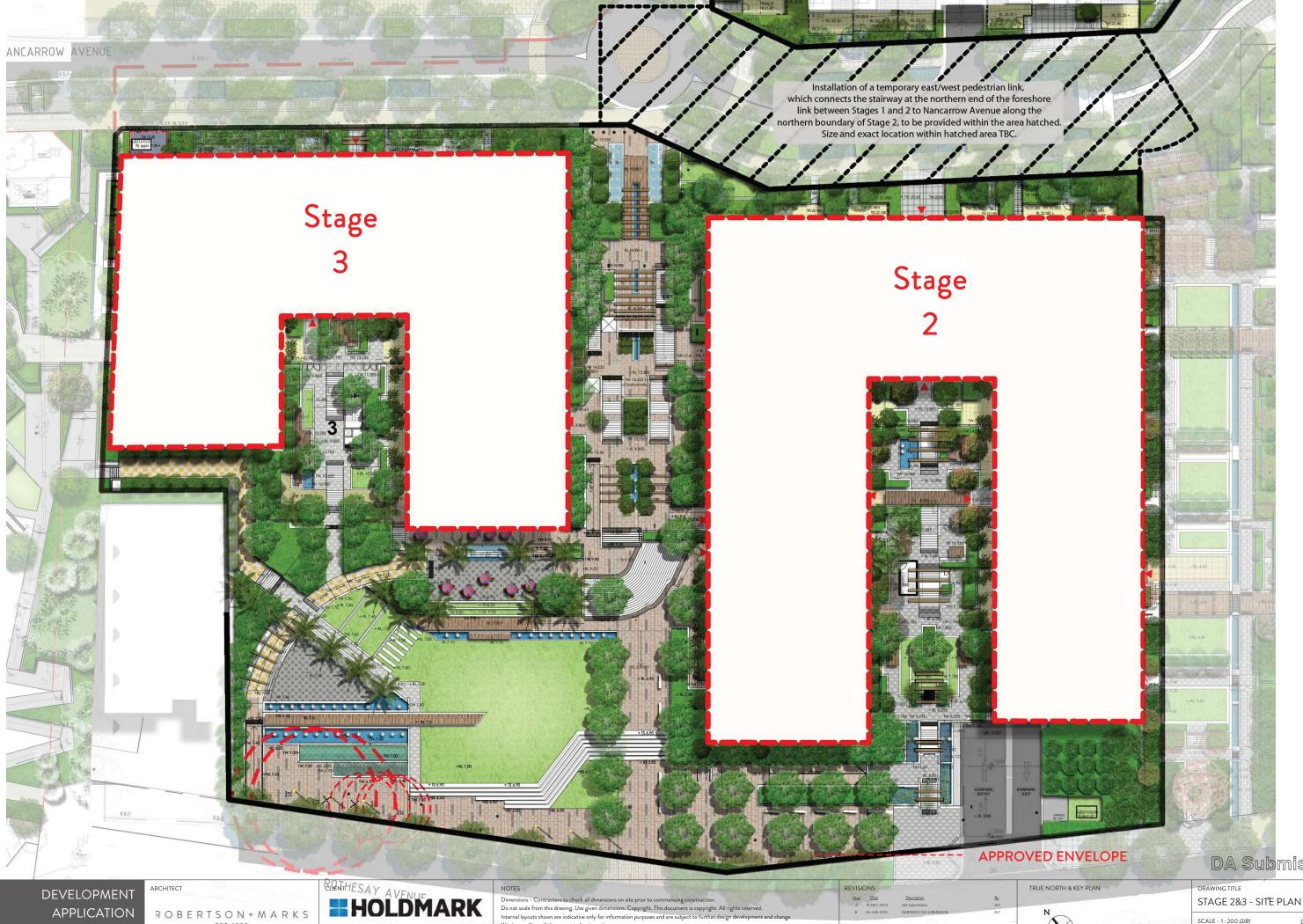


DA Submission

DRAWING TITLE
STAGE 2&3 - Cover Sheet

SCALE : @B1 DATE : 19th December 2014 PROJECT # 10068-3

Drawing Number DA-23-000/B



APPLICATION Concept Plan Approval (MP 09_0216) STAGE 2 & 3

R O B E R T S O N + M A R K S

Ground Level 11-17 Buckingham St. Surry Hills 2010 Australia t. (+61) 2 9319 4388 e. mail@marks.net.au www.marks.net.au BRIAN MANN 5975 · ANDREW SCARVELIS · MARCO O. ABBONDANZA



Window mullions, if shown, are indicative only

Louvre panels, if shown, are indicative only

All dimensions and levels shown are approxim

Any finishes nominated are indicative only and subject to change Articulations shown on the façade are indicative only and are subject to further design development and change Storage allocations and areas are not necessarily shown on the drawings and are subject to change

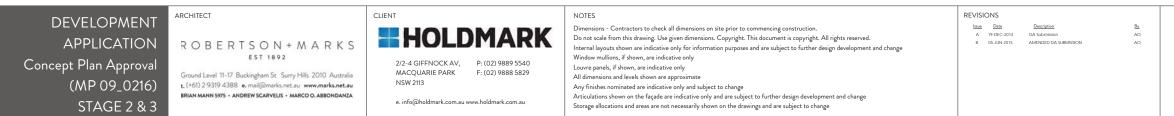
 \mathbf{X}

DA Submission

SCALE : 1 : 200 @B1 DATE : 19th December 2014 PROJECT # 10068-3

Drawing Number DA-23-001/B







TRUE NORTH & KEY PLAN

 $\mathbf{\hat{\lambda}}$

N

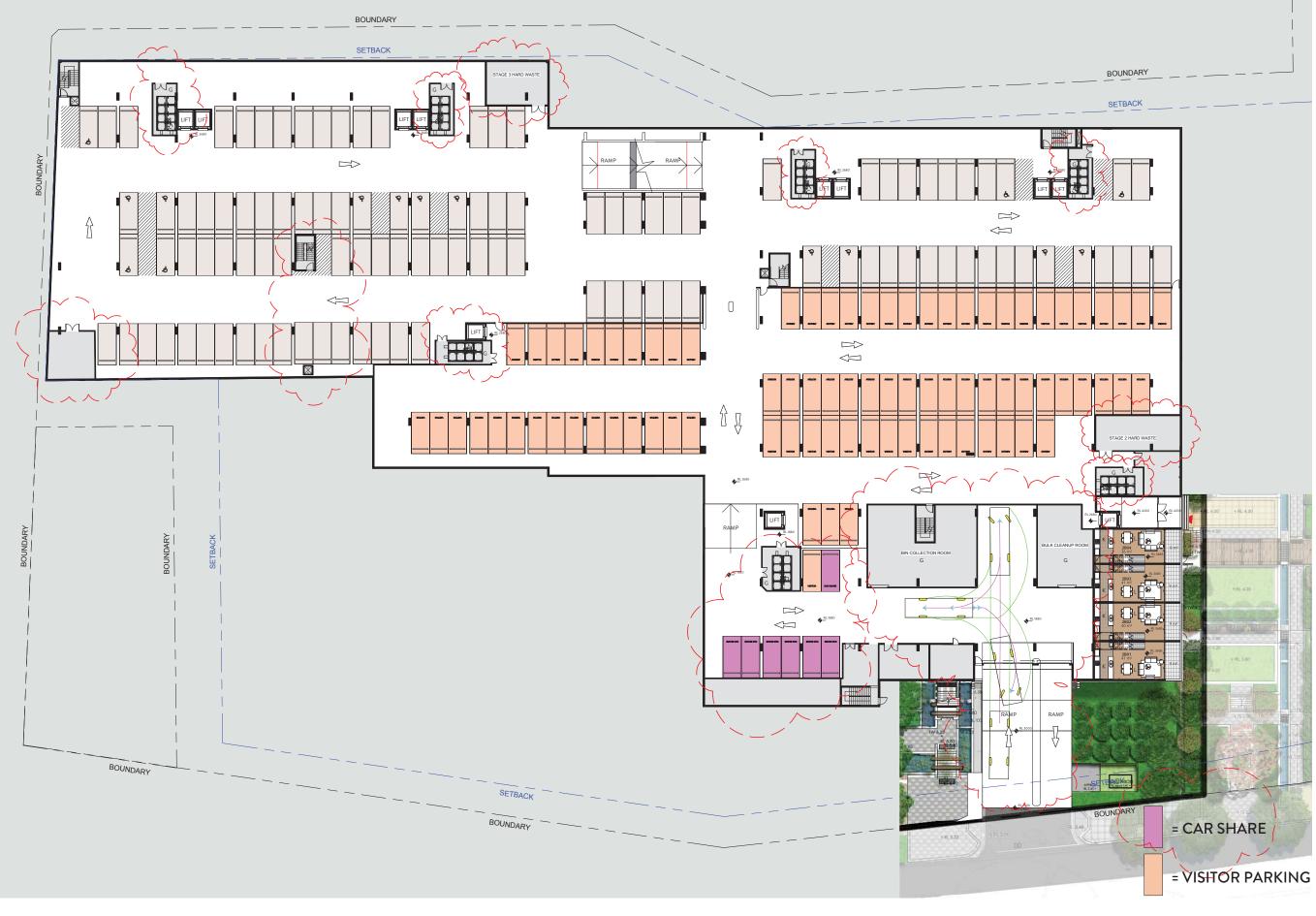


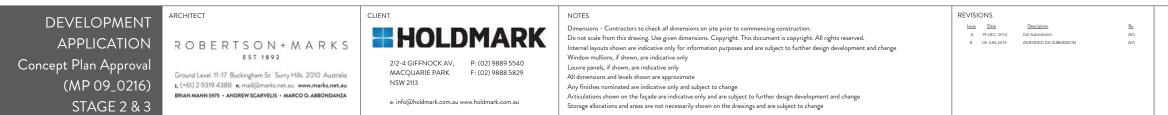
STAGE 2&3 - LOWER BASEMENT

SCALE : 1 : 200 @B1 DATE : 19th December 2014 PROJECT # 10068-3

DRAWING TITLE

Drawing Number DA-23-100/B





TRUE NORTH & KEY PLAN



DA Submission

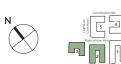
DRAWING TITLE STAGE 2&3 - BASEMENT

SCALE : 1 : 200 @B1 DATE : 19th December 2014 PROJECT # 10068-3 Drawing Number DA-23-101/B



----- APPROVED ENVELOPE

DEVELOPMENT	ARCHITECT	CLIENT	NOTES	REVISIONS	TRUE NORTH & KEY PLAN
DEVELOPMENT			Dimensions - Contractors to check all dimensions on site prior to commencing construction.	Issue Date Description By	
APPLICATION			Do not scale from this drawing. Use given dimensions. Copyright. This document is copyright. All rights reserved.	A 19-DEC-2014 DA Submission AO B 05-JUN-2015 AMENDED DA SUBMISSION AO	N s
APPLICATION	R O B E R T S O N + M A R K S		Internal layouts shown are indicative only for information purposes and are subject to further design development and change		
	EST 1892	2/2-4 GIFFNOCK AV, P: (02) 9889 5540	Window mullions, if shown, are indicative only	1	(\mathbf{X})
Concept Plan Approval	Ground Level 11-17 Buckingham St. Surry Hills 2010 Australia	MACQUARIE PARK F: (02) 9888 5829	Louvre panels, if shown, are indicative only	1	
(MP 09_0216)	Ground Level 11-17 Buckingham St. Surry Hills 2010 Australia t. (+61) 2 9319 4388 e. mail@marks.net.au www.marks.net.au	NSW 2113	All dimensions and levels shown are approximate	1	
(//// 09_0210)	BRIAN MANN 5975 + ANDREW SCARVELIS + MARCO O, ABBONDANZA		Any finishes nominated are indicative only and subject to change	1	
STAGE 2 & 3	BRAN MANN 3773 * ANDREM SCARVELIS * MARCO V. ABBONDANLA	e. info@holdmark.com.au www.holdmark.com.au	Articulations shown on the façade are indicative only and are subject to further design development and change Storage allocations and areas are not necessarily shown on the drawings and are subject to change	1	
STAGEZ&3			Storage allocations and areas are not necessarily snown on the drawings and are subject to change	1	

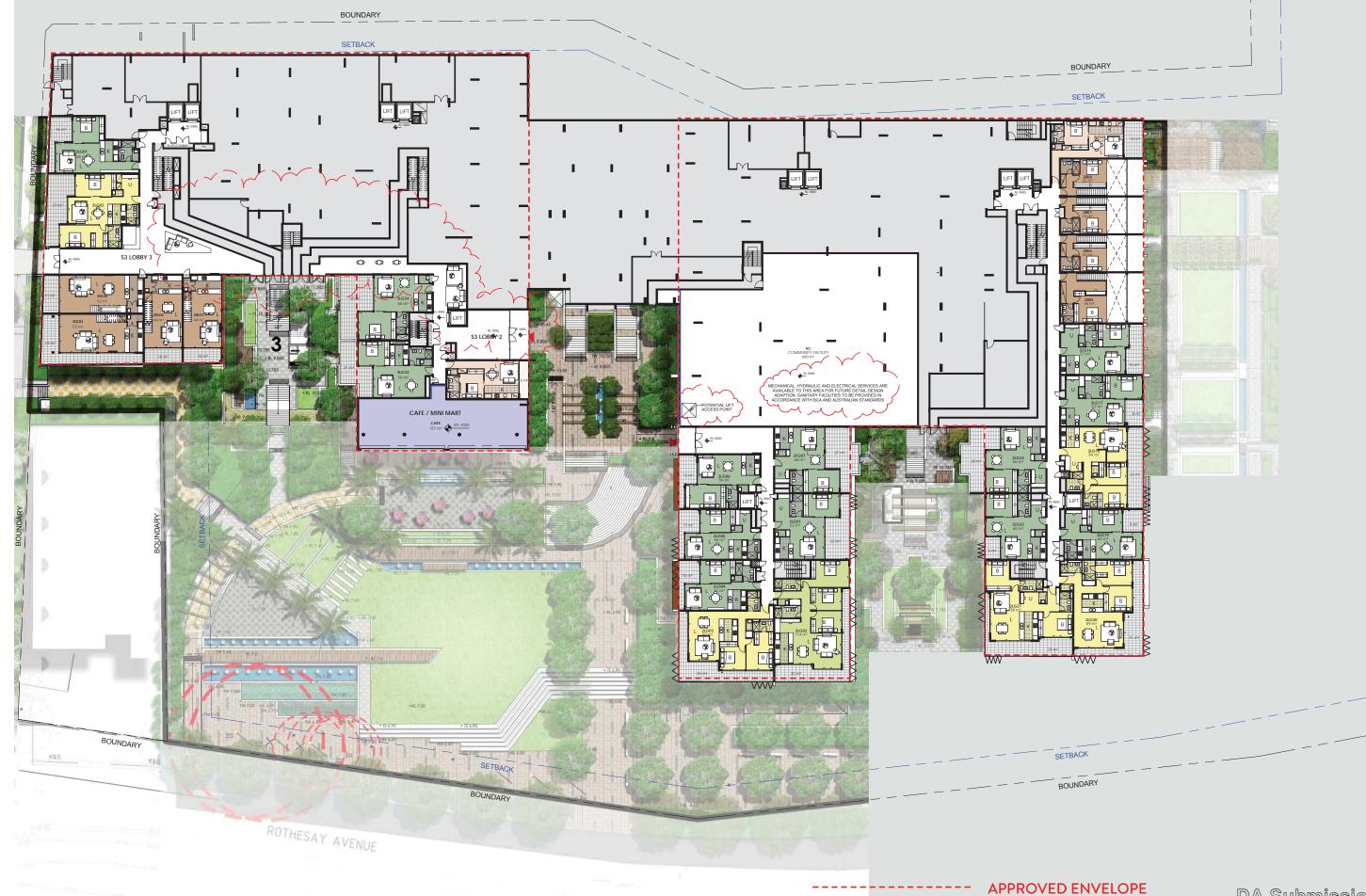


DA Submission

DRAWING TITLE STAGE 2&3 - UPPER BASEMENT

SCALE : 1 : 200 @B1 DATE : 19th December 2014 PROJECT # 10068-3

Drawing Number DA-23-102/B



DEVELOPMENT	ARCHITECT	CLIENT	NOTES	REVISIONS	TRI
APPLICATION			Dimensions - Contractors to check all dimensions on site prior to commencing construction. Do not scale from this drawing. Use given dimensions. Copyright. This document is copyright. All rights reserved.	Issue Date Description By A 19-DEC-2014 DA Submission AO B 05-JUN-2015 AMENDED DA SUBMISSION AO	
	R O B E R T S O N + M A R K S EST 1892		Internal layouts shown are indicative only for information purposes and are subject to further design development and change Window mullions, if shown, are indicative only	B DIGRAZI I AMERICE DA JUMIZION AO	
Concept Plan Approval	Ground Level 11-17 Buckingham St. Surry Hills 2010 Australia	2/2-4 GIFFNOCK AV, P: (02) 9889 5540 MACQUARIE PARK F: (02) 9888 5829	Louvre panels, if shown, are indicative only All dimensions and levels shown are approximate		
(MP 09_0216)	t. (+61) 2 9319 4388 e. mail@marks.net.au www.marks.net.au BRIAN MANN 5975 • ANDREW SCARVELIS • MARCO O. ABBONDANZA	NSW 2113	Any finishes nominated are indicative only and subject to change Articulations shown on the façade are indicative only and are subject to further design development and change		
STAGE 2 & 3		e. info@holdmark.com.au www.holdmark.com.au	Storage allocations and areas are not necessarily shown on the drawings and are subject to change		

TRUE NORTH & KEY PLAN

N



DA Submission

DRAWING TITLE STAGE 2&3 - LOWER GROUND

SCALE : 1 : 200 @B1 DATE : 19th December 2014 PROJECT # 10068-3

Drawing Number DA-23-103/B



----- APPROVED ENVELOPE

	CLIENT	NOTES	REVISIONS	1
DEVELOPMENT		Dimensions - Contractors to check all dimensions on site prior to commencing construction.	Issue Date Description By	
		Do not scale from this drawing, Use given dimensions. Copyright. This document is copyright. All rights reserved.	A 19-DEC-2014 DA Submission AO B 05-JUN-2015 AMENDED DA SUBMISSION AO	
APPLICATION ROBERTSON		Internal layouts shown are indicative only for information purposes and are subject to further design development and change	B 02-304-2012 AMENDED DV 208MI22IOM VO	
EST 189		Window mullions, if shown, are indicative only		
Concept Plan Approval	2/2-4 GIFFNOCK AV, P: (02) 9889 5540 MACQUARIE PARK F: (02) 9888 5829	Louvre panels, if shown, are indicative only		
Ground Level 11-17 Buckingham St	Surry mills 2010 Australia	All dimensions and levels shown are approximate		
(MP 09_0216) t. (+61) 2 9319 4388 e. mai@marks	shelau www.markshelau	Any finishes nominated are indicative only and subject to change		
BRIAN MANN 5975 + ANDREW SCARVELI	e. info@holdmark.com.au www.holdmark.com.au	Articulations shown on the façade are indicative only and are subject to further design development and change		
STAGE 2 & 3	e. motorinatik.com.ad www.notoriak.com.ad	Storage allocations and areas are not necessarily shown on the drawings and are subject to change		

TRUE NORTH & KEY PLAN

N





DA Submission

DRAWING TITLE STAGE 2&3 - GROUND LEVEL

SCALE : 1 : 200 @B1 DATE : 19th December 2014 PROJECT # 10068-3

Drawing Number DA-23-104/B



APPROVED ENVELOPE

	ARCHITECT	CLIENT	NOTES	REVISIONS	
			Dimensions - Contractors to check all dimensions on site prior to commencing construction. Do not scale from this drawing. Use given dimensions. Copyright. This document is copyright. All rights reserved.	Issue Date Description By A 19-DEC-2014 DA Submission AO B 05-JUN-2015 AMENDED DA SUBMISSION AO	
APPLICATION	R O B E R T S O N + M A R K S		Internal layouts shown are indicative only for information purposes and are subject to further design development and change	B 05-JUN-2015 AIMENDED DA SUBMISSION AO	
Concept Plan Approval	EST 1892	2/2-4 GIFFNOCK AV, P: (02) 9889 5540	Window mullions, if shown, are indicative only Louvre panels, if shown, are indicative only		
· · · · ·	Ground Level 11-17 Buckingham St Surry Hills 2010 Australia	MACQUARIE PARK F: (02) 9888 5829	All dimensions and levels shown are approximate		
(MP 09_0216)	t. (+61) 2 9319 4388 e. mail@marks.net.au www.marks.net.au	NSW 2113	Any finishes nominated are indicative only and subject to change		
STAGE 2 & 3	BRIAN MANN 5975 • ANDREW SCARVELIS • MARCO O. ABBONDANZA	e. info@holdmark.com.au www.holdmark.com.au	Articulations shown on the façade are indicative only and are subject to further design development and change Storage allocations and areas are not necessarily shown on the drawings and are subject to change		

TRUE NORTH & KEY PLAN

X

Ν



DA Submission

DRAWING TITLE STAGE 2&3 - LEVEL 1

SCALE : 1 : 200 @B1 DATE : 19th December 2014 PROJECT # 10068-3

Drawing Number DA-23-105/B



----- APPROVED ENVELOPE

DEVELOPMENT	ARCHITECT	CLIENT	NOTES	REVISIONS	Т
DEVELOPMENT			Dimensions - Contractors to check all dimensions on site prior to commencing construction.	Issue Date Description By	
			Do not scale from this drawing. Use given dimensions. Copyright. This document is copyright. All rights reserved.	A 19-DEC-2014 DA Submission AO B 05-JUN-2015 AMENDED DA SUBMISSION AO	
APPLICATION	R O B E R T S O N + M A R K S		Internal layouts shown are indicative only for information purposes and are subject to further design development and change	B 02-2014-2012 MMEMDED DV 208MI22IOM VO	
	EST 1892	2/2-4 GIFFNOCK AV. P: (02) 9889 5540	Window mullions, if shown, are indicative only		
Concept Plan Approval		2/2-4 GIFFNOCK AV, P: (02) 9889 5540 MACQUARIE PARK F: (02) 9888 5829	Louvre panels, if shown, are indicative only		
	Ground Level 11-17 Buckingham St. Surry Hills 2010 Australia	NSW 2113	All dimensions and levels shown are approximate		
(MP 09_0216)	t. (+61) 2 9319 4388 e. mail@marks.net.au www.marks.net.au	N3W 2115	Any finishes nominated are indicative only and subject to change		
	BRIAN MANN 5975 • ANDREW SCARVELIS • MARCO O, ABBONDANZA	e. info@holdmark.com.au www.holdmark.com.au	Articulations shown on the façade are indicative only and are subject to further design development and change		
STAGE 2 & 3		e. motoriolarial c.com.ad www.holdmark.com.ad	Storage allocations and areas are not necessarily shown on the drawings and are subject to change		

TRUE NORTH & KEY PLAN

 \mathcal{N}



DA Submission

DRAWING TITLE STAGE 2&3 - LEVEL 2

SCALE : 1 : 200 @B1 DATE : 19th December 2014 PROJECT # 10068-3

Drawing Number DA-23-106/B



APPROVED ENVELOPE

	ARCHITECT	CLIENT	NOTES	REVISIONS	
DEVELOPMENT			Dimensions - Contractors to check all dimensions on site prior to commencing construction.	Issue Date Description By A 19-DEC-2014 DA Submission AO	
APPLICATION	R O B E R T S O N + M A R K S		Do not scale from this drawing. Use given dimensions. Copyright. This document is copyright. All rights reserved. Internal layouts shown are indicative only for information purposes and are subject to further design development and change	B 05-JUN-2015 AMENDED DA SUBMISSION AO	
	EST 1892	2/2-4 GIFFNOCK AV, P: (02) 9889 5540	Window mullions, if shown, are indicative only		
Concept Plan Approval	Ground Level 11-17 Buckingham St. Surry Hills 2010 Australia	MACQUARIE PARK F: (02) 9889 5340	Louvre panels, if shown, are indicative only All dimensions and levels shown are approximate		
(MP 09_0216)	t. (+61) 2 9319 4388 e. mail@marks.net.au www.marks.net.au	NSW 2113	Any finishes nominated are indicative only and subject to change		
	BRIAN MANN 5975 • ANDREW SCARVELIS • MARCO O. ABBONDANZA	e. info@holdmark.com.au www.holdmark.com.au	Articulations shown on the façade are indicative only and are subject to further design development and change		
STAGE 2 & 3		e. motonoiamark.com.au www.holdmark.com.au	Storage allocations and areas are not necessarily shown on the drawings and are subject to change	1	

TRUE NORTH & KEY PLAN

Ν

 \mathcal{N}

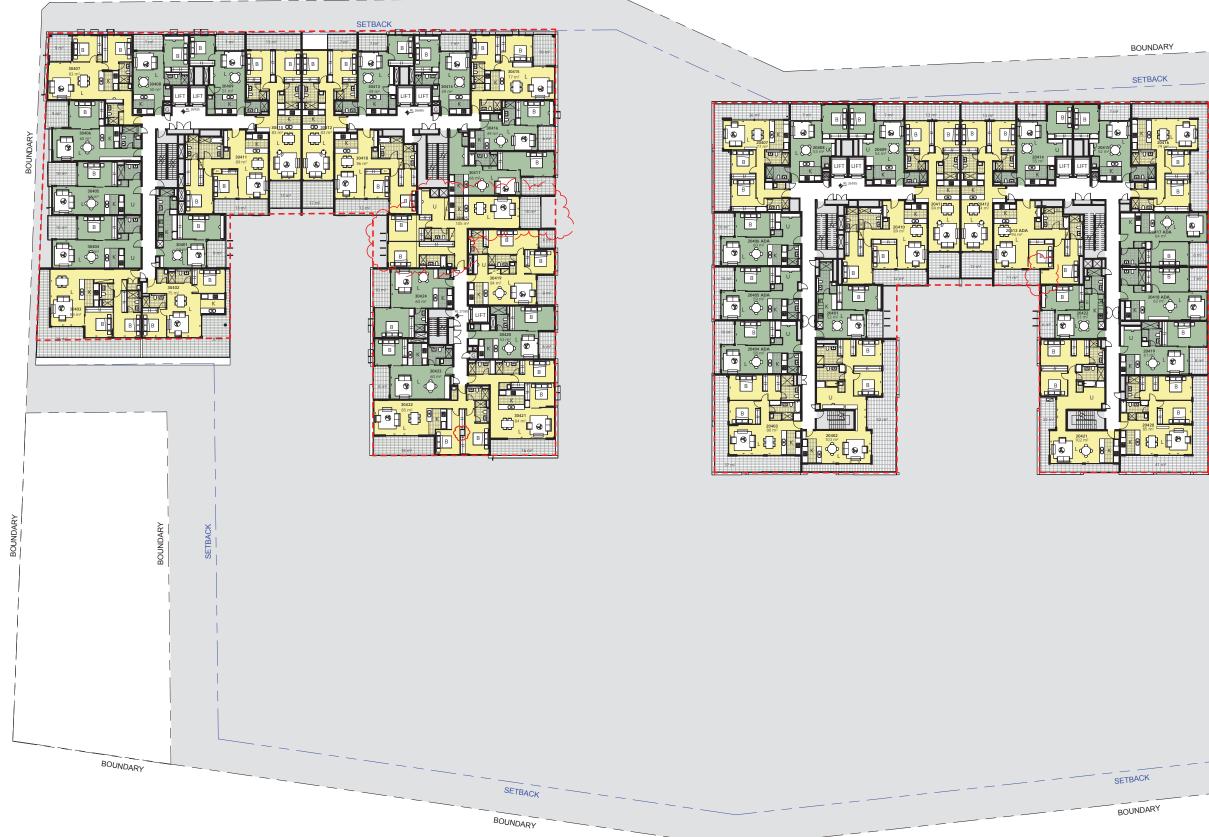


DA Submission

DRAWING TITLE STAGE 2&3 - LEVEL 3

SCALE : 1 : 200 @B1 DATE : 19th December 2014 PROJECT # 10068-3

Drawing Number DA-23-107/B



BOUNDARY

----- APPROVED ENVELOPE



TRUE NORTH & KEY PLAN

Y

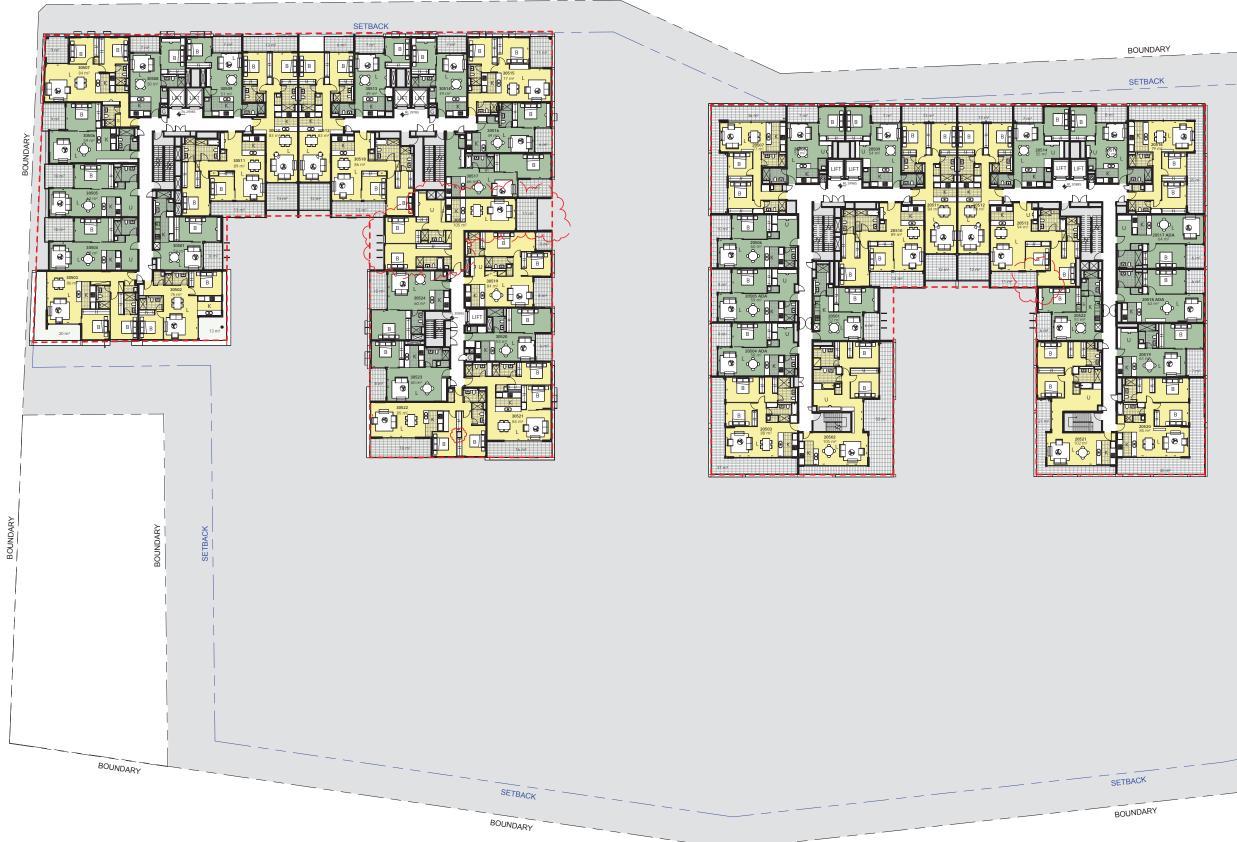


DA Submission

DRAWING TITLE STAGE 2&3 - LEVEL 4

SCALE : 1 : 200 @B1 DATE : 19th December 2014 PROJECT # 10068-3

Drawing Number DA-23-108/B



BOUNDARY

----- APPROVED ENVELOPE

DEVELOPMENT	ARCHITECT	CLIENT	NOTES	REVISIONS	Т
DEVELOPMENT			Dimensions - Contractors to check all dimensions on site prior to commencing construction.	Issue Date Description By	
			Do not scale from this drawing. Use given dimensions. Copyright. This document is copyright. All rights reserved.	A 19-DEC-2014 DA Submission AO B 05-JUN-2015 AMENDED DA SUBMISSION AO	
APPLICATION	R O B E R T S O N + M A R K S		Internal layouts shown are indicative only for information purposes and are subject to further design development and change	B 02-704-5012 WINENDED DY 208MI22ION YO	
	EST 1892	2/2-4 GIFFNOCK AV, P: (02) 9889 5540	Window mullions, if shown, are indicative only		
Concept Plan Approval	a me notice and to serve interestery me	MACQUARIE PARK F: (02) 9889 5540	Louvre panels, if shown, are indicative only		
	Ground Level 11-17 Buckingham St. Surry Hills 2010 Australia	NSW 2113	All dimensions and levels shown are approximate		
(MP 09_0216)	t. (+61) 2 9319 4388 e. mail@marks.net.au www.marks.net.au	N3W 2113	Any finishes nominated are indicative only and subject to change		
	BRIAN MANN 5975 • ANDREW SCARVELIS • MARCO O. ABBONDANZA	e. info@holdmark.com.au www.holdmark.com.au	Articulations shown on the façade are indicative only and are subject to further design development and change		
STAGE 2 & 3		e. motoriolaria k.com.ad www.noidmark.com.ad	Storage allocations and areas are not necessarily shown on the drawings and are subject to change		



TRUE NORTH & KEY PLAN

Ν $\mathbf{\hat{X}}$



DA Submission

DRAWING TITLE STAGE 2&3 - LEVEL 5

SCALE : 1 : 200 @B1 DATE : 19th December 2014 PROJECT # 10068-3

Drawing Number DA-23-109/B



----- APPROVED ENVELOPE

DEVELOPMENT	ARCHITECT	CLIENT	NOTES	REVISIONS	TF
DEVELOPMENT			Dimensions - Contractors to check all dimensions on site prior to commencing construction.	Issue Date Description By	
			Do not scale from this drawing. Use given dimensions. Copyright. This document is copyright. All rights reserved.	A 19-DEC-2014 DA Submission AO B 05-JUN-2015 AMENDED DA SUBMISSION AO	
APPLICATION	R O B E R T S O N + M A R K S		Internal layouts shown are indicative only for information purposes and are subject to further design development and change	B 05-JUN-2015 AMENDED DA SUBMISSION AO	
	EST 1892	2/2-4 GIFFNOCK AV, P: (02) 9889 5540	Window mullions, if shown, are indicative only		
Concept Plan Approval		MACQUARIE PARK F: (02) 9889 5540	Louvre panels, if shown, are indicative only		
	Ground Level 11-17 Buckingham St. Surry Hills 2010 Australia	NSW 2113	All dimensions and levels shown are approximate		
(MP 09_0216)	t. (+61) 2 9319 4388 e. mail@marks.net.au www.marks.net.au	N3W 2115	Any finishes nominated are indicative only and subject to change		
	BRIAN MANN 5975 • ANDREW SCARVELIS • MARCO O. ABBONDANZA	e. info@holdmark.com.au www.holdmark.com.au	Articulations shown on the façade are indicative only and are subject to further design development and change		
STAGE 2 & 3			Storage allocations and areas are not necessarily shown on the drawings and are subject to change		

TRUE NORTH & KEY PLAN

Ν

 \mathbf{X}

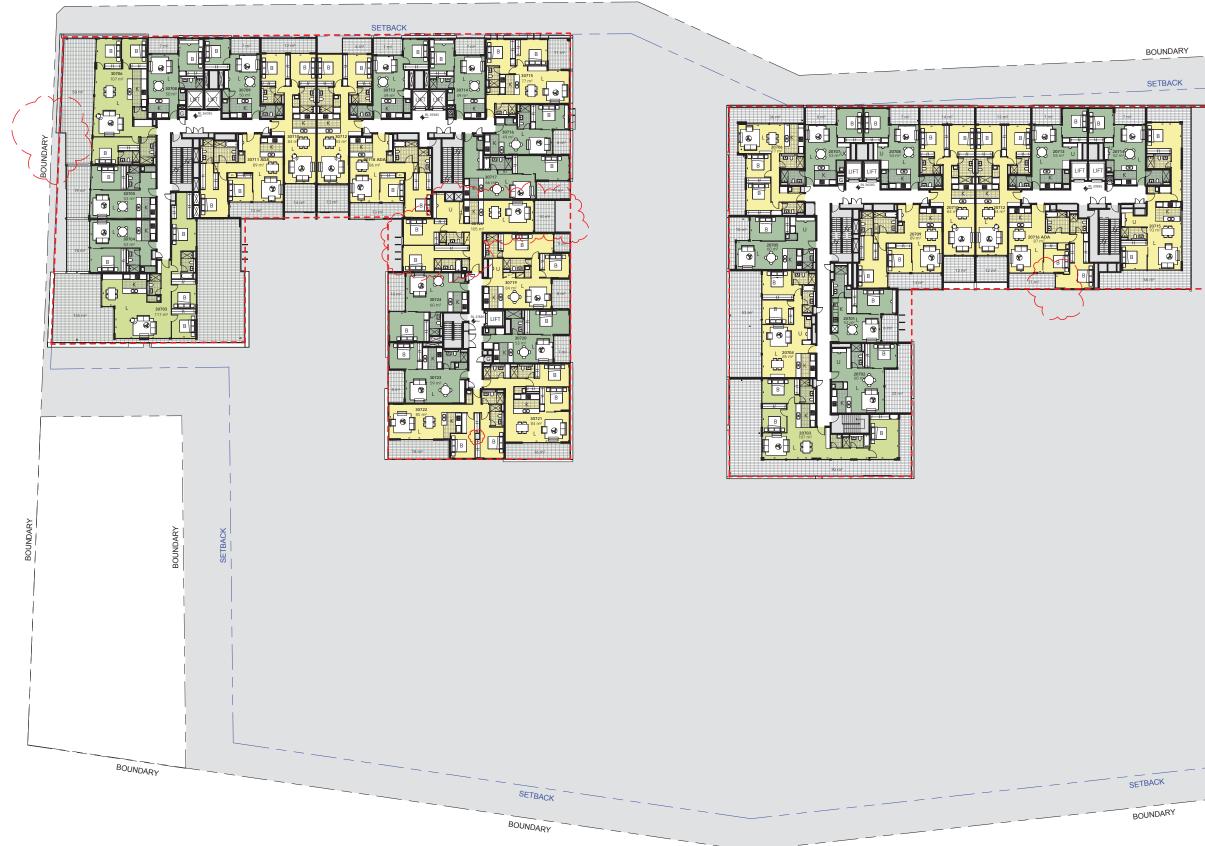


DA Submission

DRAWING TITLE STAGE 2&3 - LEVEL 6

SCALE : 1 : 200 @B1 DATE : 19th December 2014 PROJECT # 10068-3

Drawing Number DA-23-110/B



BOUNDARY

----- APPROVED ENVELOPE



TRUE NORTH & KEY PLAN

Y



DA Submission

DRAWING TITLE STAGE 2&3 - LEVEL 7

SCALE : 1 : 200 @B1 DATE : 19th December 2014 PROJECT # 10068-3

Drawing Number DA-23-111/B



BOUNDARY

APPROVED ENVELOPE





TRUE NORTH & KEY PLAN



DA Submission

DRAWING TITLE STAGE 2&3 - LEVEL 8

SCALE : 1 : 200 @B1 DATE : 19th December 2014 PROJECT # 10068-3

Drawing Number DA-23-112/B

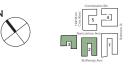


APPROVED ENVELOPE

DEVELOPMENT	ARCHITECT	CLIENT	NOTES	REVISIONS	
DEVELOPMENT			Dimensions - Contractors to check all dimensions on site prior to commencing construction.	Issue Date Description By A 19-DEC-2014 DA Submission AO	
APPLICATION	R O B E R T S O N + M A R K S		Do not scale from this drawing. Use given dimensions. Copyright. This document is copyright. All rights reserved.	B 05-JUN-2015 AMENDED DA SUBMISSION AO	
	EST 1892		Internal layouts shown are indicative only for information purposes and are subject to further design development and change Window mullions, if shown, are indicative only		
Concept Plan Approval		2/2-4 GIFFNOCK AV, P: (02) 9889 5540 MACQUARIE PARK F: (02) 9888 5829	Louvre panels, if shown, are indicative only		
	Ground Level 11-17 Buckingham St. Surry Hills 2010 Australia	NSW 2113	All dimensions and levels shown are approximate		
(MP 09_0216)	t. (+61) 2 9319 4388 e. mail@marks.net.au www.marks.net.au BRIAN MANN 5975 • ANDREW SCARVELIS • MARCO O, ABBONDANZA		Any finishes nominated are indicative only and subject to change Articulations shown on the façade are indicative only and are subject to further design development and change		
STAGE 2 & 3	BRUIT MARK 375 - AROLEN SCALTELS - MARCO C. ABORDARDA	e. info@holdmark.com.au www.holdmark.com.au	Articulations shown on the raçade are indicative only and are subject to further design development and change Storage allocations and areas are not necessarily shown on the drawings and are subject to change		

TRUE NORTH & KEY PLAN

N



DA Submission

DRAWING TITLE STAGE 2&3 - LEVEL 9

SCALE : 1 : 200 @B1 DATE : 19th December 2014 PROJECT # 10068-3

Drawing Number DA-23-113/B



APPROVED ENVELOPE

DEVELOPMENT	ARCHITECT	CLIENT	NOTES	REVISIONS	
DEVELOPMENT			Dimensions - Contractors to check all dimensions on site prior to commencing construction.	Issue Date Description By A 19-DEC-2014 DA Submission AO	
APPLICATION	R O B E R T S O N + M A R K S		Do not scale from this drawing. Use given dimensions. Copyright. This document is copyright. All rights reserved. Internal layouts shown are indicative only for information purposes and are subject to further design development and change	B 05-JUN-2015 AMENDED DA SUBMISSION AO	
	EST 1892		Internal layouts shown are indicative only for information purposes and are subject to further design development and change Window mullions, if shown, are indicative only	l l	
Concept Plan Approval		2/2-4 GIFFNOCK AV, P: (02) 9889 5540 MACQUARIE PARK F: (02) 9888 5829	Louvre panels, if shown, are indicative only		
(MP 09_0216)	Ground Level 11-17 Buckingham St. Surry Hills 2010 Australia t. (+61) 2 9319 4388 e. mail@marks.net.au www.marks.net.au	NSW 2113	All dimensions and levels shown are approximate Any finishes nominated are indicative only and subject to change	l l	
	BRIAN MANN 5975 • ANDREW SCARVELIS • MARCO O. ABBONDANZA		Any minimus nominated are indicative only and subject to change Articulations shown on the façade are indicative only and are subject to further design development and change	l l	
STAGE 2 & 3		e. info@holdmark.com.au www.holdmark.com.au	Storage allocations and areas are not necessarily shown on the drawings and are subject to change	Í.	

BOUNDARY


SETBACK



BOUNDARY

TRUE NORTH & KEY PLAN

N



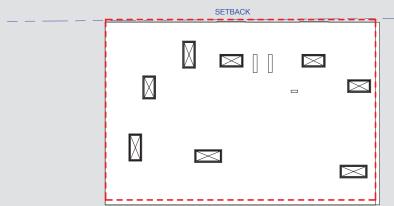
DA Submission

DRAWING TITLE STAGE 2&3 - LEVEL 10

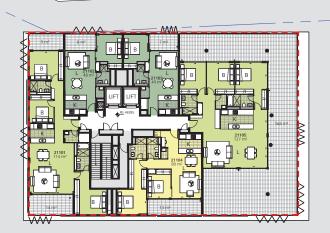
SCALE : 1 : 200 @B1 DATE : 19th December 2014 PROJECT # 10068-3

Drawing Number DA-23-114/B

	BOUNDARY							
_								



BOUNDARY



/	١F	PF	2	2	C)
---	----	----	---	---	---	---



SETBACK

BOUNDARY

BOUNDARY

SETBACK

SETBACK

BOUNDARY

OVED ENVELOPE

TRUE NORTH & KEY PLAN

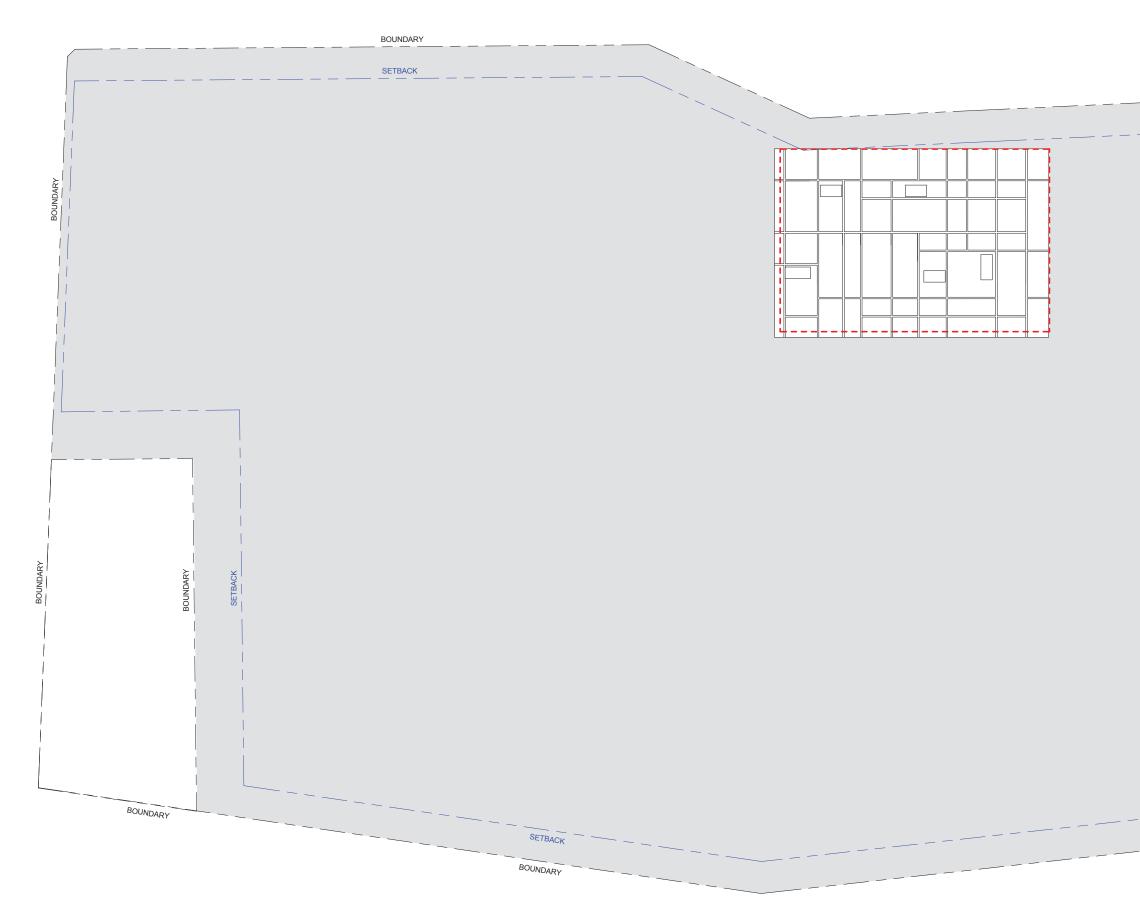


DA Submission

DRAWING TITLE STAGE 2&3 - LEVEL 11

SCALE : 1 : 200 @B1 DATE : 19th December 2014 PROJECT # 10068-3

Drawing Number DA-23-115/B



----- APPROVED ENVELOPE

	ARCHITECT	CLIENT	NOTES	REVISIONS	
DEVELOPMENT			Dimensions - Contractors to check all dimensions on site prior to commencing construction.	Issue Date Description By A 19-DEC-2014 DA Submission AQ	
APPLICATION	R O B E R T S O N + M A R K S		Do not scale from this drawing. Use given dimensions. Copyright. This document is copyright. All rights reserved.	A 19-DEC-2014 DA Submission AO B 05-JUN-2015 AMENDED DA SUBMISSION AO	
	EST 1892		Internal layouts shown are indicative only for information purposes and are subject to further design development and change Window mullions, if shown, are indicative only	l l	
Concept Plan Approval		2/2-4 GIFFNOCK AV, P: (02) 9889 5540 MACQUARIE PARK F: (02) 9888 5829	Louvre panels, if shown, are indicative only	l l	
(MP 09_0216)	Ground Level 11-17 Buckingham St. Surry Hills 2010 Australia t. (+61) 2 9319 4388 e. mail@marks.net.au www.marks.net.au	NSW 2113	All dimensions and levels shown are approximate	Í.	
(///P 09_0210)	BRIAN MANN 5975 • ANDREW SCARVELIS • MARCO O, ABBONDANZA		Any finishes nominated are indicative only and subject to change Articulations shown on the façade are indicative only and are subject to further design development and change	l l	
STAGE 2 & 3		e. info@holdmark.com.au www.holdmark.com.au	Storage allocations and areas are not necessarily shown on the drawings and are subject to change		

BOUNDARY

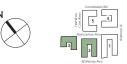
SETBACK

SETBACK

BOUNDARY

TRUE NORTH & KEY PLAN

Ν



DA Submission

DRAWING TITLE STAGE 2&3 - ROOF

SCALE : 1 : 200 @B1 DATE : 19th December 2014 PROJECT # 10068-3

Drawing Number DA-23-116/B

NORTH ELEVATION



CLIENT REVISIONS ARCHITECT NOTES DEVELOPMENT <u>Issue</u> <u>Date</u> A 19-DEC-2014 B 05-JUN-2015 ors to check all dimensions on site prior to By HOLDMARK Dimensions - Contractors to check all dimensions on site prior to commencing construction. Do not scale from this drawing. Use given dimensions. Copyright. This document is copyright. All rights reserved. Internal layouts shown are indicative only for information purposes and are subject to further design development and change Dimensions - Cont DA Submission APPLICATION ROBERTSON+MARKS Concept Plan Approval EST 1892 Window mullions, if shown, are indicative only 2/2-4 GIFFNOCK AV, P: (02) 9889 5540 Louvre panels, if shown, are indicative only Ground Level 11-17 Buckingham St. Surry Hills 2010 Australia t. (+61) 2.9319.4388 e. mail@marks.net.au www.marks.net.au MACOUARIE PARK F: (02) 9888 5829 All dimensions and levels shown are approximate (MP 09_0216) NSW 2113 Any finishes nominated are indicative only and subject to change Articulations shown on the façade are indicative only and are subject to further design development and change Storage allocations and areas are not necessarily shown on the drawings and are subject to change BRIAN MANN 5975 • ANDREW SCARVELIS • MARCO O. ABBONDANZA e. info@holdmark.com.au www.holdmark.com. STAGE 2 & 3

APPROVED ENVELOPE

TRUE NORTH & KEY PLAN



DA Submission

DRAWING TITLE

SCALE : 1 : 200 @B1 DATE : 19th December 2014 PROJECT # 10068-3

Drawing Number DA-23-201/B

EAST ELEVATION



STAGE 2

APPROVED ENVELOPE







DA Submission

DRAWING TITLE EAST ELEVATIONS - 1

SCALE : 1 : 200 @B1 DATE : 19th December 2014 PROJECT # 10068-3

Drawing Number DA-23-202/B

EAST ELEVATION





----- APPROVED ENVELOPE

	ARCHITECT	CLIENT	NOTES	REVISIONS	1
DEVELOPMENT			Dimensions - Contractors to check all dimensions on site prior to commencing construction. Do not scale from this drawing. Use given dimensions. Copyright. This document is copyright. All rights reserved.	Issue Date Description By A 19-DEC-2014 DA Submission AO	
APPLICATION	R O B E R T S O N + M A R K S		Internal layouts shown are indicative only for information purposes and are subject to further design development and change	B 05-JUN-2015 AMENDED DA SUBMISSION AO	
Concept Plan Approval	EST 1892	2/2-4 GIFFNOCK AV, P: (02) 9889 5540	Window mullions, if shown, are indicative only Louvre panels, if shown, are indicative only		
(MP 09_0216)	Ground Level 11-17 Buckingham St Surry Hills 2010 Australia t. (+61) 2 9319 4388 e. mail@marks.net.au www.marks.net.au	MACQUARIE PARK F: (02) 9888 5829 NSW 2113	All dimensions and levels shown are approximate Any finishes nominated are indicative only and subject to change		
STAGE 2 & 3	BRIAN MANN 5975 • ANDREW SCARVELIS • MARCO O. ABBONDANZA	e. info@holdmark.com.au www.holdmark.com.au	Articulations shown on the façade are indicative only and are subject to further design development and change Storage allocations and areas are not necessarily shown on the drawings and are subject to change		

TRUE NORTH & KEY PLAN



DA Submission

DRAWING TITLE EAST ELEVATIONS - 2

SCALE : 1 : 200 @B1 DATE : 19th December 2014 PROJECT # 10068-3

Drawing Number DA-23-203/B

SOUTH ELEVATION



STAGE 3



APPROVED ENVELOPE

TRUE NORTH & KEY PLAN



DA Submission

DRAWING TITLE SOUTH ELEVATIONS

SCALE : 1 : 200 @B1 DATE : 19th December 2014 PROJECT # 10068-3

Drawing Number DA-23-204/B



STAGE 2

----- APPROVED ENVELOPE







DA Submission

DRAWING TITLE WEST ELEVATIONS - 1

SCALE : 1 : 200 @B1 DATE : 19th December 2014 PROJECT # 10068-3

Drawing Number DA-23-205/B





STAGE 3

----- APPROVED ENVELOPE



TRUE NORTH & KEY PLAN

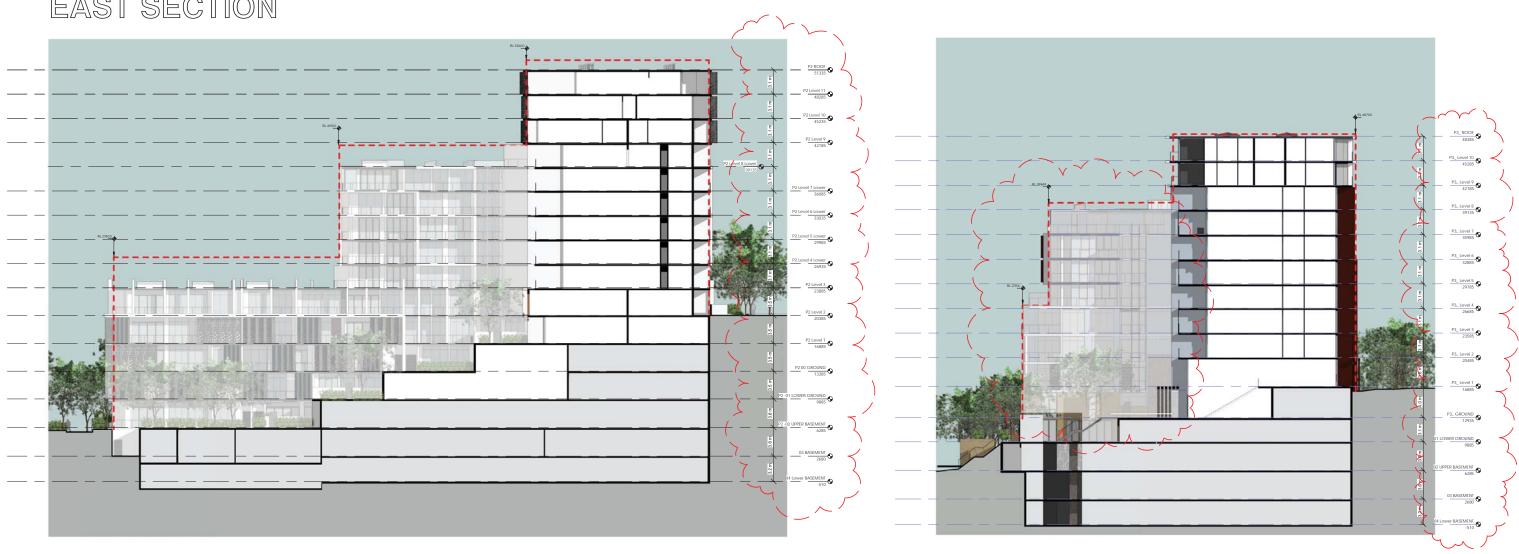


DA Submission

DRAWING TITLE WEST ELEVATIONS - 2

SCALE : 1 : 200 @B1 DATE : 19th December 2014 PROJECT # 10068-3

Drawing Number DA-23-206/B



EAST SECTION

STAGE 2

----- APPROVED ENVELOPE



STAGE 3

TRUE NORTH & KEY PLAN

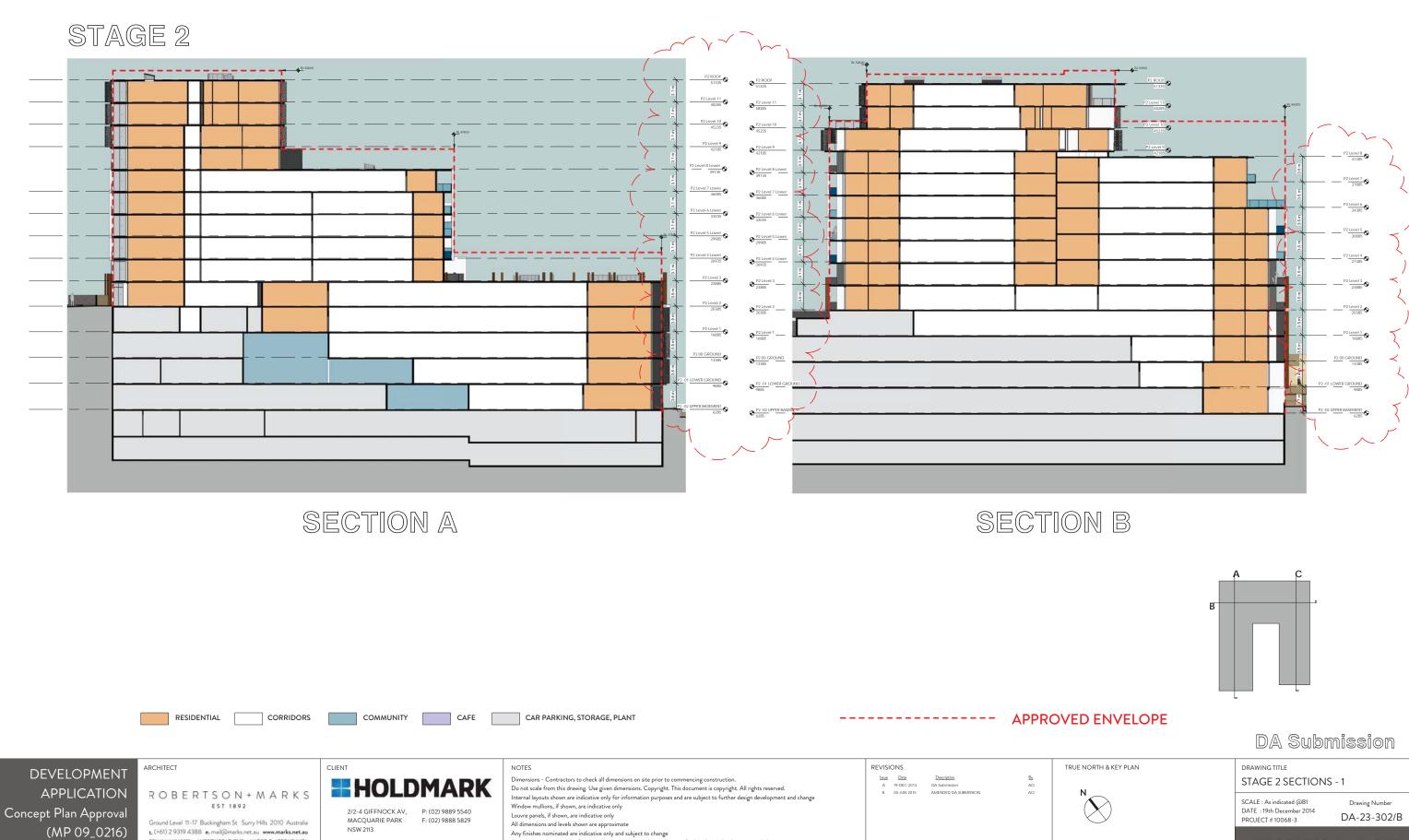


DA Submission

DRAWING TITLE SECTIONS STAGE 2 & 3

SCALE : 1 : 200 @B1 DATE : 19th December 2014 PROJECT # 10068-3

Drawing Number DA-23-301/B

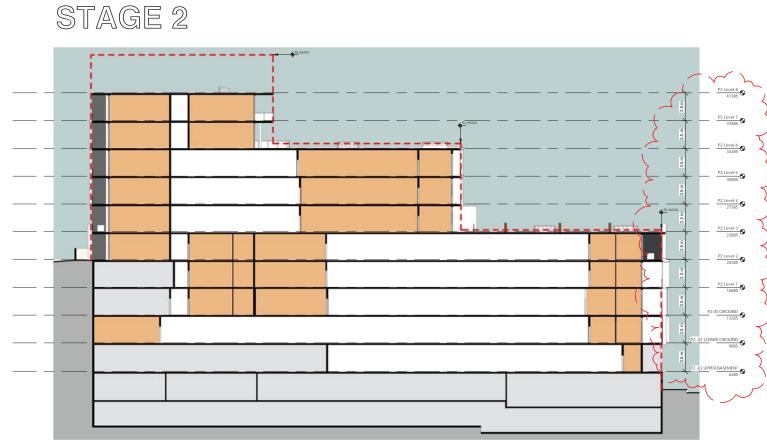


Any finishes nominated are indicative only and subject to change Articulations shown on the façade are indicative only and are subject to further design development and change Storage allocations and areas are not necessarily shown on the drawings and are subject to change

BRIAN MANN 5975 + ANDREW SCARVELIS + MARCO O. ABBONDANZA

STAGE 2 & 3

e. info@holdmark.com.au www.holdmark.com.au



SECTION C



e. info@holdmark.com.au www.holdmark.com.au

Ground Level 11-17 Buckingham St. Surry Hills 2010 Australia t. (+61) 2 9319 4388 e. mail@marks.net.au www.marks.net.au

BRIAN MANN 5975 • ANDREW SCARVELIS • MARCO O. ABBONDANZA

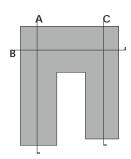
(MP 09_0216)

STAGE 2 & 3

Louvre panels, if shown, are indicative only

All dimensions and levels shown are approximate

Any finishes nominated are indicative only and subject to change Articulations shown on the façade are indicative only and are subject to further design development and change Storage allocations and areas are not necessarily shown on the drawings and are subject to change



TRUE NORTH & KEY PLAN

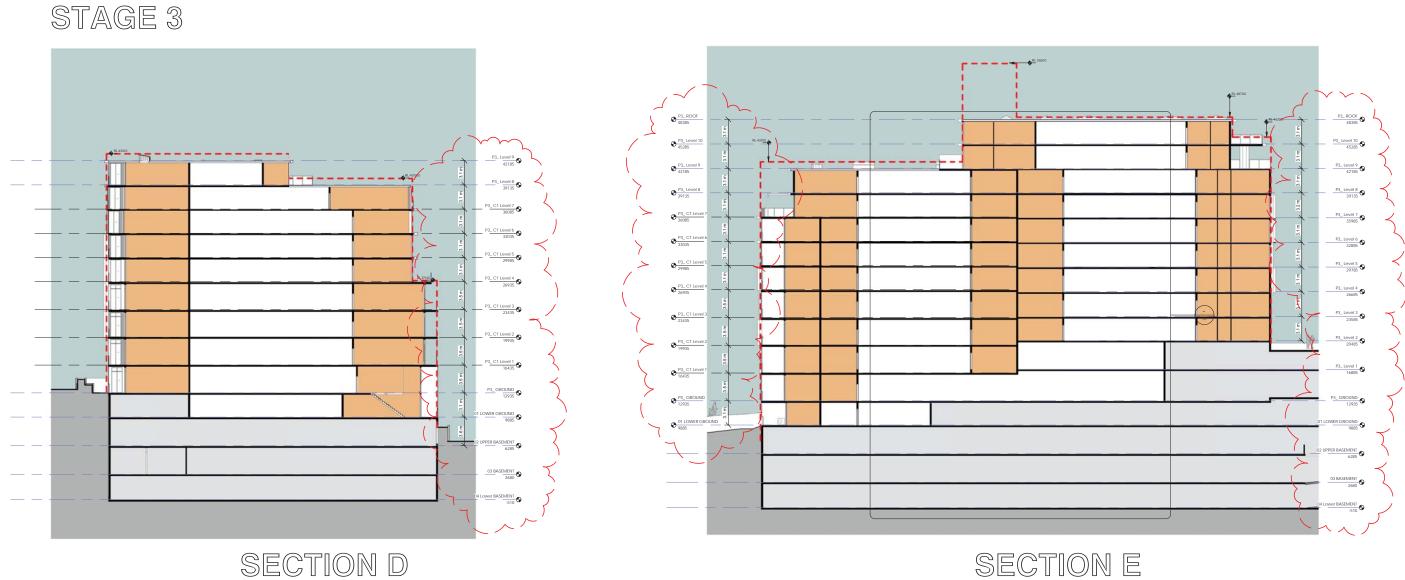


DA Submission

DRAWING TITLE STAGE 2 SECTIONS - 2

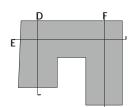
SCALE : As indicated @B1 DATE : 19th December 2014 PROJECT # 10068-3

Drawing Number DA-23-303/B





DEVELOPMENT	ARCHITECT	CLIENT	NOTES	REVISIONS	TR
APPLICATION	R O B E R T S O N + M A R K S		Dimensions - Contractors to check all dimensions on site prior to commencing construction. Do not scale from this drawing. Use given dimensions. Copyright. This document is copyright. All rights reserved.	Issue Date Description By A 19-DEC-2014 DA Submission AO B 05-JUN-2015 AMENDED DA SUBMISSION AO	
	ROBERISON+MARKS	2/2-4 GIFFNOCK AV, P: (02) 9889 5540	Internal layouts shown are indicative only for information purposes and are subject to further design development and change Window mullions, if shown, are indicative only		
Concept Plan Approval	Ground Level 11-17 Buckingham St. Surry Hills 2010 Australia t. (+61) 2 9319 4388 e. mail@marks.net.au www.marks.net.au	MACQUARIE PARK F: (02) 9888 5829 NSW 213	Louvre panels, if shown, are indicative only All dimensions and levels shown are approximate		
(MP 09_0216)	E, (+01) 2 9319 4388 e. mail@imarks.net.au www.marks.net.au BRIAN MANN 5975 • ANDREW SCARVELIS • MARCO O, ABBONDANZA	e. info@holdmark.com.au www.holdmark.com.au	Any finishes nominated are indicative only and subject to change Articulations shown on the façade are indicative only and are subject to further design development and change		
STAGE 2 & 3			Storage allocations and areas are not necessarily shown on the drawings and are subject to change		



TRUE NORTH & KEY PLAN



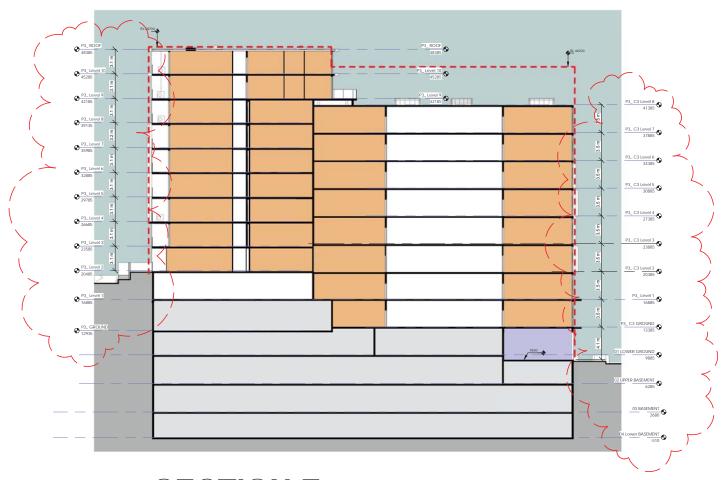
DA Submission

DRAWING TITLE STAGE 3 SECTIONS - 1

SCALE : As indicated @B1 DATE : 19th December 2014 PROJECT # 10068-3

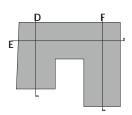
Drawing Number DA-23-304/B





SECTION E





APPROVED ENVELOPE

TRUE NORTH & KEY PLAN



DA Submission

DRAWING TITLE STAGE 3 SECTIONS - 2

SCALE : As indicated @B1 DATE : 03/25/15 PROJECT # 10068-3

Drawing Number DA-23-305/B