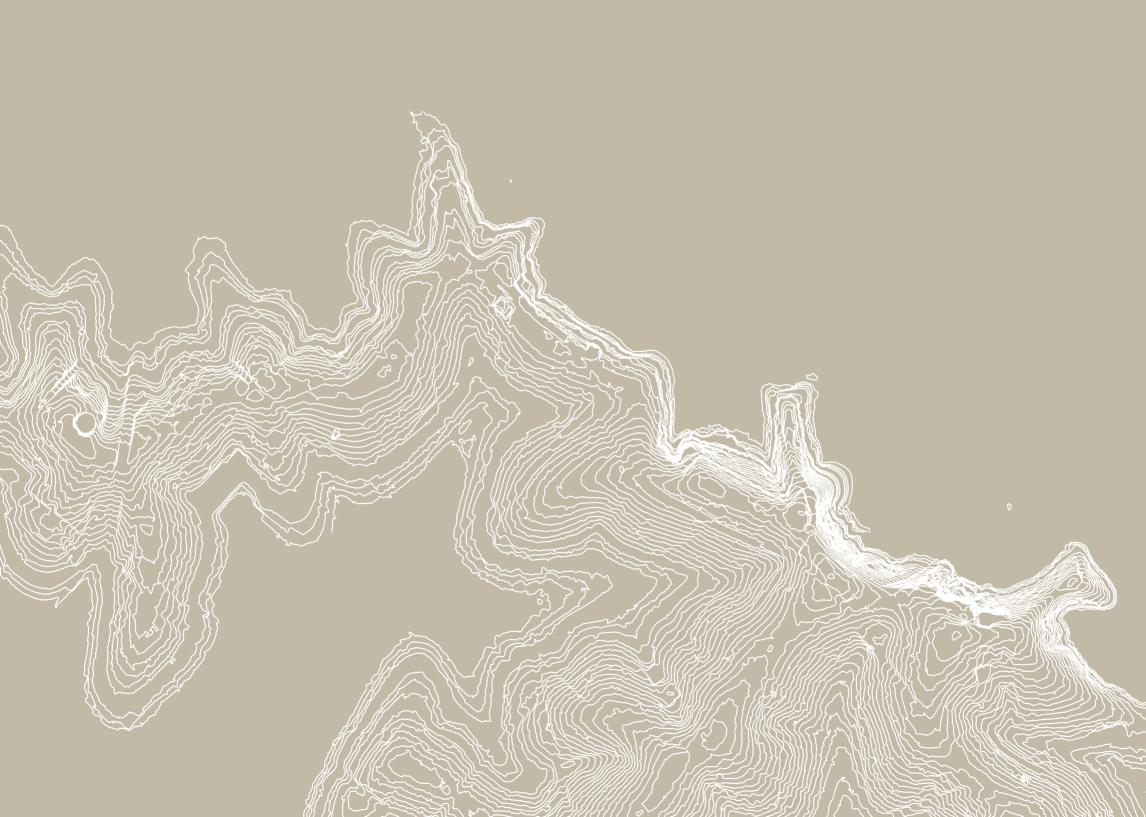


CITY OF RYDEFour Year Delivery Plan 2014-18

Including One Year Operational Plan 2014/2015

Working with our community and partners to provide strategic leadership, effective projects and quality customer services



Contents

Contents Page	3
Introduction: Mayor's Message	4
Our City	5
Our Vision	6
Our Councillors	7
Message from the Acting General Manager	8
Our Mission and Values	9
Community Strategic Plan Overview	10
Outcomes Framework	11
Our Seven Outcomes	12
Related Plans	13
Financial Futures	14
How to read this Delivery Plan	16

Our Four Year Delivery Plan and One Year Operational Plan Overview	17
City of Liveable Neighbourhoods	18
City of Wellbeing	22
City of Prosperity	26
City of Environmental Sensitivity	30
City of Connections	34
City of Harmony and Culture	38
City of Progressive Leadership	42

Projects by Program 2014-2018	46
Reporting on our Progress	102
Corporate Performance Indicators	103
Resourcing our Plan	104
Sharing your thoughts	118
Appendix A: Fees and Charges Schedules	119

Introduction: Mayor's Message



The business plan and budget detailed in this document form the roadmap that the City of Ryde will take over the next four years, to provide the services, programs, infrastructure maintenance schedules and projects which the community has requested.

The One Year Budget (2014/15) is the first year financial support of the Four Year Delivery Plan (2014-18) that details how our City will function and prosper.

Combined with a stronger commitment to stakeholder engagement, the Delivery Plan and Budget all work to meet the expectations of our diverse community as we move towards achieving a sustainable future as set out in our Strategic Community Plan.

The City of Ryde's reputation as a highly desirable place in which to live, work, play and invest, continues to grow and is highlighted by the following key points:

- For residents our pleasant neighbourhoods, parks, playgrounds and sports facilities offer superior amenity.
- Our busy town centres provide outstanding retail, dining and business opportunities.
- Macquarie Park business precinct, is a powerhouse of employment and economic growth, outperforming expectations and is positioned to become NSW's second largest economy (and Australia's ninth) in the next four to five years.

The job of Council is to look at the big picture, to consider the views of the whole community and to make wellinformed, fair decisions.

Over the past twelve months, the Councillors and the Administration have undertaken a vigorous approach to preparing this document to increase transparency and to present the City's services and programs in a clear and understandable format. This approach incorporates sustainability, citizen and stakeholder engagement, improved internal systems, increased productivity and a responsible approach to maintaining our financial position while keeping rates and charges at a consistently reasonable level.

If we are to preserve the future integrity and independence of Ryde, and survive into the future, we have to demonstrate that we are financially responsible and fit to lead our community. In this regard, we undertook a very thorough consultation with ratepayers outlining in detail why we believe it is necessary to secure extra revenue through a special rate variation. The feedback we received from nearly 60 percent of respondents shows that rate payers not only understand Council's financial difficulties in overcoming current funding restrictions, but also support Council's program for a progressive, inclusive future for Ryde. This information is included in this document for your appraisal and feedback.

The actions detailed in this document show that we are committed to delivering high-quality services, maintaining our financial integrity, being open to innovation and working with the community to ensure that we are fit for the future.

I am pleased to present the City of Ryde Four Year Delivery Plan (2014 - 2018) and the One Year Budget (2014/15) and welcome your feedback.

CIr Bill Pickering Mayor - City of Ryde

Our City

The City of Ryde has a rich history with the traditional Aboriginal owners of the land being the Wallumedegal clan of the Dharug people.

Our city is located in Sydney's north-western suburbs 12 kilometres from the Sydney CBD. Set in scenic surrounds between the Parramatta and Lane Cover River, we are connected to other parts of metropolitan Sydney via major road systems, rail, bus and ferry services and bounded by neighbouring councils.

The City of Ryde neighbours Hornsby Shire and the Ku-ring-gai council area in the north, Willoughby City, the Lane Cove River and the Hunters Hill Municipality in the east and Parramatta City in the west. Our city includes 16 suburbs; Chatswood West (part), Denistone, Denistone East, Denistone West, East Ryde, Eastwood (part), Gladesville (part), Macquarie Park, Marsfield, Meadowbank, Melrose Park (part), North Ryde, Putney, Ryde, Tennyson Point and West Ryde.

We encompass a total land area of about 40 square kilometres, including waterways and parklands, within this sits the Macquarie Park Corridor, our specialist centre Macquarie Park, four town centres and 29 neighbourhood centres, Macquarie University, Ryde and Meadowbank Colleges of TAFE, which enrol 13,000 students each year, over 33,000 businesses, five public libraries, 24 primary schools, five high schools and five hospitals.

Global, national and metropolitan trends and issues present both opportunities and challenges in the way that communities, such as the City of Ryde, are planned and supported. The City of Ryde is an integrated and integral major centre of Sydney and faces the same challenges as detailed in the Sydney 2036 Metropolitan Plan. Our city is part of an ever changing dynamic global market, and our economic development, particularly the Macquarie Park Corridor, contributes significantly to New South Wales' Global Economic Corridor.

Our Vision

Our vision will respond to and deliver on the aspirations of our community.

City of Ryde:

The place to be for lifestyle and opportunity @ your doorstep.

Our Councillors

East Ward



Clr Craig Chung Locked Bag 2069 North Ryde NSW 1670 Tel: 0412 605 597 cchung@ryde.nsw.gov.au First Elected 2012



Clr Roy Maggio, Deputy Mayor Locked Bag 2069 North Ryde NSW 1670 Tel: 0418 299 347 rmaggio@ryde.nsw.gov.au First Elected 2008



CIr Ivan Petch - Resigned 1 December 2014 3 Jetty Road, Putney NSW 2112 Tel: 9809 1847 ivanp@ryde.nsw.gov.au 1977-1987 and 1995 to present



Clr George Simon PO Box 1020 Meadowbank NSW 2114 Tel: 0468 478 086 gsimon@ryde.nsw.gov.au First Elected 2012

Central Ward



Clr Denise Pendleton Locked Bag 2069 North Ryde NSW 1670 Tel: 9877 6658 dpendleton@ryde.nsw.gov.au First Elected 2012



CIr Bill Pickering, Mayor PO Box 460, Gladesville NSW 1675 Tel: 0404 074 299 bpickering@ryde.nsw.gov.au First Elected 2008



Clr Jeff Salvestro-Martin PO Box 4104 Denistone East NSW 2112 Tel: 0413 043 423 salvestro-martin@ryde.nsw.gov.au First Elected 2008



CIr Sarkis Yedelian OAM PO Box 631 Gladesville NSW 2111 Tel: 0412 048 330 sarkis@yedelian.com First Elected 2004

West Ward



CIr Artin Etmekdjian Locked Bag 2069 North Ryde NSW 1670 Tel: 9952 8332 artine@ryde.nsw.gov.au First Elected 2008



Cir Jerome Laxale PO Box 4187 Denistone East NSW 2112 Tel: 0426 273 289 jlaxale@ryde.nsw.gov.au First Elected 2012



Clr Justin Li Locked Bag 2069 North Ryde NSW 1670 Tel: 0412 614 174 jli@ryde.nsw.gov.au First Elected 2008



Clr Terry Perram
12 Clanwilliam Street
Eastwood NSW 2122
Tel: 9874 7904
tperram@ryde.nsw.gov.au
First Elected 1987

Message from the Acting General Manager

The re-exhibition of this document for public comment was brought about by a resolution of Council to consider applying for a special 7% Rate Variation to the Independent Pricing and Regulatory Tribunal (IPART), the government body that controls annual rate increases. This decision was based on feedback from the community that they supported Council's proposition to overcome a long-term funding shortfall that has resulted in an ever increasing infrastructure maintenance backlog. How this additional income would be utilised to resource key components of the Delivery Plan is outlined on in our Outcome and Program sections from page 17 onwards.

The Delivery Plan is one of Council's most important publications as it details to our community our major activities, services and projects planned to be delivered over the next four years, including our budget for the coming 12 months.

The Operational Plan for 2014/2015 provides a detailed budget and directly addresses the strategic imperatives of Council through the identification of projects, programs and activities that Council will undertake next financial year.

One of Council's strategic objectives is to work towards the achievement of the long term financial sustainability of the City of Ryde. Last year TCorp (NSW Treasury Corporation) prepared an independent report about the short and long term financial viability of all local Councils. This report identified The City of Ryde's TCorp Financial Sustainability Rating as 'Sound' meaning we have an adequate capacity to meet our financial commitments in the short, medium and long term. However, our TCorp Outlook Rating was 'Negative' meaning there is the potential for deterioration in our capacity to meet financial commitments into the future.

Consequently, Council has worked tirelessly over the last 12 months in improving its operational result by reducing costs and understanding the requirements and condition of its existing infrastructure. As part of this process there have been budget reductions across Council, which are reflected in this Delivery Plan.

Whilst these reductions will assist Council in reducing its operating result (deficit), it will not enable Council to change its forecast in its Long Term Financial Plan of projected Operating Result Deficits (before capital). Council is considering its options in how to improve its long term financial position, that includes the important consideration of Council initiating consultation with its community about all options going forward, in order to secure our City's long term financial sustainability. In this process, Council will need to increase its revenue, if it is to continue delivering quality services, infrastructure and programs to our City.

Whilst we are focussing on increasing financial efficiencies and identifying opportunities for further savings and increasing revenue, it does not detract our organisation from delivering critical services and infrastructure to our community.

I am therefore pleased to highlight the following focus areas for 2014/15 that are detailed in our budget;

Centres and Neighbourhoods Program:

Five major projects will be undertaken in Macquarie Park with the majority of the funding coming from the Macquarie Park Special Levy. It is also anticipated that there will be a Town Centre renewal undertaken in 2014/15 with funding from Section 94 developer contributions.



Community and Cultural Program:

We will continue our ongoing commitment to funding our Community Garden and Nursery. Community Gardens create partnerships with local residents and encourage more people to lead healthy and active lives locally, instilling a strong sense of neighbourhood identity and environmental awareness. Also funding for 'Ryde Remembers' to mark the Centenary of ANZAC and Commemoration of World War 1, will give all locals the opportunity to reflect, remember and honour the service and sacrifice of Australian local heroes.

Customer and Community Services Program:

We will continue to upgrade our web content management system to improve our website performance, accessibility and provide a better user experience for this key communication tool between the Council and the community.

Council also recently approved a new Communications and Engagement Strategy which outlines a range of significant initiatives to assist Council in continuing to strive for excellence in how we communicate and engage with our community.

Economic Development Program:

Council believes strongly in providing support for local businesses and jobs and continues to implement a number of initiatives that are driven through Council's Economic Development Plan. These include an Online Directory, Website, Business Newsletter, Business Awards, Business Surveys, Employment Programs and Small Business Development Programs. Council is currently revising the five year Economic Development Plan (now in its fourth year) to further refine our strategic focus for businesses.



Foreshore Program:

Council continues to provide funding to repair and prevent erosion of the riverbanks and damage to our local foreshore infrastructure.

Land Use Planning Program:

Council has initiated a partnership between Macquarie Park enterprises to support businesses in Macquarie Park and North Ryde, called the Transport Management Association for Macquarie Park and North Ryde. This pilot association is jointly funded by the State Government, the business community and City of Ryde in order to support transport and access related issues for business in both the Macquarie Park and North Ryde area.

Library Network Program:

Council has continued its support and funding for Library services for the City of Ryde community. Council also supports the Hunters Hill community through the City of Ryde's Joint Library Agreement with Hunters Hill Council. Key priorities include new books and extending out catalogue of digital resources.

Open Space Sport and Recreation Program:

Over the next four years, \$12million will be spent on open space, sport and recreation facilities for our key projects that include the renewal and upgrade of sportsfields, the installation of a new synthetic surface at ELS Hall Park, ongoing playground construction and renewal and the implementation of the 'Active in Ryde' program.

Road, Paths & Cycleways Programs:

Council will continue to invest in the renewal and expansion of our Roads, Paths and Cycleways programs over the next four years. One of our key challenges is to increase the ongoing funding for Council's existing Infrastructure Renewal Works which will support the essential upkeep of this vital infrastructure.

Risk Management Program:

The City of Ryde has been proactive in having in place a strong and rigorous Governance framework across

the organisation. However, as a result of the recent ICAC inquiry, Council has endorsed further work to be undertaken to enhance its corruption prevention system in 2014/15 along with the automation of the procurement process and introduction of electronic incident reporting for WH&S.

These programs represent a brief snapshot of the key highlights of our Delivery Plan and Operational Plan for the next 12 months and beyond. Our program is targeted to deliver what you, our community, have told us in your feedback.

It is a privilege to present our Delivery Plan for 2014-2018 to our community for comment and I encourage and invite you to provide your comments on our Plan. Our Council, Councillors and Staff are fully committed to deliver high quality outcomes for our City, supported by excellence in our customer service delivery.

We look forward to your feedback.

Dominic Johnson

Acting General Manager - City of Ryde

Our Mission

Our mission is Council's response and commitment to deliver on our vision.

To work with our community and partners to provide strategic leadership, effective projects and quality customer services.

Our Values [STEP]

Safety
We are committed to preventing injury to

Teamwork We work together with respect and support

Ethics
We are honest, responsible and accountable for our actions

Professionalism
We deliver effective services to the community with consistent decision making

Community Strategic Plan

Our Community Strategic Plan is our long term strategy for our whole community. It aims to ensure that the City of Ryde lives up to the aspirations of our community, while meeting the challenges of the future. In doing so, our city will be recognised by residents and investors as the place to be, where lifestyle and opportunities are available close to where people live, work and play.

The strategic plan is our community's plan and collates and articulates the hopes and concerns of our people, and brings these sentiments together into seven key outcomes for our city. These outcomes summarise the aspirations of our community, and are supported with goals and strategies to show how together we, in partnership with others, plan to meet them.

As we progress on this journey we will continue to engage with stakeholders and key partners to ensure a holistic approach is delivered over time across the not for profit, government, business and private sectors.

Our community has clearly said that they wish to maintain many aspects of the lifestyle that the City of Ryde offers

them. The strategic plan endeavours to get the balance right between the challenges of growth, change and opportunity, while maintaining our lifestyle. It encourages us all to optimise the benefits of living in the City of Ryde, including our enviable location, our green outdoor spaces and our varied local neighbourhoods, as we aspire to create a welcoming sense of place for all.

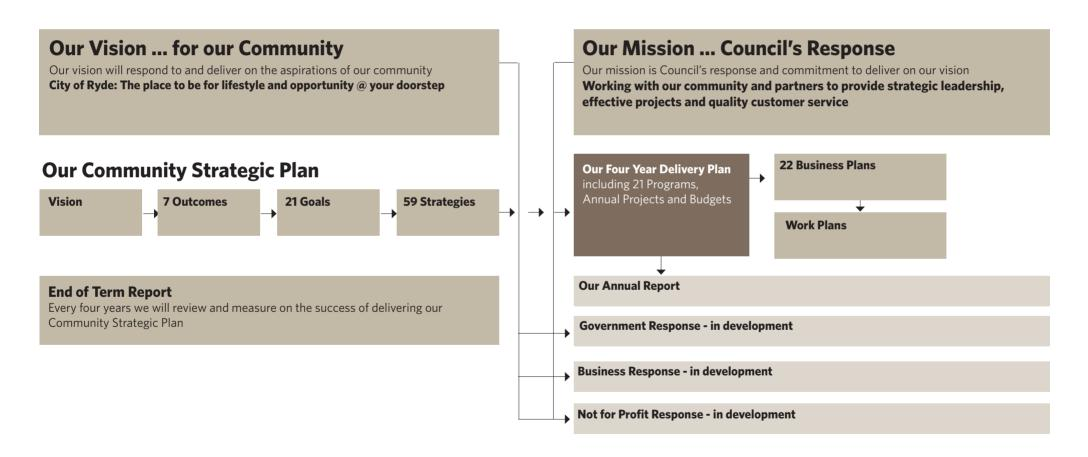
Our plan will also optimise the dynamic growth of the Macquarie Park Corridor, our town centres, our educational establishments and our retail developments, such as Top Ryde, to provide employment opportunities at our doorstep, and reduce the distance we need to travel to work.

Our approach will foster and encourage a more efficient organisation, with new approaches to community engagement, greater participation in local governance and community life. It also promotes sustainable living, communities that support each other and celebrate cultural diversity, and optimise opportunities to share the benefits of a strong local economy with the needs of our residents, investors, students and workers.



Outcome Framework

How our suite of documents will work together to deliver our vision and mission.



Outcome: **A City Of Liveable Neighbourhoods**

A range of wellplanned clean and safe neighbourhoods. and public spaces. designed with a strong sense of identity and place.

Outcome: A City Of Wellbeing

A healthy and safe community, with all supported throughout their life by services. facilities and people.

Outcome: A City Of Prosperity

Creating urban centres which champion business, innovation and technology to stimulate economic growth and local jobs.

Outcome: A City Of Environmental **Sensitivity**

Working together as a community to protect and enhance our natural and built environments for the future.

Outcome: **A City Of Connections**

Access and connection to, from and within the City of Ryde. Providing safe, reliable and affordable public and private travel, transport and communication infrastructure.

Outcome: A City Of Harmony And Culture

A welcoming and diverse community. celebrating our similarities and differences, in a vibrant city of culture and learning.

Outcome: **A City Of Progressive** Leadership

A well led and managed city, supported by ethical organisations which deliver projects and services to the community by listening, advocating and responding to their needs.

Goal One

Goal Two

Goal Three

All residents enjoy living in clean, safe. friendly and vibrant neighbourhoods.

Goal One

Our residents are encouraged and supported to live healthy and active

lives.

Goal Two

Our community All residents feel has a strong sense supported and cared of identity in their for in their community neighbourhoods and through the provision are actively engaged in of ample services and facilities. shaping them.

Goal Three

Our neighbourhoods Residents feel secure thrive and grow and included in an through sustainable environment where design and planning they can connect that reflects socially and are community needs. supported by their neighbours.

Goal One

Our community and businesses across the city flourish and prosper in an environment of innovation, progression and economic growth.

Goal Two

Our city is welldesigned and planned to encourage new investment, local jobs and business opportunities.

Goal Three

Macquarie Park is recognised globally and locally as an innovative education and technology hub.

Goal One

Our residents. businesses and visitors collaborate in the protection and enhancement of the natural environment.

Goal Two

To encourage and enable all our residents to live a more environmentally sensitive life.

Goal Three

As we grow, we protect and enhance the natural and built environments for future enjoyment and manage any impacts of climate change.

Goal One

Our residents, visitors and workers are able to easily and safely travel on public transport to, from and within the City of Rvde.

Goal Two

Our community has the option to safely and conveniently drive. park, cycle or walk around their city.

Goal Three

Our residents. visitors, workers and businesses are able to communicate locally and globally.

Goal One

Our residents are proud of their diverse community, celebrating their similarities and differences.

Goal One

Our city is well led and managed.

Goal Two

People living in and visiting our city have access to an inclusive and diverse range of vibrant community and cultural places and spaces.

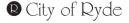
Goal Two

The City of Ryde will deliver value for money services for our community and our customers.

Goal Three Goal Three

Our community is able to learn and grow through a wealth of art, culture and lifelong learning opportunities.

Our residents trust their Council, feel well informed, heard. valued and involved in the future of their city.



Related Plans

Our planning is also affected by regional considerations and wider state, national and global influences.

The NSW State Government released its Northern Sydney Regional Action Plan (NS RAP) on 21 December 2012. The Plan outlines the Government's infrastructure delivery and reform priorities for Northern Sydney and aligns with the Government's 10 year plan, 'NSW 2021'.

The Northern Sydney Regional Action Plan relates to the Northern Sydney Regional Organisation of Councils (NSROC), which includes City of Ryde. We work with relevant departments and agencies of the state and federal governments and neighbouring councils, on our overlapping responsibilities. Within NSROC we deal with common issues, such as planning, environment, transport and sustainability.

Identified below are projects and issues which have specific interest for City of Ryde:

- Develop option for rapid transit connection between Parramatta and Epping or Macquarie Park (NS RAP priority 1)
- Complete the M2 widening and access ramps into Macquarie Park (NS RAP priority 1)
- Identify and coordinate interchange upgrades e.g. Herring Road (NS RAP priority 1)
- Investigate the feasibility of redeveloping the Ivanhoe Place Estate in Macquarie Park (NS RAP priority 2)
- Implement Crime Prevention Strategies e.g. City of Ryde Crime Prevention Plan (NS RAP priority 3)
- Finalise planning controls for Macquarie Park Corridor (NS RAP priority 5)

The National Disability Strategy (NDS) is a ten year national plan (2010-2020) for improving the life experiences of Australians with disability, their families and carers.

It seeks to foster an inclusive society that enables people with disability to fulfil their potential as equal citizens. It was endorsed by the Council of Australian Governments in February 2011.

The NDS focuses on six policy areas that require a whole-of-government, whole-of-life approach to disability planning and service delivery. The six policy areas are:

- 1. Inclusive and accessible communities
- 2. Rights protection, justice and legislation
- 3. Economic security
- 4. Personal and community support
- 5. Learning and skills
- 6. Health and wellbeing

The NSW plan focuses on improving access to mainstream services so people with disability can enjoy equal rights and opportunities including access to education, entertainment, health, recreation, transport and housing.

On 8 October 2013, Council endorsed the recommendations, resourcing framework and timeframe as outlined in the National Disability Strategy Implementation Plan report to implement the prioritised key actions required for Council in implementing the NSW National Disability Strategy NSW Implementation Plan 2012-2014.

Identified below are recommendations for Council:

- 1. Development of the 4 year Delivery Plan 2014-2018 and Operational Plan 2014/15 project related to NDS can be included in the plans for the next four years.
- 2. Council's community buildings and amenities are increasingly and progressively more accessible and meet the required standards.

- 3. Council's sportsgrounds and amenities are increasingly and progressively more accessible and meet the required standards in order to encourage people with disability to participate in mainstream sports events.
- 4. Council's services and corporate responsibilities are progressively more inclusive.
- 5. Council's community events are accessible and promoted as assessable.
- 6. Ensure web-based sports directory, community information directory and events calendar are up to date and accessible for people with disability.
- 7. Deliver home modification and maintenance services to people with disability in partnership with Housing NSW.
- 8. Connect and facilitate participation of artists with disability into the mainstream arts sector activities.
- 9. Develop a three year strategic plan for "Active in Ryde" program which includes implementation of disability specific "Active in Ryde" program by 2016.
- 10. Accessibility for people in wheelchair could be a scope within the Civic Centre renewal and upgrade project.
- 11. Ensure Council identifies suitable work and establishes itself as an employer for people with disability in the long term workforce plan.
- 12. Establish links with local disability employment agencies to:
- Increase the organisations' knowledge about requirements to accommodate people with disability in Council's workforce and build Council's capacity to develop strategies to improve employment outcomes for people with a disability.
- To give priority to workforce strategies relating to increasing the workforce participation by people with disability in Council's workforce plan.



Financial Futures

Councillors and Council staff have been working together extensively over the past 12 months reviewing the financial future of the City of Ryde and have been taken through a number of workshops relating to addressing Council's long term financial position.

This process has involved careful and detailed consideration of Council's services and assets, identifying cost savings where possible.

Like many other Council's across NSW, securing the City of Ryde's long term financial position, The City of Ryde has had to consider the possibility of a rates increase. Council has balanced its budget for many years, however the rates revenue is not adequate to keep pace with the increased cost of maintaining and renewing its assets such as buildings, libraries, parks, sportsgrounds and open areas or our infrastructure such as roads, footpaths, cycleways, seawalls and drainage, to a satisfactory standard.

Realised Efficiencies

In line with a proposed increase, Council has also worked extensively over the last 18months to secure \$2.5 million worth of efficiencies both savings and additional revenue across the business. It is anticipated that a further \$0.5 million will be realised over the next 12 months. These efficiencies are highlighted in the table below.

Reduction in Expenses	\$m
Salaries and Wages	1.500
Other Expenses	0.447
Subtotal	1.947
Additional Revenue	\$m
Advertising Sign Income	0.400
Increase of 5% in general fees and charges 2015/2016	0.120
Increase in rent / community licences	0.060
Subtotal	0.580
Total	\$2.527

The options that have been presented to the community in consideration of a proposed Special Rate Variation (SRV) are:

Option A: DECLINE IN SERVICES

Approximate 3% rate peg increase

Option A would be no additional rate increase for the next 4 years, commencing 2015/16 other than the estimated rate peg increase of 3% each year. This would mean no additional investment in local infrastructure or facilities and would therefore lead to a reduction in service levels and possible cuts in services.

Rate pegging is an ongoing, permanent increase in rates and over the four years of the proposed SRV period, ending in 2018/2019, the cumulative estimated rate pegging amount will be 12.6% (\$133.58)

OPTION B: MAINTAIN SERVICES

Approximate 7% increase (including rate peg)

Option B would be an average annual 7% rate increase for the next 4 years, commencing 2015/16 (including the rate peg increase of around 3%) to maintain services at their current level, and provide additional money for renewing the City's infrastructure. It would be sufficient to undertake the rquired maintenance needed, and to renew all assets that are rated as 'Condition 5' and some assets that are in 'Condition 4.'

The 7% increase over four years, commencing 1 July 2015, is porposed to be an ongoing permanent increase with a cumulative gross increase of 31.1%, over the four years ending in 2018/2019, with a net 18.5% increase more than Option A (rate pegging only).

It should be noted that this increase varies depending on the valuation of individual ratepayer properties (as detailed in Council's SRV brochure). The average residential dwelling ratepayer will experience a 28.7% (\$305.35) cumulative increase over the four year period, which results in a net increase of 16.1% (\$171.77) over the four years, after allowing for the 12.6% (\$133.58) of Option A (rate pegging only).

This is Council's preferred option.

OPTION C: UPGRADE SERVICES

Approximate 12% increase (including rate peg)

Option C would be an average annual 12% rate increase for the next 4 years, commencing 2015/16 (including the rate peg increase of around 3%) to maintain services at their current level and provide further money for renewing the City's infrastructure. It would be sufficient to undertake the required maintenance needed, and to renew all assets that are rated as 'Condition 5' and most assets that are in 'Condition 4'.

The 12% increase over four years, commencing 1 July 2015, is proposed to be an ongoing permanent increase with a cumulative gross increase of 57.4% over the four years ending in 2018/2019, with a net 44.8% more than Option A (rate pegging only).

It should be noted that this increase varies depending on the valuation of individual ratepayer properties (as detailed in Council's SRV brochure). The average residential dwelling ratepayer will experience a 64.4% (\$684.96) increase over the four year period, which results in a net increase of 51.8% (\$551.38) over the next four years, after allowing for the 12.6% (\$133.58) of Option A (rate pegging only).

Community consultation

Prior to making any decision about whether Council should apply for an increase, an extensive community engagement program was undertaken to ensure that all community members were made aware of the options Council was considering, the reasons why the proposal is necessary for consideration and to ensure that all community members have a variety of ways to provide their feedback. The 8 week consultation strategy included:

 12 page information brochure posted directly to over 30,000 residental rate payers.



Financial Futures

- Soft copies of the brochure emailed to over 200 real estate agents for distribution to non-residental rate payer (which totals approximately 5,000 properties)
- The brochure was also translated into the City's top five languages
- A dedicated website was developed that included an online Q&A portal for people to submit any questions about the information they'd received
- A specific 'hotline' that people would be put through to should they call council with any queries.
- 3 town hall community meetings, where the proposed SRV options were presented and workshopped with the community.
- 16 information booths around the LGA during the 8 week period, including railway stations, ferry stops, libraries, shopping centres and sporting fields.
- Community members were encouraged to provide their feedback and were given a broad range of options to provide this, including:
 - Returning a reply paid postcard
 - Online voting through the dedicated portal
 - Contacting customer service to register votes over the phone
 - Voting at the workshops or information booths

A telephone survey was also undertaken of 655 residents to seek additional feedback from the community.

Community Feedback:

Council was extremely pleased that over 2,400 community members provided their feedback on this important issue.

The votes registered online, via post and also through the telephone survey were considered and with the following results:

Option A: Supporting no increase at all in the rates over and above the rate peg 42.3% community support

Option B: Supporting either a 7% or 12% increase, inclusive of the rate peg 57.7% community support

The IPART application

After considering the efficiency savings and the community feedback, Council resolved on 11th November 2014 to advise IPART of its intention to apply for a 7% increase (including the rate peg) SRV for four years.

The intent is for the increase to address the works detailed in the table on the right over the next four years.

The cost of these works can be seen listed out further in the document, under each program that they exist, however this is a summary of the costs.

Next Steps

Council has notified IPART of its intention to apply for an increase next year. The final application is due in Feburary 2015 and Council will be made aware of the outcome of the application by June next year.

Council is placing this revised Delivery Plan on exhibition for public comment and will be reporting the resultes of the public exhibition and community feedback to councils' meeting on the 10th Feburary 2015.

If Council is successful in achieving this increase, the increase will apply from 1 July 2015.

Council feels confident that the minimal increase will have a very positive impact on Council ability to maintain and sustain its financial future.

7% increase (including the rate peg)

Roads

Resurface 130 street blocks

Reconstruct 32 street blocks

Reconstruct 1.5km of bus routes

Patch approximately 16,000km of failed sections of road

Kerb and Gutter

Replace when street block roads are reconstructed, plus an additional 4km of kerb and gutter

Footpath

Replace over 11,000 m2 over 500 locations across the city

Other Road Infrastructure

Maintenance and repair of minor damage and wear, plus the replacement of some of the roadside furniture including rusting guard rails and fencing in 20 locations across the city.

Stormwater

Replace 25 sections of stormwater drain where condition and overflows are a problem plus replace an extra 500m of older trunk drains and damaged sections

Playing Fields

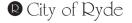
Renewal of turf at most of the City's sporting grounds to cope with wear and tear as well as major refurbishment (including irrigation) at 2 fields within the City

Playground Equipment

Replace an extra 10 playgrounds from the 106 total playgrounds in the City

Community Buildings and Halls

Renew the external building components (roofs, windows etc) and structural maintence to 1 or 3 larger buildings.



How to read this Delivery Plan

The following sections of our Revised Four Year Delivery Plan 2014-2018 including our One Year Operational Plan 2014/2015, will highlight how each of the seven outcomes identified in our Community Strategic Plan will be supported by a number of council programs, which bring together a number of activities and projects, over the next four years to deliver on our outcomes and goals to our community.

Our projects are specific activities which are to be delivered over a set period of time to meet our Community's vision. These are supported by Council's base budget, which forms part of our operating costs, including our people and our maintenance and other contracts, to deliver all our council services provided by the City of Ryde.


Detailed within each of our seven outcomes, is a One Year Operational Plan for 2014/15, which clearly sets out our planned projects for the forthcoming financial year and their associated expenditure.

Special Rate Varation (SRV)

Detailed throughout this Revised Four Year Delivery Plan 2014-2018 including our One Year Operational Plan 2014/2015 is where (if approved by IPART) City of Ryde will spend the extra revenue generated by the 7% rate increase (incuding rate pegging). Please note that the 2014/2015 figures on these pages do not change as the rate rise will only apply from the 2015/2016 Financial Year.

Each outcome and program section that has been impacted by the SRV has been repeated througout the document and then highlighted in blue to show how and where the SRV will be spent. An example of both can be seen on the right.





Four Year Delivery Plan 2014–2018 including One Year Operational Plan 2014/2015



"I'd like to see restaurants and cafes with accessible parking or a shuttle bus service."

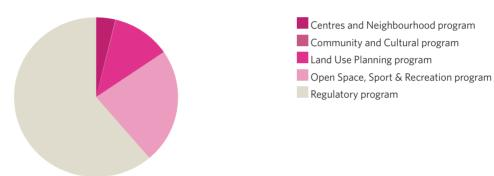
City of Liveable Neighbourhoods (Base Case - 3% rate pegging only)

A range of well-planned clean and safe neighbourhoods, and public spaces, designed with a strong sense of identity and place.

Expenditure by Program over 4 years

Base budget \$ 35,406,420 Projects \$ 1,100,790 **Total \$ 36,507,210**

Over the next four years we will be spending \$36.5 million on the following programs to deliver a city that is designed for the enjoyment of residents so that they are able to experience the opportunities and lifestyle that Ryde has to offer close to home. This will be split across the following programs.



Total Spend by Program 2014-2018	Income \$	Expenditure \$	Base Expenditure \$	Project Expenditure \$	Total Nett \$
Centres and Neighbourhood program	-532,100	1,391,050	717,510	673,540	858,950
Community and Cultural program	-4,160	24,420	24,420		20,260
Land Use Planning program	-478,410	4,227,740	4,102,740	125,000	3,749,330
Open Space, Sport & Recreation program	-17,140	8,506,200	8,203,950	302,250	8,489,060
Regulatory program	-11,498,790	22,357,800	22,357,800		10,859,010
Outcome Total	-12,530,600	36,507,210	35,406,420	1,100,790	23,976,610

Outcome: A City Of Liveable Neighbourhoods (Base Case - 3% rate pegging only)

Our progress on this outcome will be measured against the following goals:

GOAL ONE

All residents enjoy living in clean, safe, friendly and vibrant neighbourhoods.

STRATEGIES

To create welcoming neighbourhoods that are inviting, safe and enjoyable.

To support a variety of uses and activities in our neighbourhoods, which contribute to a desirable lifestyle.

To collaborate with our partners to increase social and recreational opportunities in our neighbourhoods.

GOAL TWO

Our community has a strong sense of identity in their neighbourhoods and are actively engaged in shaping them.

STRATEGIES

To plan and design our neighbourhoods in response to our community's needs, wants and sense of belonging.

To encourage and support local identity and character in our suburbs and neighbourhoods and protect our local heritage.

GOAL THREE

Our neighbourhoods thrive and grow through sustainable design, planning and regulation that support community needs.

STRATEGIES

To design our city to reflect the unique character, identity and housing needs of our community.

To pursue sustainable design and adopt best practice in the planning of our suburbs and neighbourhoods.

To create active public places and spaces through good planning and design.

Operational plan projects for 2014/15

Program / projects	Responsible Service Unit	Budget \$ 2014/15			
Open Space, Sport and Recreation Program					
Street Tree Planting Program	Open Space	75.000			

Program / projects	Responsible Service Unit	Budget \$ 2014/15
Centres and Neighbourhood Program		
Neighbourhood Centre Renewal	Urban Planning	500,000



"I'd like to see restaurants and cafes with accessible parking or a shuttle bus service."

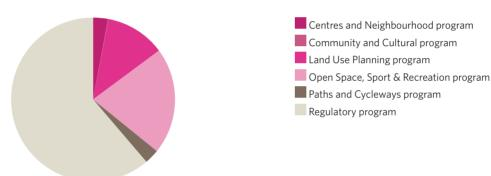
City of Liveable Neighbourhoods (SRV - 7%, including 3% rate pegging)

A range of well-planned clean and safe neighbourhoods, and public spaces, designed with a strong sense of identity and place.

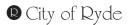
Expenditure by Program over 4 years

Base budget \$ 34,573,860 Projects \$ 1,100,790 **Total \$ 35,674,650**

Over the next four years we will be spending \$35.7 million on the following programs to deliver a city that is designed for the enjoyment of residents so that they are able to experience the opportunities and lifestyle that Ryde has to offer close to home. This will be split across the following programs.



Total Spend by Program 2014-2018 - SRV	Income \$	Expenditure \$	Base Expenditure \$	Project Expenditure \$	Total Nett \$
Centres and Neighbourhood program	-127,950	1,046,320	372,780	673,540	918,370
Community and Cultural program	-364,370	24,420	24,420		-339,950
Land Use Planning program	-521,920	4,227,740	4,102,740	125,000	3,705,820
Open Space, Sport & Recreation program	-4,120	7,482,660	7,180,410	302,250	7,478,540
Paths and Cycleways program		1,042,050	1,042,050		1,042,050
Regulatory program	-11,536,110	21,851,460	21,851,460		10,315,350
Outcome Total	-12,554,470	35,674,650	34,573,860	1,100,790	23,120,180



^{*}Note: Highlighted numbers are those that have changed due to the SRV proposal, the efficiency savings and additional revenue.

Outcome: A City Of Liveable Neighbourhoods (SRV - 7%, including 3% rate pegging)

Our progress on this outcome will be measured against the following goals:

GOAL ONE

All residents enjoy living in clean, safe, friendly and vibrant neighbourhoods.

STRATEGIES

To create welcoming neighbourhoods that are inviting, safe and enjoyable.

To support a variety of uses and activities in our neighbourhoods, which contribute to a desirable lifestyle.

To collaborate with our partners to increase social and recreational opportunities in our neighbourhoods.

GOAL TWO

Our community has a strong sense of identity in their neighbourhoods and are actively engaged in shaping them.

STRATEGIES

To plan and design our neighbourhoods in response to our community's needs, wants and sense of belonging.

To encourage and support local identity and character in our suburbs and neighbourhoods and protect our local heritage.

GOAL THREE

Our neighbourhoods thrive and grow through sustainable design, planning and regulation that support community needs.

STRATEGIES

To design our city to reflect the unique character, identity and housing needs of our community.

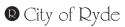
To pursue sustainable design and adopt best practice in the planning of our suburbs and neighbourhoods.

To create active public places and spaces through good planning and design.

Operational plan projects for 2014/15

Program / projects	Responsible Service Unit	Budget \$ 2014/15		
Open Space, Sport and Recreation Program				
Street Tree Planting Program	Open Space	75,000		

Program / projects	Responsible Service Unit	Budget \$ 2014/15
Centres and Neighbourhood Program		
Neighbourhood Centre Renewal	Urban Planning	500,000



^{*}Note: Highlighted numbers are those that have changed due to the SRV proposal, the efficiency savings and additional revenue.



"I hope to see community leisure and recreation facilities that promote harmonious living."

City of Wellbeing (Base Case - 3% rate pegging only)

A healthy and safe community, with all supported throughout their life by services, facilities and people.

Expenditure by Program over 4 years

Base budget \$ 73,806,930 Projects \$ 12,263,040 **Total** \$ **86,069,970**

Over the next four years we will be spending \$86.1 million on the following programs to create a city which supports the physical and emotional health of all our community. This will be split across the following programs.



Total Spend by Program 2014-2018	Income \$	Expenditure \$	Base Expenditure \$	Project Expenditure \$	Total Nett \$
Community and Cultural program	-6,039,410	15,335,500	14,145,790	1,189,710	9,296,090
Foreshore program		364,870	364,870		364,870
Governance and Civic program		160,370	160,370		160,370
Library program	-27,860	4,054,640	3,081,840	972,800	4,026,780
Open Space, Sport & Recreation program	-29,031,280	64,881,060	54,780,530	10,100,530	35,849,780
Regulatory program	-58,800	1,273,530	1,273,530		1,214,730
Outcome Total	-35,157,350	86,069,970	73,806,930	12,263,040	50,912,620

Outcome: A City Of Wellbeing (Base Case - 3% rate pegging only)

Our progress on this outcome will be measured against the following goals:

GOAL ONE

Our residents are encouraged and supported to live healthy and active lives.

STRATEGIES

To offer a range of cultural, sport, recreational and leisure facilities to meet the needs of all.

To provide a variety of activities that encourage social interaction and stimulate every day well being.

To collaborate with our partners to encourage more people to lead healthy and active lives locally.

GOAL TWO

All residents feel supported and cared for in their community through the provision of ample services and facilities.

STRATEGIES

To provide services and facilities that meets the needs and challenges of all our community, throughout the cycles of their life.

To collaborate with our partners to offer the whole community a range of quality services and facilities.

To influence decision makers to provide health and welfare services that meet the needs of all our community.

GOAL THREE

Residents feel secure and included in an environment where they can connect socially and are supported by their neighbours.

STRATEGIES

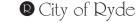
To encourage a healthy, happy, inclusive and active community where neighbours look out for each other.

To provide safe community spaces and places for people to meet and get to know each other.

Operational plan projects for 2014/15

Program / projects	Responsible Service Unit	Budget \$ 2014/15			
Community and Cultural Program					
Community Garden & Nursery	Open Space	26,520			
Community Buildings Renewal	Community and Culture	250,000			
Library Program					
Digital Enhancement for Libraries	Library Services	33,000			
Community Buildings Renewals - Libraries	Library Services	106,000			
Open Space, Sport and Recreation Program					
Active in Ryde Program Implementation	Open Space	10,930			
Plan for sustainable management of sport	Open Space	125,000			
Implementation of Children Play Plan -P2	Open Space	1,500,000			
ELS Hall Park #1 Synthetic Surface	Open Space	230,000			
Sportsfield Renewal & Upgrade	Open Space	710,270			
RALC Asset Renewal	RALC	188,000			
Sportsground Amenities Renewal & Upgrade	Open Space	491,730			
Playground Construction & Renewal	Open Space	300,600			

Program / projects	Responsible Service Unit	Budget \$ 2014/15
Community and Cultural Program		
Temporary Employment of P/T Officer	Community Capacity & Events	84,870





"I hope to see community leisure and recreation facilities that promote harmonious living."

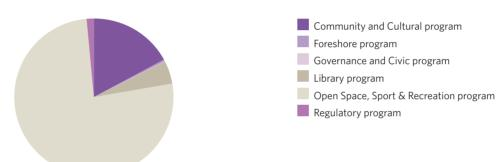
City of Wellbeing (SRV - 7%, including 3% rate pegging)

A healthy and safe community, with all supported throughout their life by services, facilities and people.

Expenditure by Program over 4 years

Base budget \$ 73,394,780 Projects \$ 14,013,040 **Total** \$ **87,407,820**

Over the next four years we will be spending \$87.4 million on the following programs to create a city which supports the physical and emotional health of all our community. This will be split across the following programs.



Total Spend by Program 2014-2018 - SRV	Income \$	Expenditure \$	Base Expenditure \$	Project Expenditure \$	Total Nett \$
Community and Cultural program	-6,256,790	14,934,170	13,806,780	1,127,390	8,677,380
Foreshore program		364,870	364,870		364,870
Governance and Civic program		87,230	87,230		87,230
Library program	-28,270	4,054,640	3,081,840	972,800	4,026,370
Open Space, Sport & Recreation program	-29,031,280	66,693,380	54,780,530	11,912,850	37,662,100
Regulatory program	-58,800	1,273,530	1,273,530		1,214,730
Outcome Total	-35,375,140	87,407,820	73,394,780	14,013,040	52,032,680



^{*}Note: Highlighted numbers are those that have changed due to the SRV proposal, the efficiency savings and additional revenue.

Outcome: A City Of Wellbeing (SRV - 7%, including 3% rate pegging)

Our progress on this outcome will be measured against the following goals:

GOAL ONE

Our residents are encouraged and supported to live healthy and active lives.

STRATEGIES

To offer a range of cultural, sport, recreational and leisure facilities to meet the needs of all.

To provide a variety of activities that encourage social interaction and stimulate every day well being.

To collaborate with our partners to encourage more people to lead healthy and active lives locally.

GOAL TWO

All residents feel supported and cared for in their community through the provision of ample services and facilities.

STRATEGIES

To provide services and facilities that meets the needs and challenges of all our community, throughout the cycles of their life.

To collaborate with our partners to offer the whole community a range of quality services and facilities.

To influence decision makers to provide health and welfare services that meet the needs of all our community.

GOAL THREE

Residents feel secure and included in an environment where they can connect socially and are supported by their neighbours.

STRATEGIES

To encourage a healthy, happy, inclusive and active community where neighbours look out for each other.

To provide safe community spaces and places for people to meet and get to know each other.

Operational plan projects for 2014/15

Operational plan projects for 2014/	ıs			
Program / projects	Responsible Service Unit	Budget \$ 2014/15		
Community and Cultural Program				
Community Garden & Nursery	Open Space	26,520		
Community Buildings Renewal	Community and Culture	250,000		
Library Program				
Digital Enhancement for Libraries	Library Services	33,000		
Community Buildings Renewals - Libraries	Library Services	106,000		
Open Space, Sport and Recreation Program				
Active in Ryde Program Implementation	Open Space	10,930		
Plan for sustainable management of sport	Open Space	125,000		
Implementation of Children Play Plan -P2	Open Space	1,500,000		
ELS Hall Park #1 Synthetic Surface	Open Space	230,000		
Sportsfield Renewal & Upgrade	Open Space	710,270		
RALC Asset Renewal	RALC	188,000		
Sportsground Amenities Renewal & Upgrade	Open Space	491,730		
Playground Construction & Renewal	Open Space	300,600		

Program / projects	Responsible Service Unit	Budget \$ 2014/15
Community and Cultural Program		
Temporary Employment of P/T Officer	Community Capacity & Events	84,870

^{*}Note: Highlighted numbers are those that have changed due to the SRV proposal, the efficiency savings and additional revenue.





"I hope that the city will have a number of commercial and shopping hubs that are vibrant seven days a week."

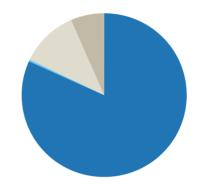
City of Prosperity (Base Case - 3% rate pegging only)

Creating urban centres which champion business, innovation and technology to stimulate economic growth and local jobs.

Expenditure by Program over 4 years

Base budget \$ 1,950,760
Projects \$ 7,860,000 **Total \$ 9,810,760**

Over the next four years we will be spending \$9.8 million on the following programs to ensure that our major business centres have a competitive edge in relevant global, national and metropolitan markets, support economic growth and provide opportunities for those who live, work and study here. This will be split across the following programs.



Centres and Neighbourhood program
Customer and Community Relations program
Economic Development program
Land Use Planning program

Total Spend by Program 2014-2018	Income \$	Expenditure \$	Base Expenditure \$	Project Expenditure \$	Total Nett \$
Centres and Neighbourhood program	-18,880	7,942,100	542,100	7,400,000	7,923,220
Customer and Community Relations program		35,150	35,150		35,150
Economic Development program	-23,340	1,095,210	735,210	360,000	1,071,870
Land Use Planning program	-20,460	638,300	638,300	100,000	717,840
Outcome Total	-62,680	9,810,760	1,950,760	7,860,000	9,748,080

Outcome: A City Of Prosperity (Base Case - 3% rate pegging only)

Our progress on this outcome will be measured against the following goals:

GOAL ONE

Our Community and businesses across the city flourish and prosper in an environment of innovation progression and economic growth.

STRATEGIES

To create a strong economic direction, with incentives that encourages new and diverse business investment and opportunities.

To work with relevant partners to share our brand, provide facilities and services to attract and retain local business in our city.

To share growth, prosperity and opportunities across the whole community.

GOAL TWO

Our city is well-designed and planned to encourage new investment, local jobs and business opportunities.

STRATEGIES

To respond in our planning, now and in the future, to global and metropolitan trends.

To provide innovative and integrated solutions to locate jobs, transport and housing together, to reduce time and travel costs

and improve amenity.

To design retailing places that encourage and attract a diversity

of business opportunities and jobs.

GOAL THREE

Macquarie Park is recognised globally and locally as an innovative education and technology hub.

STRATEGIES

To brand, design and activate Macquarie Park as a distinctive, attractive and sustainable high technology centre of regional excellence.

To take a leadership role to improve movement to, from, through and within Macquarie Park.

To optimise and promote Macquarie Park's distinctive qualities, to attract and create new and ongoing investment, assisting business to contribute to the Ryde community.

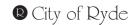
Operational plan projects for 2014/15

Program / projects	Responsible Service Unit	Budget \$ 2014/15
Economic Development Program		
Economic Development Plan	Urban Planning	40,000
Implementation		

Operational plan projects for 2014/15

Program / projects	Responsible Service Unit	Budget \$ 2014/15
Centres and Neighbourhood Program		
Town Centre Upgrade Renewal	Urban Planning	1,000,000

Program / projects	Responsible Service Unit	Budget \$ 2014/15
Economic Development Program		
Implementation of Marketing Plan	Urban Planning	50,000
Centres and Neighbourhood Program		
TMA for Macquarie Park	Urban Planning	250,000
Public Domain Upgrade Waterloo Rd	Urban Planning	250,000
Public Domain Upgrade Lane Cove Rd (east)	Urban Planning	600,000
Multi Function Poles in Macquarie Park	Urban Planning	225,000
Land Use Planning Program		
Macquarie Park Parking Study	Urban Planning	50,000





"I hope that the city will have a number of commercial and shopping hubs that are vibrant seven days a week."

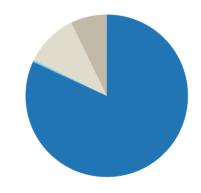
City of Prosperity (SRV - 7%, including 3% rate pegging)

Creating urban centres which champion business, innovation and technology to stimulate economic growth and local jobs.

Expenditure by Program over 4 years

Base budget \$ 1,950,760 Projects \$ 8,360,000 **Total** \$ **10,310,760**

Over the next four years we will be spending \$10.3 million on the following programs to ensure that our major business centres have a competitive edge in relevant global, national and metropolitan markets, support economic growth and provide opportunities for those who live, work and study here. This will be split across the following programs.



Centres and Neighbourhood program
Customer and Community Relations program
Economic Development program
Land Use Planning program

Total Spend by Program 2014-2018 - SRV	Income \$	Expenditure \$	Base Expenditure \$	Project Expenditure \$	Total Nett \$
Centres and Neighbourhood program	-18,880	8,442,100	542,100	7,900,000	8,423,220
Customer and Community Relations program		35,150	35,150		35,150
Economic Development program	-23,340	1,095,210	735,210	360,000	1,071,870
Land Use Planning program	-20,460	638,300	638,300	100,000	717,840
Outcome Total	-62,680	10,310,760	1,950,760	8,360,000	10,248,080



^{*}Note: Highlighted numbers are those that have changed due to the SRV proposal, the efficiency savings and additional revenue.

Outcome: A City Of Prosperity (SRV - 7%, including 3% rate pegging)

Our progress on this outcome will be measured against the following goals:

GOAL ONE

Our Community and businesses across the city flourish and prosper in an environment of innovation progression and economic growth.

STRATEGIES

To create a strong economic direction, with incentives that encourages new and diverse business investment and opportunities.

To work with relevant partners to share our brand, provide facilities and services to attract and retain local business in our city.

To share growth, prosperity and opportunities across the whole community.

GOAL TWO

Our city is well-designed and planned to encourage new investment, local jobs and business opportunities.

STRATEGIES

To respond in our planning, now and in the future, to global and metropolitan trends.

To provide innovative and integrated solutions to locate jobs, transport and housing together, to reduce time and travel costs

and improve amenity.

To design retailing places that encourage and attract a diversity

of business opportunities and jobs.

GOAL THREE

Macquarie Park is recognised globally and locally as an innovative education and technology hub.

STRATEGIES

To brand, design and activate Macquarie Park as a distinctive, attractive and sustainable high technology centre of regional excellence.

To take a leadership role to improve movement to, from, through and within Macquarie Park.

To optimise and promote Macquarie Park's distinctive qualities, to attract and create new and ongoing investment, assisting business to contribute to the Ryde community.

Operational plan projects for 2014/15

Program / projects	Responsible Service Unit	Budget \$ 2014/15
Economic Development Program		
Economic Development Plan Implementation	Urban Planning	40,000

Operational plan projects for 2014/15

Program / projects	Responsible Service Unit	Budget \$ 2014/15
Centres and Neighbourhood Program		
Town Centre Upgrade Renewal	Urban Planning	1,000,000

Program / projects	Responsible Service Unit	Budget \$ 2014/15	
Economic Development Program			
Implementation of Marketing Plan	Urban Planning	50,000	
Centres and Neighbourhood Program			
TMA for Macquarie Park	Urban Planning	250,000	
Public Domain Upgrade Waterloo Rd	Urban Planning	250,000	
Public Domain Upgrade Lane Cove Rd (east)	Urban Planning	600,000	
Multi Function Poles in Macquarie Park	Urban Planning	225,000	
Land Use Planning Program			
Macquarie Park Parking Study	Urban Planning	50,000	
	•		

^{*}Note: Highlighted numbers are those that have changed due to the SRV proposal, the efficiency savings and additional revenue.



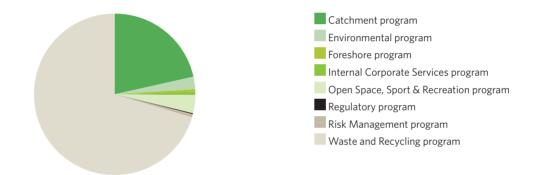
"My biggest fear is losing any of the lovely parks that we have."

City of Environmental Sensitivity (Base Case - 3% rate pegging only) Working together as a community to protect and enhance our natural and built environments for the future.

Expenditure by Program over 4 years

Base budget \$102,665,250 **Proiects** \$ 11,340,600 Total \$ 114,005,850

Over the next four years we will be spending \$114.0 million on the following programs to deliver a city where the balance is maintained between the pressures of population growth and the protection and enhancement of our natural ecosystems. This will be split across the following programs.



Total Spend by Program 2014-2018	Income \$	Expenditure \$	Base Expenditure \$	Project Expenditure \$	Total Nett \$
Catchment program	-112,990	24,516,910	15,769,920	8,746,990	24,403,920
		, ,			
Environmental program	-122,950	2,810,600	2,480,100	330,500	2,687,650
Foreshore program		508,960	508,960		508,960
Internal Corporate Services program		843,920	843,920		843,920
Open Space, Sport & Recreation program	-485,610	4,138,630	3,120,520	1,018,110	3,653,020
Regulatory program		210,300	210,300		210,300
Risk Management program		741,130	741,130		741,130
Waste and Recycling program	-81,817,640	80,235,040	78,990,400	1,245,000	-1,582,240
Outcome Total	-82,539,190	114,005,850	102,665,250	11,340,600	31,466,660

Outcome: A City Of Environmental Sensitivity (Base Case - 3% rate pegging only)

Our progress on this outcome will be measured against the following goals:

GOAL ONE

Our residents, businesses and visitors collaborate in the protection and enhancement of our natural environment.

STRATEGIES

To raise awareness in our community on the future challenges to our natural environment and the actions required to mitigate them.

To actively collaborate with our community and businesses to care for and enhance our environment.

To provide incentives which encourage all to enhance, preserve and protect our natural ecosystems.

GOAL TWO

To encourage and enable all our residents to live a more environmentally sensitive life.

STRATEGIES

To collaborate with relevant partners to facilitate simple and flexible planning controls, to encourage our community to embrace sustainable development.

To promote and offer education on the benefits and savings that can be achieved by supporting sustainable lifestyles.

GOAL THREE

As we grow, we protect and enhance the natural and built environments for future enjoyment and manage any impacts of climate change.

STRATEGIES

To lead by example and demonstrate environmental sensitivity in all that we do.

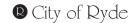
To work collaboratively with neighbouring councils to develop measures to protect our natural environment and bio-diversity.

To take a leadership role and enhance our capacity to manage any impact of climate change and protect our community.

Operational plan projects for 2014/15

Program / projects	Responsible Service Unit	Budget \$ 2014/15
Environmental Program		
Youth Waste & Environment Project	Environment, Health and Building	25,000
Lighting Audit and Upgrade Work	Environment, Health and Building	133,000
Waste and Recycling Program		
Future Focus Home Waste & Sustainability	Environment, Health and Building	65,000

Program / projects	Responsible Service Unit	Budget \$ 2014/15
Catchment Program		
Stormwater Asset Replacement Renewal	Asset Systems	764,910
Stormwater Improvement Works Renewal	Asset Systems	1,092,730
Open Space, Sport and Recreation Pro	gram	
Protecting Biodiversity in Ryde	Open Space	60,000
Park & Open Space Tree Planting Program	Open Space	28,710
Sportsground Subsidence Program	Open Space	200,000
Shrimptons Creek trial - termite infestation	Open Space	70,000
Delineation of Natural Area	Open Space	12,500
Waste and Recycling Program		
Porters Creek Site Development and Upgrade	Business Infrastructure	624,000





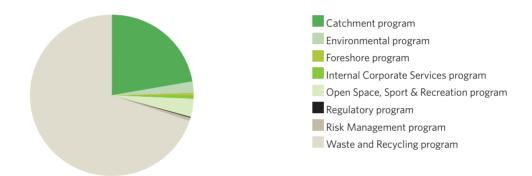
"My biggest fear is losing any of the lovely parks that we have."

City of Environmental Sensitivity (SRV - 7%, including 3% rate pegging) Working together as a community to protect and enhance our natural and built environments for the future.

Expenditure by Program over 4 years

Base budget \$ 101,587,250 **Proiects** \$ 12,840,600 Total \$ 114,427,850

Over the next four years we will be spending \$114.0 million on the following programs to deliver a city where the balance is maintained between the pressures of population growth and the protection and enhancement of our natural ecosystems. This will be split across the following programs.



Total Spend by Program 2014-2018 - SRV	Income \$	Expenditure \$	Base Expenditure \$	Project Expenditure \$	Total Nett \$
Catchment program	-112,990	25,454,730	15,207,740	10,246,990	25,341,740
Environmental program	-122,950	2,594,550	2,264,050	330,500	2,471,600
Foreshore program		508,960	508,960		508,960
Internal Corporate Services program		843,920	843,920		843,920
Open Space, Sport & Recreation program	-485,610	4,138,630	3,120,520	1,018,110	3,653,020
Regulatory program		210,300	210,300		210,300
Risk Management program		741,130	741,130		741,130
Waste and Recycling program	-81,817,640	79,935,630	78,690,630	1,245,000	-1,882,010
Outcome Total	-82,539,190	114,427,850	101,587,250	12,840,600	31,888,660

^{*}Note: Highlighted numbers are those that have changed due to the SRV proposal, the efficiency savings and additional revenue.



Outcome: A City Of Environmental Sensitivity (SRV - 7%, including 3% rate pegging)

Our progress on this outcome will be measured against the following goals:

GOAL ONE

Our residents, businesses and visitors collaborate in the protection and enhancement of our natural environment.

STRATEGIES

To raise awareness in our community on the future challenges to our natural environment and the actions required to mitigate them.

To actively collaborate with our community and businesses to care for and enhance our environment.

To provide incentives which encourage all to enhance, preserve and protect our natural ecosystems.

GOAL TWO

To encourage and enable all our residents to live a more environmentally sensitive life.

STRATEGIES

To collaborate with relevant partners to facilitate simple and flexible planning controls, to encourage our community to embrace sustainable development.

To promote and offer education on the benefits and savings that can be achieved by supporting sustainable lifestyles.

GOAL THREE

As we grow, we protect and enhance the natural and built environments for future enjoyment and manage any impacts of climate change.

STRATEGIES

To lead by example and demonstrate environmental sensitivity in all that we do.

To work collaboratively with neighbouring councils to develop measures to protect our natural environment and bio-diversity.

To take a leadership role and enhance our capacity to manage any impact of climate change and protect our community.

Operational plan projects for 2014/15

Program / projects	Responsible Service Unit	Budget \$ 2014/15
Environmental Program		
Youth Waste & Environment Project	Environment, Health and Building	25,000
Lighting Audit and Upgrade Work	Environment, Health and Building	133,000
Waste and Recycling Program		
Future Focus Home Waste & Sustainability	Environment, Health and Building	65,000

Program / projects	Responsible Service Unit	Budget \$ 2014/15
Catchment Program		
Stormwater Asset Replacement Renewal	Asset Systems	764,910
Stormwater Improvement Works Renewal	Asset Systems	1,092,730
Open Space, Sport and Recreation Pro	gram	
Protecting Biodiversity in Ryde	Open Space	60,000
Park & Open Space Tree Planting Program	Open Space	28,710
Sportsground Subsidence Program	Open Space	200,000
Shrimptons Creek trial - termite infestation	Open Space	70,000
Delineation of Natural Area	Open Space	12,500
Waste and Recycling Program		
Porters Creek Site Development and Upgrade	Business Infrastructure	624,000



^{*}Note: Highlighted numbers are those that have changed due to the SRV proposal, the efficiency savings and additional revenue.



"I hope to have well thought out, safe and connected cycle-ways and walkways so people can get out of cars and connect with each other."

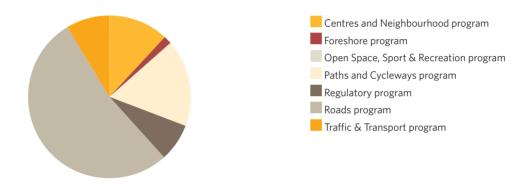
City of Connections (Base Case - 3% rate pegging only)

Access and connection to, from and within the City of Ryde. Providing safe, reliable and affordable public and private travel, transport and communication infrastructure.

Expenditure by Program over 4 years

Base budget \$ 65,861,050 Projects \$ 31,306,870 **Total \$ 97,167,920**

Over the next four years we will be spending \$96.9 million on the following programs to deliver a city where people feel connected locally and globally and can easily gain access to their work place, recreation opportunities, facilities and services in both a physical and virtual way. This will be split across the following programs.



Total Spend by Program 2014-2018	Income \$	Expenditure \$	Base Expenditure \$	Project Expenditure \$	Total Nett \$
Centres and Neighbourhood program	-1,845,020	11,803,710	10,640,710	1,163,000	9,958,690
Foreshore program		1,520,000		1,520,000	1,520,000
Open Space, Sport & Recreation program		200,000		200,000	200,000
Paths and Cycleways program	-145,210	16,599,830	10,165,500	6,434,330	16,454,620
Regulatory program	-18,757,970	7,262,560	7,262,560		-11,495,410
Roads program	-11,928,350	51,410,660	32,972,320	18,438,340	39,482,310
Traffic & Transport program	-2,300,100	8,371,160	4,819,960	3,551,200	6,071,060
Outcome Total	-34,976,650	97,167,920	65,861,050	31,306,870	62,191,270

Outcome: A City Of Connections (Base Case - 3% rate pegging only)

Our progress on this outcome will be measured against the following goals:

GOAL ONE

Our residents, visitors and workers are able to easily and safely travel on public transport to, from and within the City of Ryde.

STRATEGIES

To improve transport connections between our centres, neighbourhoods and workplaces, that are accessible and safe.

To collaborate with relevant parties to maintain and develop better transport options that are convenient, safe, affordable and sustainable.

To encourage the use of environmentally friendly transport options.

GOAL TWO

Our community has the option to safely and conveniently drive, park, cycle or walk around their city.

STRATEGIES

To improve connectivity between and accessibility to our suburbs, centres, open spaces and places.

To improve car parking options in our busiest centres.

To influence decision makers so they respond to our major road, cycle and pathway needs.

GOAL THREE

Our residents, visitors, workers and businesses are able to communicate locally and globally.

STRATEGIES

Budget \$ 2014/15

To create publicly available spaces that offer access to communication technologies.

To create a WiFi City that offers our community accessible and flexible communication.

To collaborate with others to provide emerging communication technology in our city.

Operational plan projects for 2014/15

Program / projects	Responsible Service Unit	Budget \$ 2014/15
Traffic & Transport Program		
Top Ryder Community Bus Service	Environment, Health and Building	240,000
Paths and Cycleways Program		
Bus Shelters - new	Asset Systems	43,710
Bus Stop DDA compliance	Asset Systems	87,420
Bus Stop Seats - new	Asset Systems	32,780
Cycleways Construction Expansion	Asset Systems	200,000

Program / projects	Responsible Service Unit
Foreshore Program	

Seawalls/Retaining Walls Refurbishment Renewal	Asset Systems	320,000
Centres and Neighbourhood Program		
Pedestrian Access & Mobility Plan - Macquarie	Urban Planning	100,000

Paths and Cycleways Program

Operational plan projects for 2014/15

Footpath Construction Renewal	Asset Systems	500,000
Footpath Construction Plassey Rd	Asset Systems	400,000
Footpath Construction Julius Ave	Asset Systems	225,000
Footpath Construction Expansion	Asset Systems	550,000

Traffic & Transport Program

Traffic Calming Devices	Asset Systems	250,000	
Traffic Facilities Renewal	Asset Systems	211,150	
Traffic Facilities Khartoum and Waterloo	Asset Systems	1,200,000	
Dondo Duoguana			

Roads Program

Heavy Patching	Asset Systems	250,000
Road Resurfacing Renewal	Asset Systems	2,731,820
Road Kerb Renewal	Asset Systems	1,468,680
Bridge Upgrade / Renewal	Asset Systems	109,270

Program / projects	projects Responsible Service Unit		
Open Space, Sport and Recreation Program			
Refurbishment Banjo Paterson Park Wharf	Open Space	200,000	



"I hope to have well thought out, safe and connected cycle-ways and walkways so people can get out of cars and connect with each other."

City of Connections (SRV - 7%, including 3% rate pegging)

Access and connection to, from and within the City of Ryde. Providing safe, reliable and affordable public and private travel, transport and communication infrastructure.

Expenditure by Program over 4 years

Base budget \$ 72,187,220 Projects \$ 39,886,200 **Total \$ 112,053,420**

Over the next four years we will be spending \$111.3 million on the following programs to deliver a city where people feel connected locally and globally and can easily gain access to their work place, recreation opportunities, facilities and services in both a physical and virtual way. This will be split across the following programs.



Total Spend by Program 2014-2018- SRV	Income \$	Expenditure \$	Base Expenditure \$	Project Expenditure \$	Total Nett \$
Centres and Neighbourhood program	-1,845,020	11,770,710	10,640,710	1,130,000	9,925,690
Foreshore program		1,520,000		1,520,000	1,520,000
Open Space, Sport & Recreation program		200,000		200,000	200,000
Paths and Cycleways program	-145,210	17,826,960	10,192,630	7,634,330	17,681,750
Regulatory program	-18,759,410	7,262,560	7,262,560		-11,496,850
Roads program	-11,944,210	64,889,320	39,058,650	25,830,670	52,945,110
Traffic & Transport program	-2,307,000	8,583,870	5,032,670	3,551,200	6,276,870
Outcome Total	-35,000,850	112,053,420	72,187,220	39,886,200	77,052,570

^{*}Note: Highlighted numbers are those that have changed due to the SRV proposal, the efficiency savings and additional revenue.



Outcome: A City Of Connections (SRV - 7%, including 3% rate pegging)

Our progress on this outcome will be measured against the following goals:

GOAL ONE

Our residents, visitors and workers are able to easily and safely travel on public transport to, from and within the City of Ryde.

STRATEGIES

To improve transport connections between our centres, neighbourhoods and workplaces, that are accessible and safe.

To collaborate with relevant parties to maintain and develop better transport options that are convenient, safe, affordable and sustainable.

To encourage the use of environmentally friendly transport options.

GOAL TWO

Our community has the option to safely and conveniently drive, park, cycle or walk around their city.

STRATEGIES

To improve connectivity between and accessibility to our suburbs, centres, open spaces and places.

To improve car parking options in our busiest centres.

To influence decision makers so they respond to our major road, cycle and pathway needs.

GOAL THREE

Our residents, visitors, workers and businesses are able to communicate locally and globally.

STRATEGIES

To create publicly available spaces that offer access to communication technologies.

To create a WiFi City that offers our community accessible and flexible communication.

To collaborate with others to provide emerging communication technology in our city.

Operational plan projects for 2014/15

Program / projects	Responsible Service Unit	Budget \$ 2014/15
Traffic & Transport Program		
Top Ryder Community Bus Service	Environment, Health and Building	240,000
Paths and Cycleways Program		
Bus Shelters - new	Asset Systems	43,710
Bus Stop DDA compliance	Asset Systems	87,420
Bus Stop Seats - new	Asset Systems	32,780
Cycleways Construction Expansion	Asset Systems	200,000

Operational plan projects for 2014/15

Program / projects	Responsible Service Unit	Budget \$ 2014/15
Foreshore Program		
Seawalls/Retaining Walls Refurbishment Renewal	Asset Systems	320,000
Centres and Neighbourhood Program		
Pedestrian Access & Mobility Plan - Macquarie Park	Urban Planning	100,000
Paths and Cycleways Program		
Footpath Construction Renewal	Asset Systems	500,000
Footpath Construction Plassey Rd	Asset Systems	400,000
Footpath Construction Julius Ave	Asset Systems	225,000
Footpath Construction Expansion	Asset Systems	550,000
Traffic & Transport Program		
Traffic Calming Devices	Asset Systems	250,000
Traffic Facilities Renewal	Asset Systems	211,150
Traffic Facilities Khartoum and Waterloo	Asset Systems	1,200,000
Roads Program		
Heavy Patching	Asset Systems	250,000
Road Resurfacing Renewal	Asset Systems	2,731,820
Road Kerb Renewal	Asset Systems	1,468,680
Bridge Upgrade / Renewal	Asset Systems	109,270

Operational plan projects for 2014/15

Program / projects	Responsible Service Unit	Budget \$ 2014/15			
Open Space, Sport and Recreation Program					
Refurbishment Banjo Paterson Park Wharf	Open Space	200,000			

^{*}Note: Highlighted numbers are those that have changed due to the SRV proposal, the efficiency savings and additional revenue.



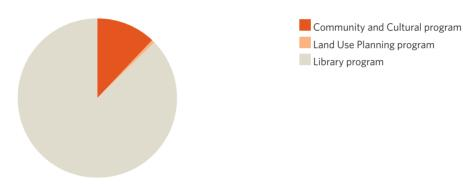
"I hope to see community leisure and recreation facilities that promote harmonious living."

City of Harmony and Culture (Base Case - 3% rate pegging only) A welcoming and diverse community, celebrating our similarities and differences, in a vibrant city of culture and learning.

Expenditure by Program over 4 years

Base budget \$ 25,555,570 \$ 2,041,660 **Proiects** Total \$ 27,597,230

Over the next four years we will be spending \$27.6 million on the following programs to deliver a city which recognises and celebrates its links to its traditional owners and provides cultural and learning opportunities which meet the needs of our diverse population. This will be split across the following programs.



Total Spend by Program 2014-2018	Income \$	Expenditure \$	Base Expenditure \$	Project Expenditure \$	Total Nett \$
Community and Cultural program	-530,490	3,335,290	3,144,670	190,620	2,804,800
Land Use Planning program		164,790	144,790	20,000	164,790
Library program	-3,919,170	24,097,150	22,266,110	1,831,040	20,177,980
Outcome Total	-4,449,660	27,597,230	25,555,570	2,041,660	23,147,570

Outcome: A City Of Harmony and Culture (Base Case - 3% rate pegging only)

Our progress on this outcome will be measured against the following goals:

GOAL ONE

Our residents are proud of their diverse community, celebrating their similarities and differences.

STRATEGIES

To provide activities and opportunities for people to share and celebrate their unique cultures.

To bring people together in their local neighbourhoods to encourage connection and belonging.

To create a distinct local identity built on our city's character and cultural heritage.

GOAL TWO

People living in and visiting our city have access to an inclusive and diverse range of vibrant community and cultural places and spaces.

STRATEGIES

To create and activate diverse cultural spaces and places for people to come together.

To support opportunities for creative industries to flourish in our city.

To collaborate and work with relevant parties to enhance the community's capacity to deliver and enjoy cultural activities.

GOAL THREE

Our community is able to learn and grow through a wealth of art, culture and lifelong learning opportunities.

STRATEGIES

To collaborate with relevant partners to develop and deliver education and lifelong learning opportunities in our city.

To provide a diversity of art, heritage, cultural and learning activities and opportunities in our city.

Operational plan projects for 2014/15

Program / projects	Responsible Service Unit	Budget \$ 2014/15
Community and Cultural Program		
Ryde Remembers - ANZAC	Community Capacity & Events	68,620
Hungry for Art	Community and Culture	20,000

Operational plan projects for 2014/15

Responsible Service Unit	Budget \$ 2014/15
Community and Culture	30,000
Library Services	425,000
	Community and Culture



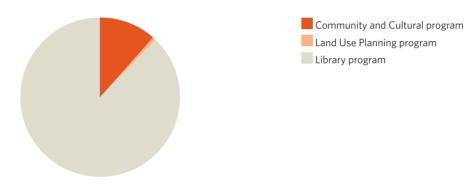
"I hope to see community leisure and recreation facilities that promote harmonious living."

City of Harmony and Culture (SRV - 7%, including 3% rate pegging) A welcoming and diverse community, celebrating our similarities and differences, in a vibrant city of culture and learning.

Expenditure by Program over 4 years

Base budget \$ 25,182,680 **Proiects** \$ 2.041,660 Total \$ 27,224,340

Over the next four years we will be spending \$27.2 million on the following programs to deliver a city which recognises and celebrates its links to its traditional owners and provides cultural and learning opportunities which meet the needs of our diverse population. This will be split across the following programs.



Total Spend by Program 2014-2018 - SRV	Income \$	Expenditure \$	Base Expenditure \$	Project Expenditure \$	Total Nett \$
Community and Cultural program	-530,490	3,150,570	2,959,950	190,620	2,620,080
Land Use Planning program		164,790	144,790	20,000	164,790
Library program	-3,921,710	23,908,980	22,077,940	1,831,040	19,987,270
Outcome Total	-4,452,200	27,224,340	25,182,680	2,041,660	22,772,140

^{*}Note: Highlighted numbers are those that have changed due to the SRV proposal, the efficiency savings and additional revenue.

Outcome: A City Of Harmony and Culture (SRV - 7%, including 3% rate pegging)

Our progress on this outcome will be measured against the following goals:

GOAL ONE

Our residents are proud of their diverse community, celebrating their similarities and differences.

STRATEGIES

To provide activities and opportunities for people to share and celebrate their unique cultures.

To bring people together in their local neighbourhoods to encourage connection and belonging.

To create a distinct local identity built on our city's character and cultural heritage.

GOAL TWO

People living in and visiting our city have access to an inclusive and diverse range of vibrant community and cultural places and spaces.

STRATEGIES

To create and activate diverse cultural spaces and places for people to come together.

To support opportunities for creative industries to flourish in our city.

To collaborate and work with relevant parties to enhance the community's capacity to deliver and enjoy cultural activities.

GOAL THREE

Our community is able to learn and grow through a wealth of art, culture and lifelong learning opportunities.

STRATEGIES

To collaborate with relevant partners to develop and deliver education and lifelong learning opportunities in our city.

To provide a diversity of art, heritage, cultural and learning activities and opportunities in our city.

Operational plan projects for 2014/15

Program / projects	Responsible Service Unit	Budget \$ 2014/15
Community and Cultural Program		
Ryde Remembers - ANZAC	Community Capacity & Events	68,620
Hungry for Art	Community and Culture	20,000

Operational plan projects for 2014/15

Program / projects	Responsible Service Unit	Budget \$ 2014/15
Community and Cultural Program		-
Ryde Youth Theatre Group	Community and Culture	30,000
Library Program		
Library Books	Library Services	425,000
Library Books	Library Services	425,000

^{*}Note: Highlighted numbers are those that have changed due to the SRV proposal, the efficiency savings and additional revenue.



"I hope to see continued good financial management by our council."

City of Progressive Leadership (Base Case - 3% rate pegging only)

A well led and managed city, supported by ethical organisations which deliver projects and services to the community by listening, advocating and responding to their needs.

Expenditure by Program over 4 years

Base budget \$ 116,375,430 Projects \$ 19,923,980 **Total \$ 136,299,410**

Over the next four years we will be spending \$136.3 million on the following programs to place our community at the heart of council's decision making and service delivery and foster a community who enjoy a strong sense of connection with their Council. This will be split across the following programs.



programs.					
Total Spend by Program 2014-2018	Income \$	Expenditure \$	Base Expenditure \$	Project Expenditure \$	Total Nett \$
Catchment program		15,960	15,960		15,960
Community and Cultural program		55,800	55,800		55,800
Customer and Community Relations program	-59,630	14,118,310	14,058,310	60,000	14,058,680
Governance and Civic program	-39,590	15,017,070	14,457,070	560,000	14,977,480
Internal Corporate Services program	-236,081,890	72,021,940	58,363,560	13,658,380	-164,059,950
Land Use Planning program		30,660	30,660		30,660
Organisational Development program	-20,460	936,850	936,850		916,390
Property Portfolio program	-10,302,840	21,257,080	15,681,480	5,575,600	10,954,240
Regulatory program	-9,440	959,010	959,010		949,570
Risk Management program	-1,413,870	10,676,470	10,646,470	30,000	9,262,600
Strategic City program	-51,400	1,210,260	1,170,260	40,000	1,158,860
Outcome Total	-247,979,120	136,299,410	116,375,430	19,923,980	-111,679,710

Outcome: A City Of Progressive Leadership (Base Case - 3% rate pegging only)

Our progress on this outcome will be measured against the following goals:

GOAL ONE

Our city is well led and managed.

STRATEGIES

To lead, govern and regulate in an ethical, equitable, transparent and accountable way.

To be responsive to the changing needs of our community.

To unite decision makers to deliver.

GOAL TWO

The City of Ryde will deliver value for money services for our community and our customers.

STRATEGIES

To optimise value for money and deliver responsible spending across all of our services.

To provide our customers with a continuously improving best practice service.

To use knowledge and foresight to strategically plan and deliver services to meet the changing needs of our city.

GOAL THREE

Our residents trust their council, feel well informed, heard, valued and involved in the future of their city.

STRATEGIES

To make our community aware of things happening in their city that impact on their daily lives.

To engage and consult with the whole community to ensure they have a voice, and that feedback is captured and considered.

To deliver a brand identity for our city that engages the community and promotes its positive attributes and direction.

Operational plan projects for 2014/15

Program / projects	Responsible Service Unit	Budget \$ 2014/15			
Customer and Community Rel	ations Program				
eBusiness - Smart Forms	Communications & Media	10,000			
Internal Corporate Services Pr	Internal Corporate Services Program				
Information Technology Renewals	Information Systems	712,000			
Risk Management Program					
Electronic Incident Reporting - WH&S	Risk and Audit	20,000			
Corruption Prevention System	Risk and Audit	10,000			

Operational plan projects for 2014/15

Program / projects	Responsible Service Unit	Budget \$ 2014/15
Internal Corporate Services P	rogram	
Plant & Fleet Purchases	Business Infrastructure	2,550,000
Property Portfolio Program		
Outdoor Advertising	Business Infrastructure	150,000
Development		
Civic Precinct Refurbishment	Corporate Services	961,700
Operational Buildings Renewal	Business Infrastructure	50,000
Corporate Buildings Renewals	Corporate Services	40,000
Commercial Buildings Renewal	Business Infrastructure	1,300,000

Operational plan projects for 2014/15

Program / projects Responsible Service Unit		Budget \$ 2014/15		
Customer and Community Relations Program				
Let's Talk Community	Communications &	50,000		
Engagement	Media			



"I hope to see continued good financial management by our council."

City of Progressive Leadership (SRV - 7%, including 3% rate pegging) A well led and managed city, supported by ethical organisations which deliver projects and services to the community by listening, advocating and responding to their needs.

Expenditure by Program over 4 years

Base budget \$ 112,851,870 \$ 19.923.980 **Projects** Total \$ 132,775,850

Over the next four years we will be spending \$132.8 million on the following programs to place our community at the heart of council's decision making and service delivery and foster a community who enjoy a strong sense of connection with their Council. This will be split across the following programs.



Courtem time time to opinit delices the following programme.					
Total Spend by Program 2014-2018	Income \$	Expenditure \$	Base Expenditure \$	Project Expenditure \$	Total Nett \$
Catchment program		14,990	14,990		14,990
Community and Cultural program	-97,600	264,990	264,990		167,390
Customer and Community Relations program	-59,740	13,490,100	13,430,100	60,000	13,430,360
Governance and Civic program	-39,590	15,014,720	14,454,720	560,000	14,975,130
Internal Corporate Services program	-248,750,960	69,138,700	55,480,320	13,658,380	-179,612,260
Land Use Planning program		7,340	7,340		7,340
Open Space, Sport & Recreation program	-391,080	51,610	51,610		-339,470
Organisational Development program	-20,460	1,072,190	1,072,190		1,051,730
Property Portfolio program	-11,148,220	21,257,080	15,681,480	5,575,600	10,108,860
Regulatory program	-9,580	959,010	959,010		949,430
Risk Management program	-1,413,870	10,676,470	10,646,470	30,000	9,262,600
Strategic City program	-51,400	828,650	788,650	40,000	777,250
Outcome Total	-261,982,500	132,775,850	112,851,870	19,923,980	-129,206,650

^{*}Note: Highlighted numbers are those that have changed due to the SRV proposal, the efficiency savings and additional revenue. 44

Outcome: A City Of Progressive Leadership (SRV - 7%, including 3% rate pegging)

Our progress on this outcome will be measured against the following goals:

GOAL ONE

Our city is well led and managed.

STRATEGIES

To lead, govern and regulate in an ethical, equitable, transparent and accountable way.

To be responsive to the changing needs of our community.

To unite decision makers to deliver.

GOAL TWO

The City of Ryde will deliver value for money services for our community and our customers.

STRATEGIES

To optimise value for money and deliver responsible spending across all of our services.

To provide our customers with a continuously improving best practice service.

To use knowledge and foresight to strategically plan and deliver services to meet the changing needs of our city.

GOAL THREE

Our residents trust their council, feel well informed, heard, valued and involved in the future of their city.

STRATEGIES

To make our community aware of things happening in their city that impact on their daily lives.

To engage and consult with the whole community to ensure they have a voice, and that feedback is captured and considered.

To deliver a brand identity for our city that engages the community and promotes its positive attributes and direction.

Operational plan projects for 2014/15

Program / projects	Responsible Service Unit	Budget \$ 2014/15	
Customer and Community Rel	ations Program		
eBusiness - Smart Forms	Communications & Media	10,000	
Internal Corporate Services Program			
Information Technology Renewals	Information Systems	712,000	
Risk Management Program			
Electronic Incident Reporting - WH&S	Risk and Audit	20,000	
Corruption Prevention System	Risk and Audit	10,000	

Operational plan projects for 2014/15

Program / projects	Responsible Service Unit	Budget \$ 2014/15
Internal Corporate Services Pr	rogram	
Plant & Fleet Purchases	Business Infrastructure	2,550,000
Property Portfolio Program		
Outdoor Advertising	Business Infrastructure	150,000
Development		
Civic Precinct Refurbishment	Corporate Services	961,700
Operational Buildings Renewal	Business Infrastructure	50,000
Corporate Buildings Renewals	Corporate Services	40,000
Commercial Buildings Renewal	Business Infrastructure	1,300,000


Operational plan projects for 2014/15

Program / projects Responsible Service Unit		Budget \$ 2014/15		
Customer and Community Relations Program				
Let's Talk Community	Communications &	50,000		
Engagement	Media			

^{*}Note: Highlighted numbers are those that have changed due to the SRV proposal, the efficiency savings and additional revenue.



- A City Of Liveable Neighbourhoods
- MB A City Of Wellbeing
- A City Of Prosperity
- **A City of Environmental Sensitivity**
- C A City Of Connections
- **A City Of Harmony and Culture**
- A City Of Progressive Leadership



1. Open Space, Sport and Recreation Program (Base Case - 3% rate pegging only)

Developing, delivering, maintaining and managing all our sports, recreation, outdoor, open spaces and natural areas infrastructure, services and facilities.

	2014/15 Target	Reporting Frequency
% of project milestones met on time	90%	Annually (Reported Quarterly)
No. of visitors to RALC	780,000	Annually (Reported Quarterly)
Number of participants in organised sport on Council's active open space areas	500,000	Annually (Reported Quarterly)
% customer satisfaction with requests/reports	Baseline year	Annually (Reported Quarterly)
% compliance with pool water bacteriological criteria at the RALC	100%	Annually
% community satisfaction with passive parks and playgrounds	>=80% (baseline year)	Every two years
% community satisfaction with sportsgrounds and ovals	>=75% (baseline year)	Every two years
% community satisfaction with swimming pools RALC facilities	>=70% (baseline year)	Every two years
% community satisfaction with protecting the natural environment	>=66% (baseline year)	Every two years
% community satisfaction with tree management Public / Private trees	>=45% (baseline year)	Every two years

	2014/2015 Budget \$	2015/2016 Projection \$	2016/2017 Projection \$	2017/2018 Projection \$	2014-2018 Total \$	Related Outcome
Total value Open Space, Sport & Recreation program	12,737,210	12,377,360	11,238,690	11,389,580	47,742,840	
1.2 BASE BUDGET						
Income	-7,215,560	-7,403,150	-7,595,640	-7,793,120	-30,007,470	LN WB ES
Expense	15,750,030	16,236,910	16,849,830	17,292,650	66,129,420	LN WB ES
Total Base Budget	8,534,470	8,833,760	9,254,190	9,499,530	36,121,950	
1.3 PROJECTS EXPENDITURE BUD	GET					
Active in Ryde Program Implementation	10,930	5,000			15,930	WB
Protecting Biodiversity in Ryde	60,000				60,000	ES
Plan for sustainable management of sport	125,000				125,000	WB
Street Tree Planting Program	75,000	75,000	75,000	77,250	302,250	LN
Park & Open Space Tree Planting Program	28,710		33,900		62,610	ES
Delineation of Natural Area	12,500	13,000			25,500	ES
ELS Hall Park #1 - Synthetic Surface	230,000	1,400,000			1,630,000	WB
Shrimptons Creek - termite infestation	70,000				70,000	ES
Implementation of Children Play Plan - P2	1,500,000				1,500,000	WB
Refurbishment Banjo Paterson Park Wharf	200,000				200,000	С
Sportsfield Floodlighting Renewal		210,000	200,000	200,000	610,000	WB
Sportsfield Renewal & Upgrade	710,270	750,000	750,000	792,500	3,002,770	WB
RALC Asset Renewal	188,000	240,000	125,000	145,000	698,000	WB
Sportsground Amenities Renewal & Upgrade	491,730	350,000	300,000	300,000	1,441,730	WB
Playground Construction & Renewal	300,600	300,600	300,600	175,300	1,077,100	WB
Sportsground Subsidence Program	200,000	200,000	200,000	200,000	800,000	
Total Projects Budget	4,202,740	3,543,600	1,984,500	1,890,050	11,620,890	

1. Open Space, Sport and Recreation Program (Base Case - 3% rate pegging only continued)

1.4 CAPITAL WORKS SCHEDULES *Note: Only known projects are shown, contingencies are not shown.

RALC Asset Renewal

2014/15	Budget \$
Total 2014/15	188,000
RALC Asset Renewal - Probes on Dulcomete	
Rectifications to Wave Plant Room Duct W	
Stadium Netting	
Pool Inflatable	
Staff Room Upgrade	
2015/16	Budget \$
Total 2015/16	240,000
Centre Painting	
Upgrade Electrical Switchboards	
2016/17	Budget \$
Total 2016/17	125,000
Change Rooms Renovations - RALC	
Pool Pumps	
Lighting Upgrade	
Data Projector for Function Room	
2017/18	Budget \$
Total 2017/18	145,000
Centre Painting	
Staff Room Upgrade	
Air conditioner / ventilation system	
PA System	
Handrails	
Centre televisions	
Total RALC Asset Renewal	698,000

Sportsfield Renewal & Upgrade

2014/15	Budget \$
Total 2014/15	710,270
Morrison Bay Park #4	
ELS Hall Park #2	
Meadowbank Park #2 & #3	
Westminster Oval	
North Ryde Park	
Marsfield Park #1 & #2	
Meadowbank Netball Courts	
Magdala Park #1	
Fitness Equipment	
2015/16	Budget \$
Total 2015/16	750,000
2016/17	Budget \$
Total 2016/17	750,000
2017/18	Budget \$
Total 2017/18	792,500
Total Sportsfield Renewal & Upgrade	3,002,770
Sportsfield Floodlighting Renewal	
2015/16	Budget \$
Total 2015/16	210,000
Upgrade of existing lighting at Eastwood	
2016/17	Budget \$
Total 2016/17	200,000
2017/18	Budget \$
Total 2017/18	200,000
Total Sportsfield Floodlighting Renewal	610,000
<u> </u>	

Sportsground Amenities Renewal & Upgrade

2014/15	Budget \$
Total 2014/15	491,730
Meadowbank Park #2	
ELS Hall Park Indoor Community Sports Centre	
Morrison Bay Park	
Pioneer Park	
Eastwood Croquet Club	
2015/16	Budget \$

Total Sportsground Amenities Renewal & Upgrade	1,441,730
Total 2017/18	300,000
2017/18	Budget \$
Total 2016/17	300,000
2016/17	Budget \$
Total 2015/16	350,000
2015/16	Budget \$

Playground Construction & Renewal

Total Playground Construction & Renewal	1,077,100
Total 2017/18	175,300
2017/18	Budget \$
Total 2016/17	300,600
2016/17	Budget \$
Total 2015/16	300,600
2015/16	Budget \$
Total 2014/15	300,600
2014/15	Budget \$

1. Open Space, Sport and Recreation Program (SRV - 7%, including 3% rate pegging)

Developing, delivering, maintaining and managing all our sports, recreation, outdoor, open spaces and natural areas infrastructure, services and facilities.

	2014/15 Target	Reporting Frequency
% of project milestones met on time	90%	Annually (Reported Quarterly)
No. of visitors to RALC	780,000	Annually (Reported Quarterly)
Number of participants in organised sport on Council's active open space areas	500,000	Annually (Reported Quarterly)
% customer satisfaction with requests/reports	Baseline year	Annually (Reported Quarterly)
% compliance with pool water bacteriological criteria at the RALC	100%	Annually
% community satisfaction with passive parks and playgrounds	>=80% (baseline year)	Every two years
% community satisfaction with sportsgrounds and ovals	>=75% (baseline year)	Every two years
% community satisfaction with swimming pools RALC facilities	>=70% (baseline year)	Every two years
% community satisfaction with protecting the natural environment	>=66% (baseline year)	Every two years
% community satisfaction with tree management Public / Private trees	>=45% (baseline year)	Every two years

	2014/2015	2015/2016	2016/2017	2017/2018	2014-2018	Related
	Budget \$	Projection \$	Projection \$	Projection \$	Total \$	Outcome
Total value Open Space, Sport & Recreation program	12,737,210	12,058,570	11,558,700	12,147,920	48,502,400	
1.2 BASE BUDGET						
Income	-7,215,560	-7,403,150	-7,595,640	-7,793,120	-30,007,470	LN WB ES
Expense	15,750,030	15,918,120	16,519,840	16,950,990	65,138,980	LN WB ES
Total Base Budget	8,534,470	8,514,970	8,924,200	9,157,870	35,131,510	
1.3 PROJECTS EXPENDITURE BUD	GET					
Active in Ryde Program Implementation	10,930	5,000			15,930	WB
Protecting Biodiversity in Ryde	60,000				60,000	ES
Plan for sustainable management of sport	125,000				125,000	WB
Street Tree Planting Program	75,000	75,000	75,000	77,250	302,250	LN
Park & Open Space Tree Planting Program	28,710		33,900		62,610	ES
Delineation of Natural Area	12,500	13,000			25,500	ES
ELS Hall Park #1 - Synthetic Surface	230,000	1,400,000			1,630,000	WB
Shrimptons Creek - termite infestation	70,000				70,000	ES
Implementation of Children Play Plan - P2	1,500,000				1,500,000	WB
Refurbishment Banjo Paterson Park Wharf	200,000				200,000	С
Sportsfield Floodlighting Renewal		210,000	200,000	200,000	610,000	WB
Sportsfield Renewal & Upgrade	710,270	750,000	1,000,000	1,292,500	3,752,770	WB
RALC Asset Renewal	188,000	240,000	125,000	145,000	698,000	WB
Sportsground Amenities Renewal & Upgrade	491,730	350,000	300,000	300,000	1,441,730	WB
Playground Construction & Renewal	300,600	300,600	700,600	775,300	2,077,100	WB
Sportsground Subsidence Program	200,000	200,000	200,000	200,000	800,000	ES
Total Projects Budget	4,202,740	3,543,600	2,634,500	2,990,050	13,370,890	

1. Open Space, Sport and Recreation Program (SRV - 7%, including 3% rate pegging continued)

1.4 CAPITAL WORKS SCHEDULES *Note: Only known projects are shown, contingencies are not shown.

698,000

2014/15	Budget \$
Total 2014/15	188,000
RALC Asset Renewal - Probes on Dulcomete	
Rectifications to Wave Plant Room Duct W	
Stadium Netting	
Pool Inflatable	
Staff Room Upgrade	
2015/16	Budget \$
Total 2015/16	240,000
Centre Painting	
Upgrade Electrical Switchboards	
2016/17	Budget \$
Total 2016/17	125,000
Change Rooms Renovations - RALC	
Pool Pumps	
Lighting Upgrade	
Data Projector for Function Room	
2017/18	Budget \$
Total 2017/18	145,000
Centre Painting	
Staff Room Upgrade	
Air conditioner / ventilation system	
PA System	
Handrails	
Centre televisions	

Sportsfield Renewal & Upgrade	
2014/15	Budget \$
Total 2014/15	710,270
Morrison Bay Park #4	
ELS Hall Park #2	
Meadowbank Park #2 & #3	
Westminster Oval	
North Ryde Park	
Marsfield Park #1 & #2	
Meadowbank Netball Courts	
Magdala Park #1	
Fitness Equipment	
2015/16	Budget \$
Total 2015/16	750,000
2016/17	Budget \$
Total 2016/17	1,000,000
2017/18	Budget \$
Total 2017/18	1,192,500
Total Sportsfield Renewal & Upgrade	3,752,770
Sportsfield Floodlighting Renewal	
2015/16	Budget \$
Total 2015/16	210,000
Upgrade of existing lighting at Eastwood	
2016/17	Budget \$
Total 2016/17	200,000
2017/18	Budget \$
Total 2017/18	200,000
Total Sportsfield Floodlighting Renewal	610,000

2014/15	Budget \$
Total 2014/15	491,730
Meadowbank Park #2	
ELS Hall Park Indoor Community Sports Centre	
Morrison Bay Park	
Pioneer Park	
Eastwood Croquet Club	
2015/16	Budget \$
Total 2015/16	350,000
2016/17	Budget \$
Total 2016/17	300,000
2017/18	Budget \$
Total 2017/18	300,000
Total Sportsground Amenities Renewal & Upgrade	1,441,730
Playground Construction & Renewal	
2014/15	Budget \$
Total 2014/15	300,600
2015/16	Budget \$
Total 2015/16	300,600
2016/17	Budget \$
Total 2016/17	700,600
2017/18	Budget \$
Total 2017/18	775,300
Total Playground Construction & Renewal	2,077,100

Total RALC Asset Renewal

2. Roads Program (Base Case - 3% rate pegging only)

Managing and maintaining our roads, bridges and retaining walls.

	2014/15 Target	Reporting Frequency
% of project milestones met on time	90%	Annually (Reported Quarterly)
% community satisfaction with maintaining local roads	>=51% (baseline year)	Every two years
% of road pavement network that are condition level 4 or better	Baseline Year	Annually

	2014/2015 Budget \$	2015/2016 Projection \$	2016/2017 Projection \$	2017/2018 Projection \$	2014-2018 Total \$	Related Outcome
Total value Roads program	10,095,590	10,249,450	10,306,760	10,525,230	41,177,030	
2.2 BASE BUDGET						
Income	-2,460,770	-2,524,740	-2,590,380	-2,657,740	-10,233,630	С
Expense	7,996,590	8,077,240	8,284,560	8,613,930	32,972,320	С
Total Base Budget	5,535,820	5,552,500	5,694,180	5,956,190	22,738,690	
2.3 PROJECTS EXPENDITU	IRE BUDGET					
Heavy Patching	250,000	257,500	265,230	273,180	1,045,910	С
Road Resurfacing Renewal	2,731,820	2,813,770	2,879,670	2,630,060	11,055,320	С
Road Kerb Renewal	1,468,680	1,450,680	1,467,680	1,485,500	5,872,540	С
Bridge Upgrade/Renewal	109,270	175,000		180,300	464,570	С
Total Projects Budget	4,559,770	4,696,950	4,612,580	4,569,040	18,438,340	

2. Roads Program (Base Case - 3% rate pegging only continued)

2.4 CAPITAL WORKS SCHEDULES *Note: Only known projects are shown, contingencies are not shown.

Road Resurfacing Renewal

2014/15	Budget \$	Beattie Avenue (North Road - Blaz	xland Road)	
Total for 2014/15	2,731,820	Boyce Street (Twin Road - Fisher A	Avenue)	
Frederick Street (Henry Street - Arnold Street)		Boyce Street (Fisher Avenue - Kep	ppel Road)	
Hermitage Road (Goodwin Street - Orchard Street)		Clermont Avenue (Aeolus Avenue - Jennifer Street)		
Vimiera Road (Complete north of Waterloo Road)		Clermont Avenue (Jennifer Street - North Road)		
Blaxland Road (Devlin Street - Parkes Street)		Cobham Avenue (Victoria Road - Johnson Avenue)		
Champion Road (Deeble Street - Tennyson Road)		Cobham Avenue (Batten Avenue	- Parer Street)	
Morrison Road (Charles Street - Boulton Street)		Frederick Street (Arnold Street - P	otts Street)	
Terry Road (Ryde) (Goodwin Street - Orchard Street)		Lovell Road, North Road, Quarry R	Road Roundabout	
Shaftsbury Road (Clanwilliam Street - Trelawney Street)		Melville Street (Blaxland Road - N	Nount Street)	
Shaftsbury Road (Rutledge Street - Clanwilliam Street)		Melville Street (Goodwin Street -	Parkes Street)	
Gallard Street (Heard Street - Richmond Street)		North Road (Eulo Parade - Heath	Street)	
Goodwin Street (Melville Street - Hermitage Road)		Quarry Road (Olive Street - North	Road)	
Gladstone Avenue (Cul De Sac (E) - Cowell Street)		Quarry Road (Small's Road - Heath Street)		
Goodwin Street (Mahon Street - Hermitage Road)		Suttor Avenue (Belmore Street - Church Street)		
North Road (Blaxland Road - Eulo Parade)		Twin Road (Lane Cove Road - Gou	ılding Road)	
North Road (Longview Street - Balaclava Road)		Twin Road (Wicks Road - Badajoz	Road)	
Rex Street (Federal Road - Grand Avenue)		Twin Road (Badajoz Road - Cressy	/ Road)	
Terry Road (Ryde) (Commissioners Road)		Trelawney Street (Rutledge Street	- Clanalpine Street)	
Waterview Street (Osborne Avenue - Cul De Sac)		2016/17		Budget \$
Cox's Road (Conrad Street -Shaw Street)		Total for 2016/17		2,879,670
Cox's Road (Pittwater Road - Conrad Street)		Bronhill Avenue (Pittwater Road -	Cul de Sac)	
2015/16	Budget \$	Chatham Road(Dickson Avenue -	Victoria Road)	
Total for 2015/16	2,813,770	Church Street (Wandoo Avenue - Willandra Street)		
Watts Road (Ronald Avenue - North Road)		Doomben Avenue (Ball Ave- House Number 4)		
Perkins Street (Cusack Street - Darvall Road)		Falconer Street (Victoria Road - Mulvihill Street)		
Read Street (Clanwilliam St - Warrawong Street)		Meriton Street (Victoria Road - Morrison Road)		
Richmond Street (Mason Street - Doig Ave)		Wicks Road (Epping Road - Water	rloo Road)	
Richmond Street (Doig Avenue - Maycock Street)		Wicks Road (Barr Street - Epping	Road)	

Wolger Road (Kuppa Road - Lane Cove Road)	
Bank Street (Union Street - Constitution Road)	
Bayview Street (Beach Street - Cul De Sac)	
Bayview Street (Teemer Street - Beach St)	
Belmore Street (Victoria Road - Willandra Street)	
Benson Street (Clarke Street - Cul De Sac)	
Brian Street (Cul De Sac (N) - Ellen Street)	
Epping Avenue (Wingate Avenue - Terry Road)	
Fourth Avenue (Cul De Sac (W) - Ryedale Road)	
Constitution Road (Hamilton Crescent)	
Constitution Road (Belmore Street - Hamilton Crescent)	
Forrest Road (Malvina Street - Cul de Sac)	
Gordon Crescent (East Parade -Sixth Avenue)	
Quarry Road (Aeolus Avenue - Small's Road)	
Quarry Road (Badajoz Road - Pidding Road)	
Winbourne Street (Hermoyne Street - House)	
Winbourne Street (House No.43 - Farnell Street)	
Winbourne Street (Farnell Street - Marsden Road)	
Wicks Road (Pittwater Road - End)	
2017/18	Budget \$

Total for 2017/18

Total Road Resurfacing Renewal

Budget \$ **2,630,060**

11,055,320

2. Roads Program (Base Case - 3% rate pegging only continued)

2.4 CAPITAL WORKS SCHEDULES *Note: Only known projects are shown, contingencies are not shown.

Road Kerb Renewal

2014/15	Budget \$	2017/18	Budget \$
Total for 2014/15	1,468,680	Total for 2017/18	1,485,500
North Road (Fonti Street - Longview Street)		Total Road Kerb Renewal	5,872,540
Quarry Road (Pidding Road - Niara Street)		Bridge Upgrade/Renewal	
Pittwater Road (No. 214 - Field of Mars)		2014/15	Budget \$
Blenheim Road (Pittwater Road - Morshead Street)		Total 2014/15	109,270
Goulding Road (Fisher Avenue - Twin Road)		Burnett Walk Footbridge, Darvall F	Park -
Morrison Road (Church Street - Belmore Street)		Cressy Road Footbridge over Kitty	's Creek
Pavement testing & design for 2015/16 projects		2015/16	Budget \$
Andrew Street(Macintosh Street - Wharf Road)		Total 2015/16	175,000
2015/16	Budget \$	Culvert over Charity Creek - Meac	lowbank
Total for 2015/16	1,450,680	2017/18	Budget \$
Adelaide Street (Victoria Road - Bennett Street)		Total 2017/18	180,300
Andrew Street (Macintosh Street - Wharf Road)		Total Bridge Upgrade/Renewal	464,570
Hermitage Road (Goodwin Street - Orchard Street)			
North Road (Norma Avenue - Fonti Street)			
Quarry Road (Cressy Road - Badajoz Road)			
Pavement testing & design for 2016/17 projects			
2016/17	Budget \$		
Total for 2016/17	1,467,680		
Gardener Avenue (Quarry Road - Bidgee Road)			
Kent Road (Baringa Street - Milroy Street)			
Kent Road (Pindari Street - Gibb Street)			
Lawrence Street (Winbourne St - Cul De Sac)			
Pidding Road (Quarry Road - Cressy Road)			
Quarry Road (Cressy Road - Badajoz Road)			
Pavement testing & design for 2017/18 projects			

2. Roads Program (SRV - 7%, including 3% rate pegging)

Managing and maintaining our roads, bridges and retaining walls.

	2014/15 Target	Reporting Frequency
% of project milestones met on time	90%	Annually (Reported Quarterly)
% community satisfaction with maintaining local roads	>=51% (baseline year)	Every two years
% of road pavement network that are condition level 4 or better	Baseline Year	Annually

	2014/2015 Budget \$	2015/2016 Projection \$	2016/2017 Projection \$	2017/2018 Projection \$	2014-2018 Total \$	Related Outcome
Total value Roads program	10,095,590	14,019,130	14,685,510	15,856,750	54,656,980	
2.2 BASE BUDGET						
Income	-2,460,770	-2,529,890	-2,595,670	-2,663,160	-10,249,490	С
Expense	7,996,590	10,059,740	10,318,600	10,700,870	39,075,800	С
Total Base Budget	5,535,820	7,529,850	7,722,930	8,037,710	28,826,310	
2.3 PROJECTS EXPENDI	TURE BUDGET	•				
Heavy Patching	250,000	257,500	265,230	273,180	1,045,910	C
Road Resurfacing Renewal	2,731,820	4,606,100	5,029,670	5,630,060	17,997,650	С
Road Kerb Renewal	1,468,680	1,450,680	1,667,680	1,735,500	6,322,540	С
Bridge Upgrade/Renewal	109,270	175,000		180,300	464,570	С
Total Projects Budget	4,559,770	6,489,280	6,962,580	7,819,040	25,830,670	

2. Roads Program (SRV - 7%, including 3% rate pegging continued)

2.4 CAPITAL WORKS SCHEDULES *Note: Only known projects are shown, contingencies are not shown.

Budget \$

Road Resurfacing Renewal

2014/15

		.,
Total for 2014/15	2,731,820	Boyce Street (Twin Road
Frederick Street (Henry Street - Arnold Street)		Brian Street (Cul De Sac
Hermitage Road (Goodwin Street - Orchard Street)		Bronhill Avenue (Pittwate
Vimiera Road (Complete north of Waterloo Road)		Chatham Road(Dickson
Blaxland Road (Devlin Street - Parkes Street)		Church Street (Wandoo
Champion Road (Deeble Street - Tennyson Road)		Clermont Avenue (Aeolu
Morrison Road (Charles Street - Boulton Street)		Clermont Avenue (Jennif
Terry Road (Ryde) (Goodwin Street - Orchard Street)		Cobham Avenue (Batten
Shaftsbury Road (Clanwilliam Street - Trelawney Street)	Cobham Avenue (Victori
Shaftsbury Road (Rutledge Street - Clanwilliam Street)		Doomben Avenue (Ball A
Gallard Street (Heard Street - Richmond Street)		Falconer Street (Victoria
Goodwin Street (Melville Street - Hermitage Road)		Frederick Street (Arnold
Gladstone Avenue (Cul De Sac (E) - Cowell Street)		Lovell Road, North Road,
Goodwin Street (Mahon Street - Hermitage Road)		Melville Street (Blaxland
North Road (Blaxland Road - Eulo Parade)		Melville Street (Goodwin
North Road (Longview Street - Balaclava Road)		Meriton Street (Victoria
Rex Street (Federal Road - Grand Avenue)		North Road (Eulo Parade
Terry Road (Ryde) (Commissioners Road)		Perkins Street (Cusack St
Waterview Street (Osborne Avenue - Cul De Sac)		Quarry Road (Olive Stree
Cox's Road (Conrad Street -Shaw Street)		Quarry Road (Small's Roa
Cox's Road (Pittwater Road - Conrad Street)		Read Street (Clanwilliam
2015/16	Budget \$	Richmond Street (Doig A
Total for 2015/16	4,606,100	Richmond Street (Masor
Bank Street (Union Street - Constitution Road)		Suttor Avenue (Belmore
Bayview Street (Beach Street - Cul De Sac)		Trelawney Street (Rutled
Bayview Street (Teemer Street - Beach St)		Twin Road (Badajoz Road
Beattie Avenue (North Road - Blaxland Road)	_	Twin Road (Lane Cove Ro

Boyce Street (Fisher Avenue - Keppel Road)
Boyce Street (Twin Road - Fisher Avenue)
Brian Street (Cul De Sac (N) - Ellen Street)
Bronhill Avenue (Pittwater Road - Cul de Sac)
Chatham Road(Dickson Avenue - Victoria Road)
Church Street (Wandoo Avenue - Willandra Street)
Clermont Avenue (Aeolus Avenue - Jennifer Street)
Clermont Avenue (Jennifer Street - North Road)
Cobham Avenue (Batten Avenue - Parer Street)
Cobham Avenue (Victoria Road - Johnson Avenue)
Doomben Avenue (Ball Ave- House Number 4)
Falconer Street (Victoria Road - Mulvihill Street)
Frederick Street (Arnold Street - Potts Street)
Lovell Road, North Road, Quarry Road Roundabout
Melville Street (Blaxland Road - Mount Street)
Melville Street (Goodwin Street - Parkes Street)
Meriton Street (Victoria Road - Morrison Road)
North Road (Eulo Parade - Heath Street)
Perkins Street (Cusack Street - Darvall Road)
Quarry Road (Olive Street - North Road)
Quarry Road (Small's Road - Heath Street)
Read Street (Clanwilliam St - Warrawong Street)
Richmond Street (Doig Avenue - Maycock Street)
Richmond Street (Mason Street - Doig Ave)
Suttor Avenue (Belmore Street - Church Street)
Trelawney Street (Rutledge Street - Clanalpine Street)
Twin Road (Badajoz Road - Cressy Road)
Twin Road (Lane Cove Road - Goulding Road)
Twin Road (Wicks Road - Badajoz Road)

Watts Road (Ronald Avenue - North Road)	
Wicks Road (Barr Street - Epping Road)	
Wicks Road (Epping Road - Waterloo Road)	
Wolger Road (Kuppa Road - Lane Cove Road)	
2016/17	Budget \$
Total for 2016/17	5,029,670
Anthony Road (Park Avenue - West Parade (Nth))	
Anzac Avenue (Mahon Street - Goodwin Street)	
Baringa Street (Trevitt Road - Kent Road)	
Barr Street (Avon Road - Larkard Street)	
Bayview Street (Morrison Road - Teemer Street)	
Bellevue Avenue (Bencoolen Avenue - Fernvale Aven	nue)
Belmore Street (Victoria Road - Willandra Street)	
Bergin Street (Wentworth Road - Allars Street)	
Beverly Crescent (Carmen Street - Lucinda Road)	
Brabyn Street (School Gate 2 - Russell Street)	
Chatham Road (Buena Vista Avenue - Park Avenue)	
Constitution Road (Belmore Street - Hamilton Cresce	ent)
Constitution Road (Hamilton Crescent - Bowden Stre	eet)
Cressy Road (Neil Street - Cox'S Road)	
Cressy Road (Wellington Road - Quarry Road)	
Crowley Crescent (Lancaster Avenue - Cobham Avenue	nue)
Cutler Parade (Betty Hendry Parade - Farrington Para	ade)
Cutler Parade (Edmondson Street - Betty Hendry Par	ade)
Cutler Parade (Farrington Parade - Chauvel Street)	
Dalton Avenue (Blaxland Road - Denistone Road)	
Darvall Road (Sindel Street - Victoria Road)	
Dorothy Street (Bridge Road - Ronald Avenue)	
Edgar Street (Blaxland Road - Welby Street)	

Benson Street (Clarke Street - Cul De Sac)

2. Roads Program (SRV - 7%, including 3% rate pegging continued)

2.4 CAPITAL WORKS SCHEDULES *Note: Only known projects are shown, contingencies are not shown.

LIT CAI I IAL WORKS SCIIL DOLLS NOW.	my known projec	ts are shown, contingencies are not shown.					
Elston Avenue (Cul De Sac (N) - Ryedale Road)		Booth Street (Herring Road - Dora Street)	Macpherson Street (Macpherson Lane - See Street)				
Epping Avenue (Wingate Avenue - Terry Ro		Bowden Street (Thorn Street - Constitution Road)	Mahon Street (Goodwin Street - Anzac Avenue)				
Federal Road (Rex Street - House Number 20)		Bowden Street (Victoria Road - Thorn Street)	Margaret Street (Potts Street - Karen Moras Drive)				
Flinders Road (Bridge Road - Cave Avenue)		Brush Road (Rutledge Street - Denman Street)	Marilyn Street (Amelia Street - Folkard Street)				
Flinders Road (Change Of Surface - Ada Street)		Burmah Road (Chatham Road - Simla Road)	Maxim Street (Hughes Street - Gaza Road)				
Forrest Road (Malvina Street - CuldeSac)		Cheers Street (Darvall Road - Brush Road)	May Street (Blaxland Road - Ball Avenue)				
Genner Street (Mirool Street - Perkins Street)		Clanwilliam Street (Shaftsbury Road - Coronation Avenue)	Meadow Crescent (Bank Street - Stage 1)				
Goodwin Street (Terry Road (Ryde) - Anzac Avenue)	Clarke Street (Mount Street - Goodwin Street)	Mellor Street (Mulvihill Street - Macpherson Street)				
Gordon Crescent (East Parade -Sixth Aven		Clive Road (Lakeside Road - Hillview Road)	Milham Avenue (Oakes Avenue - Bligh Street)				
Goulding Road (Bruce Street - Macleay Street)		College Street (Orient Street - Frank Street)	Milne Street (Badajoz Road - John Miller Street)				
High Street (Kennedy Street - The Strand)		Crescent Avenue (Buffalo Road - Princes Street)	Mons Avenue (Constitution Road - Rex Street)				
Holt Street (Napier Crescent - David Avenue)		Daffodil Street (Cul De Sac (N) - Fig Place)	Mons Avenue (Rex Street - Annie Lane)				
Quarry Road (Aeolus Avenue - Small's Roa		Darvall Road (Rutledge Street - Denman Street)	Myra Avenue (Lane Cove Road - Adam Street)				
Quarry Road (Badajoz Road - Pidding Road		Donovan Street (Bridge Road - North Road)	Olive Street (Ronald Avenue - Rocca Street)				
Quarry Road (Cressy Road - Badajoz Road)		Dunbar Street (Samuel Street - Samuel Street)	Pellisier Road (Mcgowan Street - Putney Parade)				
Wicks Road (Pittwater Road - End)		Ellen Street (Ronald Avenue - Lyle Street)	Pittwater Road (Clarence Street - Gilda Street)				
Winbourne Street (Farnell Street - Marsden Road)		Fawcett Street (Zola Avenue - Warren Street)	Pittwater Road (Rene Street - Stranger'S Creek)				
Winbourne Street (Hermoyne Street - House no 43)	1	Gallard Street (Jackson Crescent - Heard Street)	Primrose Avenue (Belmore Street - Addington Avenue)				
Winbourne Street (House No.43 - Farnell Street)		Griffiths Avenue (Griffith Lane - Parkes Street)	Ryrie Street (Betty Hendry Parade - Collins Street)				
2017/18	Budget \$	Herbert Street (Linton Lane - Falconer Street)	Ryrie Street (Morshead Street - Epping Road)				
Total for 2017/18	5,630,060	Hermitage Road (Herbert Street - Hermitage Lane)	Salerwong Place (Goulding Road - Salerwong Place)				
Aeolus Avenue (Quarry Road - Clermont Avenue)		Irvine Crescent (Victoria Road - Providence Road)	Simpson Street (Church Street - Regent Street)				
Aitchandar Road (Redshaw Street - Buffalo Road)		John Miller Street (Lock Street - Bird Street)	Sindel Street (Clifton Street - Darvall Road)				
Andrew Street (Adelaide Road - Macintosh Street)		Kathleen Street (Beatrice Street - House Number 11)	Tennyson Road (Brereton Street - Osgathorpe Road)				
Anzac Avenue (Pennant Avenue - Beltana Street)		Kings Road (Brabyn Street - Henderson Street)	Wentworth Road (Campbell Street - Rutledge Street)				
Balaclava Road (Abuklea Road - Raymond Street)		Lancaster Avenue (Crowley Crescent - Cobham Avenue)	Wentworth Road (Rutledge Street - Rowe Street)				
Balaclava Road (Gordon Street - Blaxland Road)		Lancaster Avenue (Parer Street - Wharf Road (Gladesville))	Westminister Road (Ryde Road - Oates Avenue)				
Balaclava Road (Irene Crescent - North Road)		Larkard Street (Barr Street - Lorna Avenue)	Total Road Resurfacing Renewal 17,997,				
Balaclava Road (Lincoln Street - Irene Crescent)		Lorna Avenue (Folkard Street - Amelia Street)					
Balaclava Road (Raymond Street - Lincoln Street)		Lucinda Road (Herring Road - Beverly Crescent)					

2. Roads Program (SRV - 7%, including 3% rate pegging continued)

2.4 CAPITAL WORKS SCHEDULES *Note: Only known projects are shown, contingencies are not shown.

Road Kerb Renewal

2014/15	Budget \$	2017/18	Budget \$
Total for 2014/15	1,468,680	Total for 2017/18	1,735,500
North Road (Fonti Street - Longview Street)		Badajoz Road (Cox's Road - Pacey Avenue)	
Quarry Road (Pidding Road - Niara Street)		Badajoz Road (Milne Street - Quarry Road)	
Pittwater Road (No. 214 - Field of Mars)		Badajoz Road (Pacey Avenue - Twin Road)	
Blenheim Road (Pittwater Road - Morshead Street)		Badajoz Road (Twin Road - Nerang Street)	
Goulding Road (Fisher Avenue - Twin Road)		Beach Street (Bayview Street - Kemp Street)	
Morrison Road (Church Street - Belmore Street)		Belmore Street (Parkes Street - Allan Avenue)	
Pavement testing & design for 2015/16 projects		Desmond Street (Abuklea Road - Raymond Street)	
Andrew Street(Macintosh Street - Wharf Road)		Morrison Road (Linsley Street - Ross Street)	
2015/16	Budget \$	Morrison Road (Meriton Street - Linsley Street)	
Total for 2015/16	1,450,680	Pavement testing & design for 2018/19 program	
Adelaide Street (Victoria Road - Bennett Street)		Total Road Kerb Renewal	6,322,540
Andrew Street (Macintosh Street - Wharf Road)		Bridge Upgrade/Renewal	
Hermitage Road (Goodwin Street - Orchard Street)		2014/15	Budget \$
North Road (Norma Avenue - Fonti Street)		Total 2014/15	109,270
Quarry Road (Cressy Road - Badajoz Road)		Burnett Walk Footbridge, Darvall Park -	
Pavement testing & design for 2016/17 projects		Cressy Road Footbridge over Kitty's Creek	
2016/17	Budget \$	2015/16	Budget \$
Total for 2016/17	1,667,680	Total 2015/16	175,000
Gardener Avenue (Quarry Road - Bidgee Road)		Culvert over Charity Creek - Meadowbank	
Kent Road (Baringa Street - Milroy Street)		2017/18	Budget \$
Kent Road (Pindari Street - Gibb Street)		Total 2017/18	180,300
Lawrence Street (Winbourne St - Cul De Sac)		Total Bridge Upgrade/Renewal	464,570
Pidding Road (Quarry Road - Cressy Road)			
Quarry Road (Cressy Road - Badajoz Road)			
Pavement testing & design for 2017/18 projects			

3. Property Portfolio Program (Base Case - 3% rate pegging only)

Developing, managing and maintaining our portfolio of corporate, commercial and civic properties.

	2014/15 Target	Reporting Frequency
% of project milestones met on time	90%	Annually (Reported Quarterly)
% of Nett return on all commercial properties	TBD	Annually

	2014/2015 Budget \$	2015/2016 Projection \$	2016/2017 Projection \$	2017/2018 Projection \$	2014-2018 Total \$	Related Outcome	
Total value Property Portfolio program	3,917,330	2,633,410	2,524,930	2,393,460	11,469,130		
3.2 BASE BUDGET							
Income	-2,265,140	-2,414,040	-2,506,810	-2,601,960	-9,787,950	PL	
Expense	3,680,770	3,826,350	4,028,640	4,145,720	15,681,480	PL	
Total Base Budget	1,415,630	1,412,310	1,521,830	1,543,760	5,893,530		
3.3 PROJECTS EXPENDITURE BUDGET							
Outdoor Advertising Development	150,000				150,000	PL	
Civic Centre Refurbishment	961,700	1,031,100	813,100	658,200	3,464,100	PL	
Corporate Buildings Renewals	40,000	40,000	40,000	40,000	160,000	PL	
Commercial Buildings Renewal	1,300,000	100,000	100,000	100,000	1,600,000	PL	
Operational Buildings Renewal	50,000	50,000	50,000	51,500	201,500	PL	
Total Projects Budget	2,501,700	1,221,100	1,003,100	849,700	5,575,600		

3. Property Portfolio Program (Base Case - 3% rate pegging only continued)

3.4 CAPITAL WORKS SCHEDULES *Note: Only known projects are shown, contingencies are not shown.

Corporate Buildings Renewals

Budget \$
40,000
Budget \$
40,000
Budget \$
40,000
Budget \$
40,000
160,000

Commercial Buildings Renewal

2014/15	Budget \$
Total 2014/15	1,300,000
6 Reserve St, West Ryde	
2015/16	Budget \$
Total 2015/16	100,000
2016/17	Budget \$
Total 2016/17	100,000
2017/18	Budget \$
Total 2017/18	100,000
Total Commercial Buildings Renewal	1,600,000

Operational Buildings Renewals

operational banamgo ite	
2014/15	Budget \$
Total 2014/15	50,000
2015/16	Budget \$
Total 2015/16	50,000
2016/17	Budget \$
Total 2016/17	50,000
2017/18	Budget \$
Total 2017/18	51,500
Total Operational Buildings Renewals	201,500

3. Property Portfolio Program (SRV - 7%, including 3% rate pegging)

Developing, managing and maintaining our portfolio of corporate, commercial and civic properties.

	2014/15 Target	Reporting Frequency
% of project milestones met on time	90%	Annually (Reported Quarterly)
% of Nett return on all commercial properties	TBD	Annually

	2014/2015 Budget \$	2015/2016 Projection \$	2016/2017 Projection \$	2017/2018 Projection \$		Related Outcome
Total value Property Portfolio program	3,917,330	2,231,790	2,112,870	1,970,680	10,232,670	
3.2 BASE BUDGET						
Income	-2,265,140	-2,815,660	-2,918,870	-3,024,740	-11,024,410	PL
Expense	3,680,770	3,826,350	4,028,640	4,145,720	15,681,480	PL
Total Base Budget	1,415,630	1,010,690	1,109,770	1,120,980	4,657,070	
3.3 PROJECTS EXPENDITURE BUDGET						
Outdoor Advertising Development	150,000				150,000	PL
Civic Centre Refurbishment	961,700	1,031,100	813,100	658,200	3,464,100	PL
Corporate Buildings Renewals	40,000	40,000	40,000	40,000	160,000	PL
Commercial Buildings Renewal	1,300,000	100,000	100,000	100,000	1,600,000	PL
Operational Buildings Renewal	50,000	50,000	50,000	51,500	201,500	PL
Total Projects Budget	2,501,700	1,221,100	1,003,100	849,700	5,575,600	

4. Catchment Program (Base Case - 3% rate pegging only)

Managing, monitoring and maintaining water quality and reuse, our stormwater and natural waterways.

	2014/15 Target	Reporting Frequency
% of project milestones met on time	90%	Annually (Reported Quarterly)
% community satisfaction with stormwater management	baseline year 2015	Every two years
% of monitored waterways that meet the Aquatic Stream health index	N/A	Annually
% of stormwater assets that are condition level 4 or better	Baseline Year	Annually

	2014/2015 Budget \$	2015/2016 Projection \$	2016/2017 Projection \$	2017/2018 Projection \$	2014-2018 Total \$	Related Outcome
Total value Catchment program	5,571,620	6,740,300	5,910,720	6,188,180	24,410,820	
4.2 BASE BUDGET						
Income	-27,170	-27,870	-28,600	-29,350	-112,990	ES
Expense	3,741,150	3,890,310	3,994,830	4,150,530	15,776,820	ES PL
Total Base Budget	3,713,980	3,862,440	3,966,230	4,121,180	15,663,830	
4.3 PROJECTS EXPENDITURE BUDG	SET					
Stormwater Asset Replacement Renewal	764,910	787,860	811,490	900,000	3,264,260	ES
Stormwater Improvement Works Renewal	1,092,730	2,090,000	1,133,000	1,167,000	5,482,730	ES
Total Projects Budget	1,857,640	2,877,860	1,944,490	2,067,000	8,746,990	

4. Catchment Program (continued)

4.4 CAPITAL WORKS SCHEDULES *Note: Only known projects are shown, contingencies are not shown. **Stormwater Asset Replacement Renewal Stormwater Improvement Wo**

2014/15	Budget \$
Total for 2014/15	764,910
Twin Road	
Anthony Road	
Pickford Street	
11 First Avenue	
Higginbotham Road	
Parklands Road	
Melba Drive	
Eastwood Culvert	
2015/16	Budget \$
Total for 2015/16	787,860
Blaxland Road	
Crimea Road Drainage Amplification	
Pit Replacement	
Byron Avenue, Ryde	
2016/17	Budget \$
Total for 2016/17	811,490
Pit Replacement	
2017/18	Budget \$
Total for 2017/18	900,000
Pit Replacement	
Total Stormwater Asset Replacement Renewal	3,264,260

Stormwater Improvement Works Renewal

2014/15	Budget \$
Total for 2014/15	1,092,730
Buffalo and Kitty's Creek Study	
Parramatta River - Ryde Catchment Study	
Detention Basin at Waterloo Park	
Overland Flow Works - Santa Rosa Park	
Lower ground levels - Waterloo Road	
Darvall Road	
Brush Farm park	
Water Quality & Riparian Improvements	
Gregory Street	
2015/16	Budget \$
Total for 2015/16	2,090,000
Buffalo and Kitty's Creek Study	
Parramatta River - Ryde Catchment Study	
Debris Control Structure - Waterloo	
East Parade	
Water Quality & Riparian Improvements	
Local Flooding Improvement	
Delange Road	
2016/17	Budget \$
Total for 2016/17	1,133,000
Buffalo and Kitty's Creek Study	
Parramatta River - Ryde Catchment Study	
Water Quality & Riparian Improvements	
Local Flooding Improvement	
Meriton Street Upgrade	
Parry Park Upgrade	

2017/18	Budget \$
Total for 2017/18	1,167,000
Buffalo and Kitty's Creek Study	
Parramatta River – Ryde Catchment Study	
ocal Flooding Improvement	
Princes Street	
Water Quality and Riparian Improvements	
Total Stormwater Improvement Works Renewal	5,482,730

4. Catchment Program (SRV - 7%, including 3% rate pegging)

Managing, monitoring and maintaining water quality and reuse, our stormwater and natural waterways.

	2014/15 Target	Reporting Frequency
% of project milestones met on time	90%	Annually (Reported Quarterly)
% community satisfaction with stormwater management	baseline year 2015	Every two years
% of monitored waterways that meet the Aquatic Stream health index	N/A	Annually
% of stormwater assets that are condition level 4 or better	Baseline Year	Annually

	2014/2015 Budget \$	2015/2016 Projection \$	2016/2017 Projection \$	2017/2018 Projection \$	2014-2018 Total \$	Related Outcome
Total value Catchment program	5,571,620	6,559,610	6,225,340	6,997,980	25,354,550	
4.2 BASE BUDGET						
Income	-27,170	-27,870	-28,600	-29,350	-112,990	ES
Expense	3,741,150	3,709,620	3,809,450	3,960,330	15,220,550	ES PL
Total Base Budget	3,713,980	3,681,750	3,780,850	3,930,980	15,107,560	
4.3 PROJECTS EXPENDITURE BUDG	SET					
Stormwater Asset Replacement Renewal	764,910	787,860	1,311,490	1,900,000	4,764,260	ES
Stormwater Improvement Works Renewal	1,092,730	2,090,000	1,133,000	1,167,000	5,482,730	ES
Total Projects Budget	1,857,640	2,877,860	2,444,490	3,067,000	10,246,990	

4. Catchment Program (SRV - 7%, including 3% rate pegging continued)

4.4 CAPITAL WORKS SCHEDULES *Note: Only known projects are shown, contingencies are not shown.

Stormwater Asset Replacement Renewal

2014/15	Budget \$
Total for 2014/15	764,910
Twin Road	
Anthony Road	
Pickford Street	
11 First Avenue	
Higginbotham Road	
Parklands Road	
Melba Drive	
Eastwood Culvert	
2015/16	Budget \$
Total for 2015/16	787,860
Blaxland Road	
Crimea Road Drainage Amplification	
Pit Replacement	
Byron Avenue, Ryde	
2016/17	Budget \$
Total for 2016/17	1,311,490
Bellamy Avenue	
Emu Street	
Shackel Ave	
Amiens Street	
Anzac Avenue (Lund Street)	
Potts Street (Cnr Tyagarah)	
2017/18	Budget \$
Total for 2017/18	1,900,000
Bank Street	
Colston Street	
Coxs Road	
Windsor Street	
Libya Place	

Total Stormwater Asset Replacement Renewal	4,764,260
River Avenue (River Ln)	
Brabyn Street (Cnr Kings)	
David Avenue	
Monash Rd (Opp Buffalo)	
Farm Street	
Delange Road (Chadwick - Pellisier)	
Bellamy Avenue	
Melba Drive (Portius Park)	
Anzac Avenue (Mahon - Commissioners)	
Lane Cove Road	
74 Belmore Street	
Booth Street	
Western Creasant	
Waterloo Road	
Taranto Road	

Stormwater Improvement Works Renewal

2014/15	Budget \$
Total for 2014/15	1,092,730
Buffalo and Kitty's Creek Study	
Parramatta River - Ryde Catchment Study	
Detention Basin at Waterloo Park	
Overland Flow Works - Santa Rosa Park	
Lower ground levels - Waterloo Road	
Darvall Road	
Brush Farm park	
Water Quality & Riparian Improvements	
Gregory Street	

2015/16	Budget \$
Total for 2015/16	2,090,000
Buffalo and Kitty's Creek Study	
Parramatta River – Ryde Catchment Study	
Debris Control Structure - Waterloo	
East Parade	
Water Quality & Riparian Improvements	
Local Flooding Improvement	
Delange Road	
2016/17	Budget \$
Total for 2016/17	1,133,000
Buffalo and Kitty's Creek Study	
Parramatta River - Ryde Catchment Study	
Water Quality & Riparian Improvements	
Local Flooding Improvement	
Meriton Street Upgrade	
Parry Park Upgrade	
2017/18	Budget \$
Total for 2017/18	1,167,000
Buffalo and Kitty's Creek Study	
Parramatta River - Ryde Catchment Study	
Local Flooding Improvement	
Princes Street	
Water Quality and Riparian Improvements	
Total Stormwater Improvement Works Renewal	5,482,730

5. Centres and Neighbourhood Program (road reserve links and non road reserve links) (Base Case - 3% rate pegging only)

Developing, delivering, maintaining and managing all our public domain infrastructure, facilities and place management.

	2014/15 Target	Reporting Frequency
% of project milestones met on time	90%	Annually (Reported Quarterly)
% community satisfaction with cleanliness of town centres	>=63% (baseline year)	Every two years
% community satisfaction with street lighting	>=58% (baseline year)	Every two years
% community satisfaction with public art	>=50% (baseline year)	Every two years
% community satisfaction with graffiti removal	>=44% (baseline year)	Every two years
% community satisfaction with renewal of town centres	baseline year 2015	Every two years
% community satisfaction with public toilets	>=36% (baseline year)	Every two years

	2014/2015 Budget \$	2015/2016 Projection \$	2016/2017 Projection \$	2017/2018 Projection \$	2014-2018 Total \$	Related Outcome
Total value Centres and Neighbourhood program	5,321,220	5,676,230	3,654,220	5,285,300	19,936,770	
5.2 BASE BUDGET						
Income	-400,820	-411,240	-421,930	-432,900	-1,666,890	C LN P
Expense	2,797,040	2,928,930	3,016,150	3,158,200	11,900,320	C LN P
Total Base Budget	2,396,220	2,517,690	2,594,220	2,725,300	10,233,430	
5.3 PROJECTS EXPENDITURE BUDGET						
Pedestrian Accessibility & Mobility Plan		120,000		60,000	180,000	С
TMA for Macquarie Park	250,000	250,000	250,000	250,000	1,000,000	P
Footpath Upgrade - Byfield St Macq Park			500,000		500,000	P
Multi Function Poles in Macquarie Park	225,000	225,000			450,000	P
Public Domain Upgrade Lane Cove (east)	600,000	600,000			1,200,000	P
Public Domain Upgrade Waterloo Rd	250,000				250,000	P
Ped Acces & Mobility Plan - Macquarie Park	100,000	100,000			200,000	С
Ped Acces & Mobility Plan Imp - East/Central Wards, West Ryde		250,000	250,000	250,000	750,000	С
Footpath Upgrade Delhi Rd				700,000	700,000	Р
Neighbourhood Centre Renewal	500,000	113,540	60,000		673,540	LN
Town Centre Upgrade Renewal	1,000,000	1,500,000		1,300,000	3,800,000	P
Total Projects Budget	2,925,000	3,158,540	1,060,000	2,560,000	9,703,540	

5. Centres and Neighbourhood Program (continued)

5.4 CAPITAL WORKS SCHEDULES *Note: Only known projects are shown, contingencies are not shown.

Neighbourhood Centre Renewal

2014/15	Budget \$
Total for 2014/15	500,000
Quarry Road Centre	
Sager Place Centre	
2015/16	Budget \$
Total for 2015/16	113,540
Sager Place Centre	
2016/17	Budget \$
Total for 2016/17	60,000
Allars Street Centre	
Total Neighbourhood Centre Renewal	673,540

Town Centre Upgrade Renewal

2014/15	Budget \$
Total for 2014/15	1,000,000
Rowe Street- construction	
2015/16	Budget \$
Total for 2015/16	1,500,000
Rowe Street- construction	
2017/18	Budget \$
Total for 2017/18	1,300,000
Victoria Road Gladesville - design and construction	
Total Town Centre Upgrade Renewal	3,800,000

5. Centres and Neighbourhood Program (road reserve links and non road reserve links) SRV - 7%, including 3% rate pegging

Developing, delivering, maintaining and managing all our public domain infrastructure, facilities and place management.

	2014/15 Target	Reporting Frequency
% of project milestones met on time	90%	Annually (Reported Quarterly)
% community satisfaction with cleanliness of town centres	>=63% (baseline year)	Every two years
% community satisfaction with street lighting	>=58% (baseline year)	Every two years
% community satisfaction with public art	>=50% (baseline year)	Every two years
% community satisfaction with graffiti removal	>=44% (baseline year)	Every two years
% community satisfaction with renewal of town centres	baseline year 2015	Every two years
% community satisfaction with public toilets	>=36% (baseline year)	Every two years

	2014/2015 Budget \$	2015/2016 Projection \$	2016/2017 Projection \$	2017/2018 Projection \$	2014-2018 Total \$	Related Outcome
Total value Centres and Neighbourhood program	5,321,220	5,569,090	3,543,830	5,171,550	19,605,690	
5.2 BASE BUDGET						
Income	-400,820	-406,870	-417,450	-428,300	-1,653,440	C LN P
Expense	2,797,040	2,817,420	2,901,280	3,039,850	11,555,590	C LN P
Total Base Budget	2,396,220	2,410,550	2,483,830	2,611,550	9,902,150	
5.3 PROJECTS EXPENDITURE BUDGET						
Pedestrian Accessibility & Mobility Plan		120,000		60,000	180,000	С
TMA for Macquarie Park	250,000	250,000	250,000	250,000	1,000,000	P
Footpath Upgrade - Byfield St Macq Park			500,000		500,000	P
Multi Function Poles in Macquarie Park	225,000	225,000			450,000	P
Public Domain Upgrade Lane Cove (east)	600,000	600,000			1,200,000	P
Public Domain Upgrade Waterloo Rd	250,000				250,000	P
Ped Acces & Mobility Plan - Macquarie Park	100,000	100,000			200,000	С
Ped Acces & Mobility Plan Imp - East/Central Wards, West Ryde		250,000	250,000	250,000	750,000	С
Footpath Upgrade Delhi Rd				700,000	700,000	Р
Neighbourhood Centre Renewal	500,000	113,540	60,000		673,540	LN
Town Centre Upgrade Renewal	1,000,000	1,500,000		1,300,000	3,800,000	Р
Total Projects Budget	2,925,000	3,158,540	1,060,000	2,560,000	9,703,540	·

6. Library Program (Base Case - 3% rate pegging only)

Delivering all our library services.

	2014/15 Target	Reporting Frequency
% of project milestones met on time	90%	Annually (Reported Quarterly)
% customer satisfaction of library users satisfied with quality of service	Baseline year	Annually (Reported Quarterly)
No. of library loans per capita (combined Ryde/Hunters Hill population is utilised)	8.3	Annually (Reported Quarterly)
No. of visits to the library annually	900,000	Annually (Reported Quarterly)
% community satisfaction with library services	>=86% (baseline year)	Every two years

	2014/2015 Budget \$	2015/2016 Projection \$	2016/2017 Projection \$	2017/2018 Projection \$	2014-2018 Total \$	Related Outcome
Total value Library program	5,677,730	6,046,370	6,155,610	6,325,050	24,204,760	
6.2 BASE BUDGET						
Income	-949,100	-973,780	-999,080	-1,025,070	-3,947,030	HC WB
Expense	6,062,830	6,238,000	6,426,190	6,620,930	25,347,950	HC WB
Total Base Budget	5,113,730	5,264,220	5,427,110	5,595,860	21,400,920	
6.3 PROJECTS EXPENDITURE BUDG	SET					
Library Laptops for Community Training		8,100			8,100	НС
Library Books	425,000	437,750	473,000	487,190	1,822,940	НС
Digital Enhancement for Libraries	33,000	36,300	26,500	34,000	129,800	WB
RFID equipment replacement			129,000	83,000	212,000	WB
Community Buildings Renewals - Libraries	106,000	300,000	100,000	125,000	631,000	WB
Total Projects Budget	564.000	782.150	728.500	729.190	2.803.840	

6. Library Program (Base Case - 3% rate pegging only continued)

6.4 CAPITAL WORKS SCHEDULES *Note: Only known projects are shown, contingencies are not shown.

Community Buildings Renewals - Libraries

2014/15	Budget \$
Total for 2014/15	106,000
2015/16	Budget \$
Total for 2015/16	300,000

West Ryde Library refurbishment

2016/17	Budget \$
Total for 2016/17	100,000
2017/18	Budget \$
Total for 2017/18	125,000
Total Community Buildings Renewals - Libraries	631,000

6. Library Program (SRV - 7%, including 3% rate pegging)

Delivering all our library services.

	2014/15 Target	Reporting Frequency
% of project milestones met on time	90%	Annually (Reported Quarterly)
% customer satisfaction of library users satisfied with quality of service	Baseline year	Annually (Reported Quarterly)
No. of library loans per capita (combined Ryde/Hunters Hill population is utilised)	8.3	Annually (Reported Quarterly)
No. of visits to the library annually	900,000	Annually (Reported Quarterly)
% community satisfaction with library services	>=86% (baseline year)	Every two years

	2014/2015 Budget \$	2015/2016 Projection \$	2016/2017 Projection \$	2017/2018 Projection \$	2014-2018 Total \$	Related Outcome
Total value Library program	5,677,730	5,984,300	6,091,910	6,259,700	24,013,640	
6.2 BASE BUDGET						
Income	-949,100	-974,730	-1,000,070	-1,026,080	-3,949,980	HC WB
Expense	6,062,830	6,176,880	6,363,480	6,556,590	25,159,780	HC WB
Total Base Budget	5,113,730	5,202,150	5,363,410	5,530,510	21,209,800	
6.3 PROJECTS EXPENDITURE BUDG	GET					
Library Laptops for Community Training		8,100			8,100	нс
Library Books	425,000	437,750	473,000	487,190	1,822,940	нс
Digital Enhancement for Libraries	33,000	36,300	26,500	34,000	129,800	WB
RFID equipment replacement			129,000	83,000	212,000	WB
Community Buildings Renewals - Libraries	106,000	300,000	100,000	125,000	631,000	WB
Total Projects Budget	564.000	782.150	728.500	729.190	2.803.840	

7. Governance and Civic Program (Base Case - 3% rate pegging only)

Supporting our mayor and councillors; through council process and civic events; and providing guidance on governance to support other areas of council.

	2014/15 Target	Reporting Frequency
% of project milestones met on time	90%	Annually (Reported Quarterly)
Number of known breaches of statutory/council policy requirements	0	Annually (Reported Quarterly)
% of Councillor requests responded to within agreed service standard	95%	Annually (Reported Quarterly)
% of Councillor satisfaction (Average or better response) with the quality of responses provided by the helpdesk	80%	Annually

	2014/2015 Budget \$	2015/2016 Projection \$	2016/2017 Projection \$	2017/2018 Projection \$	2014-2018 Total \$	Related Outcome			
Total value Governance and Civic program	3,506,540	3,594,340	4,249,650	3,787,320	15,137,850				
7.2 BASE BUDGET									
Income	-9,520	-9,770	-10,020	-10,280	-39,590	PL			
Expense	3,516,060	3,604,110	3,699,670	3,797,600	14,617,440	PL WB			
Total Base Budget	3,506,540	3,594,340	3,689,650	3,787,320	14,577,850				
7.3 PROJECTS EXPENDITURE BUDGET									
Provision of Councillor Equipment			40,000		40,000	PL			
Councillor Induction			20,000		20,000	PL			
Election 2016			500,000		500,000	PL			
Total Projects Budget			560,000		560,000				

7. Governance and Civic Program (SRV - 7%, including 3% rate pegging)

Supporting our mayor and councillors; through council process and civic events; and providing guidance on governance to support other areas of council.

	2014/15 Target	Reporting Frequency	
% of project milestones met on time	90%	Annually (Reported Quarterly)	
Number of known breaches of statutory/council policy requirements	0	Annually (Reported Quarterly)	
% of Councillor requests responded to within agreed service standard	95%	Annually (Reported Quarterly)	
% of Councillor satisfaction (Average or better response) with the quality of responses provided by the helpdesk	80%	Annually	

	2014/2015 Budget \$	2015/2016 Projection \$	2016/2017 Projection \$	2017/2018 Projection \$	2014-2018 Total \$	Related Outcome			
Total value Governance and Civic program	3,506,540	3,569,820	4,224,500	3,761,500	15,062,360				
7.2 BASE BUDGET									
Income	-9,520	-9,770	-10,020	-10,280	-39,590	PL			
Expense	3,516,060	3,579,590	3,674,520	3,771,780	14,541,950	PL WB			
Total Base Budget	3,506,540	3,569,820	3,664,500	3,761,500	14,502,360				
7.3 PROJECTS EXPENDITURE BUDGET									
Provision of Councillor Equipment			40,000		40,000	PL			
Councillor Induction			20,000		20,000	PL			
Election 2016			500,000		500,000	PL			
Total Projects Budget			560,000		560,000				

8. Customer and Community Relations Program (Base Case - 3% rate pegging only)

Engaging with our community, all media and community relations, branding and marketing our city and developing and managing all our customer services.

	2014/15 Target	Reporting Frequency
% of project milestones met on time	90%	Annually (Reported Quarterly)
% customer satisfaction with the service provided at the Customer Service Centre	80%	Annually
% customer satisfaction with the service provided at the Ryde Planning and Business Centre	80%	Annually
% of calls to the Customer Call Centre resolved at the first point of contact	85%	Annually (Reported Quarterly)
% community satisfaction with Council's website	>=66% (baseline year)	Every two years
% community satisfaction with provision of council information to the community	>=54% (baseline year)	Every two years
% community satisfaction with community making involvement / participation into Council decisions that directly impact them	>=32% (baseline year)	Every two years

	2014/2015	2015/2016	2016/2017	2017/2018	2014-2018	Related
	Budget \$	Projection \$	Projection \$	Projection \$	Total \$	Outcome
Total value Customer and Community Relations program	3,444,780	3,465,540	3,558,870	3,652,890	14,122,080	
8.2 BASE BUDGET						
Income	-14,340	-14,720	-15,090	-15,480	-59,630	PL
Expense	3,399,120	3,480,260	3,573,960	3,668,370	14,121,710	PL P
Total Base Budget	3,384,780	3,465,540	3,558,870	3,652,890	14,062,080	
8.3 PROJECTS EXPENDITU	JRE BUDGET	•				
eBusiness - Smart Forms	10,000				10,000	PL
Lets Talk Community Engagement	50,000				50,000	PL
Total Projects Budget	60,000				60,000	

8. Customer and Community Relations Program (SRV - 7%, including 3% rate pegging)

Engaging with our community, all media and community relations, branding and marketing our city and developing and managing all our customer services.

OILLENI ORMANCE INDICATORS				
	2014/15 Target	Reporting Frequency		
% of project milestones met on time	90%	Annually (Reported Quarterly)		
% customer satisfaction with the service provided at the Customer Service Centre	80%	Annually		
% customer satisfaction with the service provided at the Ryde Planning and Business Centre	80%	Annually		
% of calls to the Customer Call Centre resolved at the first point of contact	85%	Annually (Reported Quarterly)		
% community satisfaction with Council's website	>=66% (baseline year)	Every two years		
% community satisfaction with provision of council information to the community	>=54% (baseline year)	Every two years		
% community satisfaction with community making involvement / participation into Council decisions that directly impact them	>=32% (baseline year)	Every two years		

	2014/2015 Budget \$	2015/2016 Projection \$	2016/2017 Projection \$	2017/2018 Projection \$	2014-2018 Total \$	Related Outcome
Total value Customer and Community Relations program	3,444,780	3,254,610	3,342,460	3,430,840	13,472,690	
8.2 BASE BUDGET						
Income	-14,340	-14,760	-15,120	-15,520	-59,740	PL
Expense	3,399,120	3,269,370	3,357,580	3,446,360	13,472,430	PL P
Total Base Budget	3,384,780	3,254,610	3,342,460	3,430,840	13,412,690	
8.3 PROJECTS EXPENDI	TURE BUDGET	r				
eBusiness - Smart Forms	10,000				10,000	PL
Lets Talk Community Engagement	50,000				50,000	PL
Total Projects Budget	60,000				60,000	

9. Community and Cultural Program (Base Case - 3% rate pegging only)

Managing all community services, community development, community buildings and events and driving cultural development.

	2014/15 Target	Reporting Frequency
% of project milestones met on time	90%	Annually (Reported Quarterly)
No. of clients using the home modification service	550	Annually (Reported Quarterly)
% customer satisfaction for CoR's immunisation service	90%	Annually
No. of people attending key events and programs conducted by CoR	100,000	Annually (Reported Quarterly)
% capacity of leased halls booked (capacity based on 8 hour booking per day)	60%	Annually (Reported Quarterly)
% capacity of leased meeting rooms booked (capacity based on 8 hour booking per day)	40%	Annually (Reported Quarterly)
% customer satisfaction for CoR's home modification and maintenance service	90%	Annually
% customers satisfied with road safety programs and workshops	Baseline year	Annually
% community satisfaction with community events and festivals	>=73% (baseline year)	Every two years
% community satisfaction with community halls and facilities	>=57% (baseline year)	Every two years
% community satisfaction with support services for seniors	>=48% (baseline year)	Every two years
% community satisfaction with support services for people with disability	>=40% (baseline year)	Every two years
% community satisfaction with Road Safety	baseline year 2015	Every two years

	2014/2015 Budget \$	2015/2016 Projection \$	2016/2017 Projection \$	2017/2018 Projection \$		Related Outcome
Total value Community and Cultural program	3,095,250	2,983,770	3,062,060	3,127,990	12,269,070	
9.2 BASE BUDGET						
Income	-1,567,770	-1,608,540	-1,650,380	-1,693,210	-6,519,900	HC WB LN
Expense	4,183,010	4,282,990	4,411,440	4,531,200	17,408,640	HC WB PL LN
Total Base Budget	2,615,240	2,674,450	2,761,060	2,837,990	10,888,740	
9.3 PROJECTS EXPENDITURE BU	JDGET					
Ryde Youth Theatre Group	30,000				30,000	нс
Community Garden & Nursery	26,520	27,320	15,000	20,000	88,840	WB
Temporary Employment of P/T Officer	84,870				84,870	WB
Community Interactive Indicators website			50,000		50,000	WB
Ryde Remembers - ANZAC	68,620	12,000			80,620	нс
Hungry for Art	20,000	20,000	20,000	20,000	80,000	нс
Community Buildings Renewal	250,000	250,000	216,000	250,000	966,000	WB
Total Projects Budget	480,010	309,320	301,000	290,000	1,380,330	

	2014/15 Target	Reporting Frequency
% community satisfaction with youth programs	>=39% (baseline year)	Every two years
% Not for Profit Sector satisfaction with support provided by CoR	N/A	Every 2 years
% of Community Leased Buildings that are condition level 4 or better	Baseline Year	Annually

9. Community and Cultural Program (Base Case - 3% rate pegging only continued)

9.4 CAPITAL WORKS SCHEDULES *Note: Only known projects are shown, contingencies are not shown.

Community Buildings Renewal

2014/15	Budget \$
Total for 2014/15	250,000
2015/16	Budget \$
Total for 2015/16	250,000
2016/17	Budget \$
Total for 2016/17	216,000
2017/18	Budget \$
Total for 2017/18	250,000
Total Community Buildings Renewal	966,000

9. Community and Cultural Program (SRV - 7%, including 3% rate pegging)

Managing all community services, community development, community buildings and events and driving cultural development.

	2014/15 Target	Reporting Frequency
% of project milestones met on time	90%	Annually (Reported Quarterly)
No. of clients using the home modification service	550	Annually (Reported Quarterly)
% customer satisfaction for CoR's immunisation service	90%	Annually
No. of people attending key events and programs conducted by CoR	100,000	Annually (Reported Quarterly)
% capacity of leased halls booked (capacity based on 8 hour booking per day)	60%	Annually (Reported Quarterly)
% capacity of leased meeting rooms booked (capacity based on 8 hour booking per day)	40%	Annually (Reported Quarterly)
% customer satisfaction for CoR's home modification and maintenance service	90%	Annually
% customers satisfied with road safety programs and workshops	Baseline year	Annually
% community satisfaction with community events and festivals	>=73% (baseline year)	Every two years
% community satisfaction with community halls and facilities	>=57% (baseline year)	Every two years
% community satisfaction with support services for seniors	>=48% (baseline year)	Every two years
% community satisfaction with support services for people with disability	>=40% (baseline year)	Every two years
% community satisfaction with Road Safety	baseline year 2015	Every two years

	2014/2015 Budget \$	2015/2016 Projection \$	2016/2017 Projection \$	2017/2018 Projection \$	2014-2018 Related Total \$ Outcome
Total value Community and Cultural program	3,095,250	2,763,910	2,836,470	2,896,540	11,592,170
9.2 BASE BUDGET					
Income	-1,567,770	-1,710,850	-1,755,340	-1,800,920	-6,834,880 HC WB LN
Expense	4,183,010	4,165,440	4,290,810	4,407,460	17,046,720 HC WB PL LN
Total Base Budget	2,615,240	2,454,590	2,535,470	2,606,540	10,211,840
9.3 PROJECTS EXPENDITURE BU	JDGET				
Ryde Youth Theatre Group	30,000				30,000 HC
Community Garden & Nursery	26,520	27,320	15,000	20,000	88,840 WB
Temporary Employment of P/T Officer	84,870				84,870 WB
Community Interactive Indicators website			50,000		50,000 WB
Ryde Remembers - ANZAC	68,620	12,000			80,620 HC
Hungry for Art	20,000	20,000	20,000	20,000	80,000 HC
Community Buildings Renewal	250,000	250,000	216,000	250,000	966,000 wb
Total Projects Budget	480,010	309,320	301,000	290,000	1,380,330

	2014/15 Target	Reporting Frequency
% community satisfaction with youth programs	>=39% (baseline year)	Every two years
% Not for Profit Sector satisfaction with support provided by CoR	N/A	Every 2 years
% of Community Leased Buildings that are condition level 4 or better	Baseline Year	Annually

10. Risk Management Program (Base Case - 3% rate pegging only)

Managing all legal services, procurement and internal auditing, assessing and managing business continuity, risk and disaster management.

2014/15 Target	Reporting Frequency
90%	Quarterly
	Target

	2014/2015 Budget \$	2015/2016 Projection \$	2016/2017 Projection \$	2017/2018 Projection \$	2014-2018 Total \$	Related Outcome
Total value Risk Management program	2,416,600	2,457,690	2,528,280	2,601,160	10,003,730	
10.2 BASE BUDGET						
Income	-339,980	-348,820	-357,880	-367,190	-1,413,870	PL
Expense	2,726,580	2,806,510	2,886,160	2,968,350	11,387,600	PL ES
Total Base Budget	2,386,600	2,457,690	2,528,280	2,601,160	9,973,730	
10.3 PROJECTS EXPENDIT	URE BUDGE	г				
Corruption Prevention System	10,000				10,000	PL
Electronic Incident Reporting - WH&S	20,000				20,000	PL
Total Projects Budget	30,000				30,000	

11. Paths and Cycleways Program (Base Case - 3% rate pegging only)

Developing, managing and maintaining our footpaths and cycleways.

	2014/15 Target	Reporting Frequency
% of project milestones met on time	90%	Annually (Reported Quarterly)
% community satisfaction with cycleways maintenance	>=54% (baseline year)	Every two years
% community satisfaction with footpaths maintenance	>=50% (baseline year)	Every two years
% of paths and cycleways that are condition 4 or better	Baseline Year	Annually

	2014/2015 Budget \$	2015/2016 Projection \$	2016/2017 Projection \$	2017/2018 Projection \$	2014-2018 Total \$	Related Outcome
Total value Paths and Cycleways program	4,418,830	3,965,880	3,859,710	4,210,200	16,454,620	
11.2 BASE BUDGET						
Income	-34,920	-35,820	-36,760	-37,710	-145,210	С
Expense	2,414,840	2,499,870	2,587,380	2,663,410	10,165,500	C
Total Base Budget	2,379,920	2,464,050	2,550,620	2,625,700	10,020,290	
11.3 PROJECTS EXPENDITURE BU	IDGET					
Bus Shelters - new	43,710	45,020	46,370	47,760	182,860	С
Bus Stop DDA compliance	87,420	90,040	92,740	95,520	365,720	С
Bus Stop Seats - new	32,780	33,770	34,780	35,820	137,150	С
Cycleways Construction Expansion	200,000	206,000	212,180	218,500	836,680	С
Footpath Construction Renewal	500,000	337,000	128,020	387,900	1,352,920	С
Footpath Construction Expansion	550,000	790,000	795,000	799,000	2,934,000	С
Footpath construction Plassey Rd	400,000				400,000	С
Footpath construction Julius Ave	225,000				225,000	С
Total Projects Budget	2,038,910	1,501,830	1,309,090	1,584,500	6,434,330	

11. Paths and Cycleways Program (Base Case - 3% rate pegging only continued)

11.4 CAPITAL WORKS SCHEDULES *Note: Only known projects are shown, contingencies are not shown.

Cycleways Construction Expansion

2014/15	Budget \$
Total for 2014/15	200,000
2015/16	Budget \$
Total for 2015/16	206,000
2016/17	Budget \$
Total for 2016/17	212,180
2017/18	Budget \$
Total for 2017/18	218,500
Total Cycleways Construction Expansion	836,680

Footpath Construction Renewal

2014/15	Budget \$
Total for 2014/15	500,000
2015/16	Budget \$
Total for 2015/16	337,000
2016/17	Budget \$
Total for 2016/17	128,020
2017/18	Budget \$
Total for 2017/18	387,900
Total Footpath Construction Renewal	1,352,920

Footpath Construction - Expansion

2014/15	Budget \$
Total for 2014/15	550,000
Collins Street (Ryrie Street - Wicks Road)	
Threlfall Street (North Road - Hunts Ave)	
Adelaide Street (James Street - Meadowbank)	
Moira Avenue (Mimos Street - Mirool Street)	
Parklands Road (Whiteside Street - Trevitt Road)	
Pembroke Road (Vimiera Road - Mawarra Crescent))
Plassey Road (Delhi Rd to Bend Stage 1)	
Samuel Street (No.63 - No.39, Samuel Street)	

Ryedale Road (No 2a - No 28 (Reserve))	
Trevitt Road (No.23, Trevitt Road)	
Callaghan Street (No.7, Badajoz Road)	
North Road (Clermont Avenue - Heath Street)	
Marsden Road (No.101 - No.133 Marsden Road)	
2015/16	Budget
Total for 2015/16	790,000
Lucinda Road (Herring Road - Cul-de-sac)	
Murray Street (Moira Street - Shaftsbury	
Punt Road (Ashburn Place - Banjo Pattison)	
Winbourne Street (No.35 - No.53 Winbourne Street)
Bayview Street (Teemer Street - Beach Street)	
Nerang Street (Twin Road - Badajoz Road)	
Plassey Road (Delhi Rd to Bend Stage 1)	
Cheers Street (No.15, Brush Road)	
Clanwilliam St (Shaftsbury to Coronation Road)	
Clifton Street (No.6, Sindel Street)	
Julius Avenue (No.6, driveway - Delhi Road)	
North Road (Eulo Parade - Clermont Avenue)	
Sindel Street (Darvall Road - Brush Road)	
Flinders Road (Bridge Rd - No.34 Flinders Road)	
Morvan Street (Moira St - No.15 & No.18)	
Morvan Street (Moira Ave to Shaftsbury Road)	
Wharf Road (Andrew St to Koonadan Reserve)	
2016/17	Budget
Total for 2016/17	795,000
Karnak Street (Hollis Avenue - Russell Street)	
N	

Northcott Street (Bridge Road - Mavis Street)

Aitchandar Road (Buffalo Road - Bidgee Road)

Marsden Road (No.55 - No.101, Marsden Road)

Ida Street (Mitchell Street - Walker Street)
Irene Crescent (Balaclava Road (West) -P
Larkard Street (No.11, Cam Street)
Olive Street (Ronald Street - Rocca Street)
Samuel Street (No.39, Samuel - opposite)
Union Street (Maxim Street - Bank Street)
Desmond Street (Raymond St to Abuklea Road)
Jopling Street (Coxs Rd to Blenheim Rd)
Moira Avenue (Victoria Rd to Morvan St)
North Road (No.231 - Threlfall St)
Susan Place (Fonti St to cul-de-sac)

2017/18	Budget			
Total for 2017/18	799,000			
O'Keefe Crescent (Oakes Avenue - Norma Avenue)				
40371 Tobruk Street (Cutler Parade - Edmondson St	reet)			
40623 Cressy Road(Cox's to Kittys Ck)				
40827 Grand Avenue (Constitution Rd to Annie Lar	ne)			
40889 Irene Crescent (Pathway 73 - Balaclava Road)				
40890 Nile Close (Waterloo Rd - Cul de sac)				
40892 Pembroke Road (Mawarra Cres East- Mawarra Cres)				
40893 Pembroke Road (Mawarra Cres West - Crimea Road)				
40965 Beach St(Tennyson to Bayview)				
40966 Benson St(Clarke to Benson Lane)				
40967 Beswick St(Pine to Parklands)				
40968 Cam St(Larkard to Avon)				
Total Footpath Construction - Expansion	2,934,000			

11. Paths and Cycleways Program (SRV - 7%, including 3% rate pegging)

Developing, managing and maintaining our footpaths and cycleways.

	2014/15 Target	Reporting Frequency
% of project milestones met on time	90%	Annually (Reported Quarterly)
% community satisfaction with cycleways maintenance	>=54% (baseline year)	Every two years
% community satisfaction with footpaths maintenance	>=50% (baseline year)	Every two years
% of paths and cycleways that are condition 4 or better	Baseline Year	Annually

	2014/2015 Budget \$	2015/2016 Projection \$	2016/2017 Projection \$	2017/2018 Projection \$	2014-2018 Total \$	Related Outcome
Total value Paths and Cycleways program	4,418,830	4,510,250	4,715,940	5,078,780	18,723,800	
11.2 BASE BUDGET						
Income	-34,920	-35,820	-36,760	-37,710	-145,210	С
Expense	2,414,840	2,844,240	2,943,610	3,031,990	11,234,680	С
Total Base Budget	2,379,920	2,808,420	2,906,850	2,994,280	11,089,470	
11.3 PROJECTS EXPENDITURE B	UDGET					
Bus Shelters - new	43,710	45,020	46,370	47,760	182,860	С
Bus Stop DDA compliance	87,420	90,040	92,740	95,520	365,720	С
Bus Stop Seats - new	32,780	33,770	34,780	35,820	137,150	С
Cycleways Construction Expansion	200,000	206,000	212,180	218,500	836,680	С
Footpath Construction Renewal	500,000	537,000	628,020	887,900	2,552,920	С
Footpath Construction Expansion	550,000	790,000	795,000	799,000	2,934,000	С
Footpath construction Plassey Rd	400,000				400,000	С
Footpath construction Julius Ave	225,000				225,000	С
Total Projects Budget	2,038,910	1,701,830	1,809,090	2,084,500	7,634,330	

11. Paths and Cycleways Program (SRV - 7%, including 3% rate pegging continued)

11.4 CAPITAL WORKS SCHEDULES *Note: Only known projects are shown, contingencies are not shown.

Cycleways Construction Expansion

2014/15	Budget \$
Total for 2014/15	200,000
2015/16	Budget \$
Total for 2015/16	206,000
2016/17	Budget \$
Total for 2016/17	212,180
2017/18	Budget \$
Total for 2017/18	218,500
Total Cycleways Construction Expansion	836,680
Footpath Construction Renewal	
2014/15	Budget \$
Total for 2014/15	500,000
2015/16	Budget \$
Total for 2015/16	537,000
2016/17	Budget \$
Total for 2016/17	628,020
2017/18	Budget \$
Total for 2017/18	887,900
Total Footpath Construction Renewal	2,552,920
Footpath Construction - Expansion	
2014/15	Budget \$
Total for 2014/15	550,000
Collins Street (Ryrie Street - Wicks Road)	
Threlfall Street (North Road - Hunts Ave)	
Adelaide Street (James Street - Meadowbank)	
Moira Avenue (Mimos Street - Mirool Street)	
Parklands Road (Whiteside Street - Trevitt Road)	
Pembroke Road (Vimiera Road - Mawarra Crescent)	

Ryedale Road (No 2a - No 28 (Reserve))	
Trevitt Road (No.23, Trevitt Road)	
Callaghan Street (No.7, Badajoz Road)	
North Road (Clermont Avenue - Heath Street)	
Marsden Road (No.101 - No.133 Marsden Road)	
2015/16	Budget
Total for 2015/16	790,000
Lucinda Road (Herring Road - Cul-de-sac)	
Murray Street (Moira Street - Shaftsbury	
Punt Road (Ashburn Place - Banjo Pattison)	
Winbourne Street (No.35 - No.53 Winbourne Street)	
Bayview Street (Teemer Street - Beach Street)	
Nerang Street (Twin Road - Badajoz Road)	
Plassey Road (Delhi Rd to Bend Stage 1)	
Cheers Street (No.15, Brush Road)	
Clanwilliam St (Shaftsbury to Coronation Road)	
Clifton Street (No.6, Sindel Street)	
Julius Avenue (No.6, driveway - Delhi Road)	
North Road (Eulo Parade - Clermont Avenue)	
Sindel Street (Darvall Road - Brush Road)	
Flinders Road (Bridge Rd - No.34 Flinders Road)	
Morvan Street (Moira St - No.15 & No.18)	
Morvan Street (Moira Ave to Shaftsbury Road)	
Wharf Road (Andrew St to Koonadan Reserve)	
2016/17	Budget
Total for 2016/17	795,000
Karnak Street (Hollis Avenue - Russell Street)	
Northcott Street (Bridge Road - Mavis Street)	
Aitchandar Road (Buffalo Road - Bidgee Road)	
Marsden Road (No.55 - No.101, Marsden Road)	

Ida Street (Mitchell Street - Walker Street)
Irene Crescent (Balaclava Road (West) -P
Larkard Street (No.11, Cam Street)
Olive Street (Ronald Street - Rocca Street)
Samuel Street (No.39, Samuel - opposite)
Union Street (Maxim Street - Bank Street)
Desmond Street (Raymond St to Abuklea Road)
Jopling Street (Coxs Rd to Blenheim Rd)
Moira Avenue (Victoria Rd to Morvan St)
North Road (No.231 - Threlfall St)
Susan Place (Fonti St to cul-de-sac)

2017/18	Budget
Total for 2017/18	799,000
O'Keefe Crescent (Oakes Avenue - Norma Avenue)	
40371 Tobruk Street (Cutler Parade - Edmondson St	reet)
40623 Cressy Road(Cox's to Kittys Ck)	
40827 Grand Avenue (Constitution Rd to Annie Lan	ie)
40889 Irene Crescent (Pathway 73 - Balaclava Road	d)
40890 Nile Close (Waterloo Rd - Cul de sac)	
40892 Pembroke Road (Mawarra Cres East- Mawar	rra Cres)
40893 Pembroke Road (Mawarra Cres West - Crim	ea Road)
40965 Beach St(Tennyson to Bayview)	
40966 Benson St(Clarke to Benson Lane)	
40967 Beswick St(Pine to Parklands)	
40968 Cam St(Larkard to Avon)	
Total Footpath Construction - Expansion	2,934,000

Plassey Road (Delhi Rd to Bend Stage 1)
Samuel Street (No.63 - No.39, Samuel Street)

12. Environmental Program (Base Case - 3% rate pegging only)

Monitoring and managing our environmental performance, developing environmental policy and making our community aware of environmental impact.

12.11 PERFORMANCE INDICATORS					
	2014/15 Target	Reporting Frequency			
% of project milestones met on time	90%	Quarterly			
Equivalent Tonne (et) CO2 saved across organisation from mitigation actions implemented.	400 tonnes	Annually			
% customer satisfaction with the environmental education service	Baseline year	Annually			
% change in energy consumption for all of Council facilities measured against 2003/04 baseline year	< 5%	Annually			
% reduction in Council water consumption across all facilities below 2003/04 base year	15%	Annually			
State of Environment Report completed and compliant with legislation	1	Annually			
% community satisfaction with environmental education programs	>=46% (baseline year)	Every two years			

	2014/2015 Budget \$	2015/2016 Projection \$	2016/2017 Projection \$	2017/2018 Projection \$	2014-2018 Related Total \$ Outcome
Total value Environmental program	743,660	715,770	645,250	664,740	2,769,420
12.2 BASE BUDGET					
Income	-9,900	-10,160	-10,420	-10,700	-41,180 ES
Expense	595,560	610,930	628,170	645,440	2,480,100 ES
Total Base Budget	585,660	600,770	617,750	634,740	2,438,920
12.3 PROJECTS EXPENDITURE BUD	GET				
Youth Waste & Environment Project	25,000	25,000	27,500	30,000	107,500 ES
Lighting Upgrade - Council Facilities	133,000	90,000			223,000 ES
Total Projects Budget	158,000	115,000	27,500	30,000	330,500

12. Environmental Program (SRV - 7%, including 3% rate pegging)

Monitoring and managing our environmental performance, developing environmental policy and making our community aware of environmental impact.

	2014/15 Target	Reporting Frequency
% of project milestones met on time	90%	Quarterly
Equivalent Tonne (et) CO2 saved across organisation from mitigation actions implemented.	400 tonnes	Annually
% customer satisfaction with the environmental education service	Baseline year	Annually
% change in energy consumption for all of Council facilities measured against 2003/04 baseline year	< 5%	Annually
% reduction in Council water consumption across all facilities below 2003/04 base year	15%	Annually
State of Environment Report completed and compliant with legislation	1	Annually
% community satisfaction with environmental education programs	>=46% (baseline year)	Every two years

	2014/2015 Budget \$	2015/2016 Projection \$	2016/2017 Projection \$	2017/2018 Projection \$	2014-2018 Total \$	Related Outcome
Total value Environmental program	743,660	645,590	573,250	590,870	2,553,370	
12.2 BASE BUDGET						
Income	-9,900	-10,160	-10,420	-10,700	-41,180	ES
Expense	595,560	540,750	556,170	571,570	2,264,050	ES
Total Base Budget	585,660	530,590	545,750	560,870	2,222,870	
12.3 PROJECTS EXPENDITURE BUI	OGET					
Youth Waste & Environment Project	25,000	25,000	27,500	30,000	107,500	ES
Lighting Upgrade - Council Facilities	133,000	90,000			223,000	ES
Total Projects Budget	158,000	115,000	27,500	30,000	330,500	

13. Strategic City Program (Base Case - 3% rate pegging only)

Providing strategic direction and planning; and managing the reporting of our corporate performance.

	2014/15 Target	Reporting Frequency
% of project milestones met on time	90%	Quarterly
% community satisfaction with long term planning for the City	>=33% (baseline year)	Every two years

	2014/2015 Budget \$	2015/2016 Projection \$	2016/2017 Projection \$	2017/2018 Projection \$	2014-2018 Total \$	Related Outcome
Total value Strategic City program	269,460	275,890	323,080	290,430	1,158,860	
13.2 BASE BUDGET						
Income	-12,360	-12,680	-13,010	-13,350	-51,400	PL
Expense	281,820	288,570	296,090	303,780	1,170,260	PL
Total Base Budget	269,460	275,890	283,080	290,430	1,118,860	
13.3 PROJECTS EXPENDITURE BUD	GET					
Review of the Community Strategic Plan			40,000		40,000	PL
Total Projects Budget			40,000		40,000	

13. Strategic City Program (SRV - 7%, including 3% rate pegging)

Providing strategic direction and planning; and managing the reporting of our corporate performance.

	2014/15 Target	Reporting Frequency
% of project milestones met on time	90%	Quarterly
% community satisfaction with long term planning for the City	>=33% (baseline year)	Every two years

	2014/2015 Budget \$	2015/2016 Projection \$	2016/2017 Projection \$	2017/2018 Projection \$		Related Outcome
Total value Strategic City program	269,460	151,940	195,900	159,950	777,250	
13.2 BASE BUDGET						
Income	-12,360	-12,680	-13,010	-13,350	-51,400	PL
Expense	281,820	164,620	168,910	173,300	788,650	PL
Total Base Budget	269,460	151,940	155,900	159,950	737,250	
13.3 PROJECTS EXPENDITURE BUDGET						
Review of the Community Strategic Plan			40,000		40,000	PL
Total Projects Budget			40,000		40,000	

14. Land Use Planning Program (Base Case - 3% rate pegging only)

Planning, delivering and managing our land and urban design and enhancing and informing on our heritage

	2014/15 Target	Reporting Frequency
% of project milestones	90%	Quarterly
met on time		

	2014/2015 Budget \$	2015/2016 Projection \$	2016/2017 Projection \$	2017/2018 Projection \$	2014-2018 Total \$	Related Outcome
Total value Land Use Planning program	1,102,740	1,151,010	1,198,910	1,179,300	4,631,960	
14.2 BASE BUDGET						
Income	-119,960	-123,080	-126,280	-129,550	-498,870	LN P
Expense	1,172,700	1,204,090	1,237,440	1,271,600	4,885,830	LN PL HC P
Total Base Budget	1,052,740	1,081,010	1,111,160	1,142,050	4,386,960	
14.3 PROJECTS EXPENDITURE BU	DGET					
Local Environmental Plan Review			87,750	37,250	125,000	LN
Heritage Grants Scheme		20,000			20,000	нс
Macquarie Park Parking Study	50,000	50,000			100,000	P
Total Projects Budget	50,000	70,000	87,750	37,250	245,000	

15. Traffic & Transport Program (Base Case - 3% rate pegging only)

Managing our transport, traffic and car parking; developing sustainable transport options.

	2014/15 Target	Reporting Frequency
% of project milestones met on time	90%	Annually (Reported Quarterly)
No. of passengers transported by Top Ryder Community Bus Service	50,000	Annually (Reported Quarterly)
% Customers Satisfied with CoR's Top Ryder Community Bus Service	Baseline Year	Annually
% community satisfaction with car parking availability	>=39% (baseline year)	Every two years
% community satisfaction with traffic flow and congestion	Baseline year 2015	Every two years

	2014/2015 Budget \$	2015/2016 Projection \$	2016/2017 Projection \$	2017/2018 Projection \$	2014-2018 Total \$	Related Outcome
Total value Traffic & Transport program	2,533,110	1,203,070	1,242,050	1,259,180	6,237,410	
15.2 BASE BUDGET						
Income	-513,080	-526,420	-540,100	-554,150	-2,133,750	С
Expense	1,145,040	1,184,490	1,226,800	1,263,630	4,819,960	С
Total Base Budget	631,960	658,070	686,700	709,480	2,686,210	
15.3 PROJECTS EXPENDITURE	BUDGET					
Top Ryder Community Bus Service	240,000				240,000	С
Traffic Calming Devices	250,000	200,000	200,000	200,000	850,000	С
Traffic Facilities Renewal	211,150	180,000	185,400	174,700	751,250	С
Traffic Facilities Khartoum and Waterloo	1,200,000				1,200,000	С
Car Park Renewal		165,000	169,950	175,000	509,950	С
Total Projects Budget	1,901,150	545,000	555,350	549,700	3,551,200	

15. Traffic & Transport Program (Base Case - 3% rate pegging only continued)

15.4 CAPITAL WORKS SCHEDULES *Note: Only known projects are shown, contingencies are not shown.

Traffic Facilities Renewal

2014/15	Budget \$
Total for 2014/15	211,150
2015/16	Budget \$
Total for 2015/16	180,000
2016/17	Budget \$
Total for 2016/17	185,400
2017/18	Budget \$
Total for 2017/18	174,700
Total Traffic Facilities Renewal	751,250

Car Park Renewal

2015/16	Budget \$
Total for 2015/16	165,000
Watts Road Car Park	
Glen Street Lakeside Road Car Park	
2016/17	Budget \$
Total for 2016/17	169,950
Coulter Street Car Park	
2017/18	Budget \$
Total for 2017/18	175,000
Total Car Park Renewal	509,950

15. Traffic & Transport Program (SRV - 7%, including 3% rate pegging)

Managing our transport, traffic and car parking; developing sustainable transport options.

	2014/15 Target	Reporting Frequency
% of project milestones met on time	90%	Annually (Reported Quarterly)
No. of passengers transported by Top Ryder Community Bus Service	50,000	Annually (Reported Quarterly)
% Customers Satisfied with CoR's Top Ryder Community Bus Service	Baseline Year	Annually
% community satisfaction with car parking availability	>=39% (baseline year)	Every two years
% community satisfaction with traffic flow and congestion	Baseline year 2015	Every two years

	2014/2015 Budget \$	2015/2016 Projection \$	2016/2017 Projection \$	2017/2018 Projection \$	2014-2018 Total \$	Related Outcome
Total value Traffic & Transport program	2,533,110	1,269,920	1,310,650	1,329,540	6,443,220	
15.2 BASE BUDGET						
Income	-513,080	-528,660	-542,400	-556,510	-2,140,650	С
Expense	1,145,040	1,253,580	1,297,700	1,336,350	5,032,670	С
Total Base Budget	631,960	724,920	755,300	779,840	2,892,020	
15.3 PROJECTS EXPENDITURE	E BUDGET					
Top Ryder Community Bus Service	240,000				240,000	С
Traffic Calming Devices	250,000	200,000	200,000	200,000	850,000	С
Traffic Facilities Renewal	211,150	180,000	185,400	174,700	751,250	С
Traffic Facilities Khartoum and Waterloo	1,200,000				1,200,000	С
Car Park Renewal		165,000	169,950	175,000	509,950	С
Total Projects Budget	1,901,150	545,000	555,350	549,700	3,551,200	

16. Economic Development Program (Base Case - 3% rate pegging only)

Business sector and economic development.

	2014/15 Target	Reporting Frequency
% of project milestones met on time	90%	Annually (Reported Quarterly)
% Customers Satisfied with CoR's Business Workshops	Baseline Year	Annually
% community satisfaction with Council's supporting of local jobs and businesses	Baseline year 2015	Every two years

	2014/2015 Budget \$	2015/2016 Projection \$	2016/2017 Projection \$	2017/2018 Projection \$	2014-2018 Total \$	Related Outcome
Total value Economic Development program	260,390	265,420	270,440	275,620	1,071,870	
16.2 BASE BUDGET						
Income	-5,610	-5,760	-5,910	-6,060	-23,340	Р
Expense	176,000	181,180	186,350	191,680	735,210	Р
Total Base Budget	170,390	175,420	180,440	185,620	711,870	
16.3 PROJECTS EXPENDITURE BUDG	SET					
Economic Development Plan Implementation	40,000	40,000	40,000	40,000	160,000	P
Implementation of Macquarie Park Marketing Plan	50,000	50,000	50,000	50,000	200,000	P
Total Projects Budget	90,000	90,000	90,000	90,000	360,000	

17. Organisational Development Program (Base Case - 3% rate pegging only)

Addressing workforce planning, driving culture and performance, assessing process efficiency and overseeing all corporate communications.

	2014/15 Target	Reporting Frequency
% of project milestones met	90%	Quarterly
on time		

	2014/2015 Budget \$	2015/2016 Projection \$	2016/2017 Projection \$	2017/2018 Projection \$	2014-2018 Total \$	Related Outcome
Total value Organisational Development program	262,410	269,840	277,310	285,020	1,094,580	
17.2 BASE BUDGET						
Income	-4,920	-5,050	-5,180	-5,310	-20,460	PL
Expense	267,330	274,890	282,490	290,330	1,115,040	PL
Total Base Budget	262,410	269,840	277,310	285,020	1,094,580	

18. Foreshore Program (Base Case - 3% rate pegging only)

Managing all aspects of our foreshore.

	2014/15 Target	Reporting Frequency
% of project milestones met on time	90%	Quarterly
% of Seawalls that are condition level 4 or better	Baseline Year	Annually

	2014/2015 Budget \$	2015/2016 Projection \$	2016/2017 Projection \$	2017/2018 Projection \$	2014-2018 Total \$	Related Outcome
Total value Foreshore program	530,080	815,710	401,130	646,910	2,393,830	
18.2 BASE BUDGET						
Income						
Expense	210,080	215,710	221,130	226,910	873,830	WB C ES
Total Base Budget	210,080	215,710	221,130	226,910	873,830	
18.3 PROJECTS EXPENDITURE	BUDGET					
Seawalls/Retaining Walls Refurbishment Renewal	320,000	600,000	180,000	420,000	1,520,000	С
Total Projects Budget	320,000	600,000	180,000	420,000	1,520,000	

18. Foreshore Program (Base Case - 3% rate pegging only continued)

18.4 CAPITAL WORKS SCHEDULES *Note: Only known projects are shown, contingencies are not shown.

Seawalls/Retaining Walls Refurbishment Renewal

Kellewal	
2014/2015	Budget \$
Total for 2014/15	320,000
Meadowbank Park	
2015/16	Budget \$
Total for 2015/16	600,000
Morrison Bay Park	
2016/17	Budget \$
Total for 2016/17	180,000
Banjo Paterson Park	
2017/18	Budget \$
Total for 2017/18	420,000
Putney Park	·
Total Car Park Renewal	1,520,000

19. Regulatory Program (Base Case - 3% rate pegging only)

Delivering all our regulatory assessments and activities, including building regulations, environmental regulations, road, parking and footpath enforcement and animal management.

	2014/15 Target	Reporting Frequency
% of project milestones met on time	90%	Annually
		(Reported
		Quarterly)
% Customers satisfied with CoR's	Baseline	Annually
Development Application Service	year	
Total development value of approved development applications (in \$million - cumulative)	N/A	Quarterly
Mean number of DA's processed per person	Greater than 62 annually	Quarterly
DA assessment time (days) - against the Group 3 benchmark (Mean Gross Assessment Time)	76 days (2012-13 Group 3 average)	Quarterly
Mean gross DA determination times: residential alterations and additions (against Group 3 Average)	67 days (2012-13 Group 3 average)	Quarterly
No. of DA's processed within the Group 3 average number of days by category - residential	N/A	Quarterly
Mean gross DA determination times: single new dwelling (against Group 3 Average)	71 days (2012-13 Group 3 average)	Quarterly
No. of DA's processed within the Group 3 average number of days by category - single new dwelling	N/A	Quarterly
Mean gross DA determination times: commercial, retail, office (against Group 3 Average)	74 days (2012-13 Group 3 average)	Quarterly
No. of DA's processed within the Group 3 average number of days by category - commercial	N/A	Quarterly
% Customers Satisfied with CoR's Building Compliance Services.	Baseline Year	Annually

	2014/2015 Budget \$	2015/2016 Projection \$	2016/2017 Projection \$	2017/2018 Projection \$	2014-2018 Total \$	Related Outcome
Total value Regulatory program	386,410	418,360	450,710	482,720	1,738,200	
19.2 BASE BUDGET						
Income	-7,291,890	-7,481,510	-7,676,010	-7,875,590	-30,325,000	LN C PL WB
Expense	7,678,300	7,899,870	8,126,720	8,358,310	32,063,200	LN C PL ES WB
Total Base Budget	386,410	418,360	450,710	482,720	1,738,200	

	2014/15 Target	Reporting Frequency
No. of food premises inspections	1000	Quarterly
% Customers satisfied with CoR's Council's Illegal Dumping, Abandoned Vehicle, and Companion Animal Management Services	Baseline year	Annually
% community satisfaction with animal management	>=57% (baseline year)	Every two years
% community satisfaction with food, health and noise enforcement	>=54% (baseline year)	Every two years
% community satisfaction with traffic & parking enforcement	>=44% (baseline year)	Every two years
% community satisfaction with illegal dumping	>=44% (baseline year)	Every two years
% community satisfaction with development and building applications	Baseline year 2015	Every two years

19. Regulatory Program (SRV - 7%, including 3% rate pegging)

Delivering all our regulatory assessments and activities, including building regulations, environmental regulations, road, parking and footpath enforcement and animal management.

	2014/15 Target	Reporting Frequency
% of project milestones met on time	90%	Annually (Reported Quarterly)
% Customers satisfied with CoR's Development Application Service	Baseline year	Annually
Total development value of approved development applications (in \$million - cumulative)	N/A	Quarterly
Mean number of DA's processed per person	Greater than 62 annually	Quarterly
DA assessment time (days) - against the Group 3 benchmark (Mean Gross Assessment Time)	76 days (2012-13 Group 3 average)	Quarterly
Mean gross DA determination times: residential alterations and additions (against Group 3 Average)	67 days (2012-13 Group 3 average)	Quarterly
No. of DA's processed within the Group 3 average number of days by category - residential	N/A	Quarterly
Mean gross DA determination times: single new dwelling (against Group 3 Average)	71 days (2012-13 Group 3 average)	Quarterly
No. of DA's processed within the Group 3 average number of days by category - single new dwelling	N/A	Quarterly
Mean gross DA determination times: commercial, retail, office (against Group 3 Average)	74 days (2012-13 Group 3 average)	Quarterly
No. of DA's processed within the Group 3 average number of days by category - commercial	N/A	Quarterly
% Customers Satisfied with CoR's Building Compliance Services.	Baseline Year	Annually

	2014/2015 Budget \$	2015/2016 Projection \$	2016/2017 Projection \$	2017/2018 Projection \$	2014-2018 Total \$	Related Outcome
Total value Regulatory program	386,410	241,270	268,980	296,300	1,192,960	
19.2 BASE BUDGET						
Income	-7,291,890	-7,494,130	-7,689,000	-7,888,880	-30,363,900	LN C PL WB
Expense	7,678,300	7,735,400	7,957,980	8,185,180	31,556,860	LN C PL ES WB
Total Base Budget	386,410	241,270	268,980	296,300	1,192,960	

	2014/15 Target	Reporting Frequency
No. of food premises inspections	1000	Quarterly
% Customers satisfied with CoR's Council's Illegal Dumping, Abandoned Vehicle, and Companion Animal Management Services	Baseline year	Annually
% community satisfaction with animal management	>=57% (baseline year)	Every two years
% community satisfaction with food, health and noise enforcement	>=54% (baseline year)	Every two years
% community satisfaction with traffic & parking enforcement	>=44% (baseline year)	Every two years
% community satisfaction with illegal dumping	>=44% (baseline year)	Every two years
% community satisfaction with development and building applications	Baseline year 2015	Every two years

20. Waste and Recycling Program (Base Case - 3% rate pegging only)

Managing our domestic and commercial waste services, educating on and facilitating recycling and disposal services.

	2014/15 Target	Reporting Frequency
% of project milestones met on time	90%	Annually (Reported Quarterly)
% customer satisfaction with CoR's waste management and recycling service for business	Baseline year	Every two years
% tonnes of recycling from all domestic waste services	48%	Annually
% community satisfaction with waste and recycling service	>=86% (baseline year)	Every two years
% community satisfaction with household clean up and collection	>=83% (baseline year)	Every two years

	2014/2015 Budget \$	2015/2016 Projection \$	2016/2017 Projection \$	2017/2018 Projection \$	2014-2018 Total \$	Related Outcome
Total value Waste and Recycling program	1,347,700	-570,160	-1,083,010	-1,276,770	-1,582,240	
20.2 BASE BUDGET						
Income	-17,783,380	-20,347,940	-21,328,730	-22,357,590	-81,817,640	ES
Expense	18,442,080	19,290,780	20,176,720	21,080,820	78,990,400	ES
Total Base Budget	658,700	-1,057,160	-1,152,010	-1,276,770	-2,827,240	
20.3 PROJECTS EXPENDITURE BUE	OGET					
Future Focus Home Waste & Sustainability	65,000	67,000	69,000		201,000	ES
Porters Creek Site Development & Upgrade	624,000	420,000			1,044,000	ES
Total Projects Budget	689,000	487,000	69,000		1,245,000	

20. Waste and Recycling Program (SRV - 7%, including 3% rate pegging)

Managing our domestic and commercial waste services, educating on and facilitating recycling and disposal services.

	2014/15 Target	Reporting Frequency
% of project milestones met on time	90%	Annually (Reported Quarterly)
% customer satisfaction with CoR's waste management and recycling service for business	Baseline year	Every two years
% tonnes of recycling from all domestic waste services	48%	Annually
% community satisfaction with waste and recycling service	>=86% (baseline year)	Every two years
% community satisfaction with household clean up and collection	>=83% (baseline year)	Every two years

	2014/2015 Budget \$	2015/2016 Projection \$	2016/2017 Projection \$	2017/2018 Projection \$	2014-2018 Total \$	Related Outcome
Total value Waste and Recycling program	1,347,700	-667,530	-1,182,910	-1,379,270	-1,882,010	
20.2 BASE BUDGET						
Income	-17,783,380	-20,347,940	-21,328,730	-22,357,590	-81,817,640	ES
Expense	18,442,080	19,193,410	20,076,820	20,978,320	78,690,630	ES
Total Base Budget	658,700	-1,154,530	-1,251,910	-1,379,270	-3,127,010	
20.3 PROJECTS EXPENDITURE BUI	OGET					
Future Focus Home Waste & Sustainability	65,000	67,000	69,000		201,000	ES
Porters Creek Site Development & Upgrade	624,000	420,000			1,044,000	ES
Total Projects Budget	689,000	487,000	69,000		1,245,000	

21. Internal Corporate Services Program (Base Case - 3% rate pegging only)

Developing and managing our information, records and corporate knowledge; implementing information technology, communications, business, financial and HR infrastructure and services. Managing our fleet and plant; planning and developing assets; all project management and administrative support.

	2014/15 Target	Reporting Frequency			
% of project milestones met on time	90%	Annually (Reported Quarterly)			
% return on investment over the standard investment benchmark (ie. Bank Bill Swap Reference Rate (Australian financial market) - BBSW)	0.85%	Annually (Reported Quarterly)			
% of Council's plant fleet that meet the Euro4 standards (equivalent to green star rating)	95%	Annually			
% Council's fleet cars to meet 3.5 green star rating	95%	Annually			
% of annual capital works program completed	85%	Annually			
% community satisfaction with Council's financial management	>=32% (baseline year)	Every two years			

	2014/2015 Budget \$	2015/2016 Projection \$	2016/2017 Projection \$	2017/2018 Projection \$	2014-2018 Total \$	Related Outcome
Total value Internal Corporate Services program	-39,396,040	-39,891,640	-41,408,230	-42,749,220	-163,445,130	
21.2 BASE BUDGET						
Income	-56,767,910	-58,243,880	-59,758,200	-61,311,900	-236,081,890	PL
Expense	14,109,870	14,678,140	15,210,690	14,979,680	58,978,380	PL ES
Total Base Budget	-42,658,040	-43,565,740	-44,547,510	-46,332,220	-177,103,510	
21.3 PROJECTS EXPENDITE	JRE BUDGET					
Plant and Fleet Purchases	2,550,000	2,750,000	2,550,000	2,750,000	10,600,000	PL
TechOne Enhancements		213,000			213,000	PL
Business Management Financial Reporting		50,000			50,000	PL
Information Technology Renewals	712,000	661,100	589,280	833,000	2,795,380	PL
Total Projects Budget	3,262,000	3,674,100	3,139,280	3,583,000	13,658,380	

21. Internal Corporate Services Program (Base Case - 3% rate pegging only continued)

21.4 CAPITAL WORKS SCHEDULES *Note: Only known projects are shown, contingencies are not shown.

Information Technology Renewals

2014/15	Budget \$
Total 2014/15	712,000
PC Replacement Program	
Information Technology Security incl Disaster Recove	ry
Council eBusiness Initiatives	
Mobility Device Bulk Stock	
Colocation of data Centre	
Council Data/Information Management Plan	
2015/16	Budget \$
Total for 2015/16	661,100
PC Replacement Program	
Information Technology Security incl Disaster Recove	ry
Council eBusiness Initiatives	
Mobility Device Bulk Stock	
Corp Application Maintenance Program	
Colocation of data Centre	
Council Data/Information Management Plan	
2016/17	Budget \$
Total for 2016/17	589,280
PC Replacement Program	
Information Technology Security incl Disaster Recove	ry
Council eBusiness Initiatives	
Mobility Device Bulk Stock	
Colocation of data Centre	
Council Data/Information Management Plan	

2017/18	Budget \$
Total for 2017/18	833,000
PC Replacement Program	
Information Technology Security incl Disaster Recover	ery
Council eBusiness Initiatives	
Mobility Device Bulk Stock	
Corp Application Maintenance Program	
Colocation of data Centre	
Council Data/Information Management Plan	
Total Information Technology Renewals	2,795,380

21. Internal Corporate Services Program (SRV - 7%, including 3% rate pegging)

Developing and managing our information, records and corporate knowledge; implementing information technology, communications, business, financial and HR infrastructure and services. Managing our fleet and plant; planning and developing assets; all project management and administrative support.

	2014/15 Target	Reporting Frequency			
% of project milestones met on time	90%	Annually (Reported Quarterly)			
% return on investment over the standard investment benchmark (ie. Bank Bill Swap Reference Rate (Australian financial market) - BBSW)	0.85%	Annually (Reported Quarterly)			
% of Council's plant fleet that meet the Euro4 standards (equivalent to green star rating)	95%	Annually			
% Council's fleet cars to meet 3.5 green star rating	95%	Annually			
% of annual capital works program completed	85%	Annually			
% community satisfaction with Council's financial management	>=32% (baseline year)	Every two years			

	2014/2015 Budget \$	2015/2016 Projection \$	2016/2017 Projection \$	2017/2018 Projection \$	2014-2018 Total \$	Related Outcome
Total value Internal Corporate Services program	-39,396,040	-42,732,390	-46,462,630	-50,232,790	-178,823,850	
21.2 BASE BUDGET						
Income	-56,767,910	-60,204,510	-63,909,570	-67,868,970	-248,750,960	PL
Expense	14,109,870	13,798,020	14,307,660	14,053,180	56,268,730	PL ES
Total Base Budget	-42,658,040	-46,406,490	-49,601,910	-53,815,790	-192,482,230	
21.3 PROJECTS EXPENDIT	JRE BUDGET					
Plant and Fleet Purchases	2,550,000	2,750,000	2,550,000	2,750,000	10,600,000	PL
TechOne Enhancements		213,000			213,000	PL
Business Management Financial Reporting		50,000			50,000	PL
Information Technology Renewals	712,000	661,100	589,280	833,000	2,795,380	PL
Total Projects Budget	3,262,000	3,674,100	3,139,280	3,583,000	13,658,380	

Reporting on our progress

Our Four Year Delivery Plan is in alignment with the Community Strategic Plan. It details our planned expenditure on outcomes by projects and programs, and contributes to our planned overall direction for the next ten years, ensuring that we keep our community informed, and that we continue to work to meet their expectations.

To ensure that we deliver on this plan and our seven key outcomes for our city, we will actively look to our community for feedback to ensure that we are meeting our promises and getting things right. We will measure community perception of progress against each of our goals to enable us to recalibrate the strategy and our response if necessary.

We will report our progress towards our Four Year Delivery Plan annually and evaluate the effectiveness of our Community Strategic Plan in four year cycles at the conclusion of each term of council (with the first report due by the end of the next term of council which ends in 2016). This evaluation will measure our community's perception of progress against the goals compared to a base line survey established in mid 2013.

We will assess our success by facilitating an open forum with our community and partners, consistently referring to them for feedback through all levels of communication at our disposal including the use of new media technologies.

Our community will ultimately be the ones to guide us and inform us on whether we have met our community's vision and that the City of Ryde is indeed the place to be for lifestyle and opportunity@ your doorstep.

And, in addition to the Annual Report, we will report on our operational plan to council every quarter. This will update council on our progress towards the projects planned for the year and monitor our progress against key performance indicators.

Council has established a suite of performance measures it will use to monitor progress on our Operational Plan for 2014/15. Performance on these measures will be included in our Annual Report, and where possible, monitored quarterly through our quarterly review reporting.

Corporate Performance Indicators

A set of corporate performance indicators have been identified that will report on the organisations delivery of service to our customers and partners, track the project management of our programs and projects, monitor our budget and financial management and indicate the organisations progress in building our culture through learning and development.

These measures are set out in the table shown here and will be reported to council through our quarterly and annual reporting as indicated.

While we have indicated in the table how we will measure our corporate performance as your council; a secondary set of measures is currently being developed to assess and measure how we will meet all our operational commitments to the City of Ryde.

Measure	Performance Indicator		2014/2015 Target
Customers and Partners			7 0 1
Customer Satisfaction	Improvement in the Customer Satisfaction Index obtained from annually surveying our customers	Annual	baseline yea
Responsiveness to Customer requests	We will acknowledge all customer requests within 10 working days and action within agreed timeframes	Annually (Reported Quarterly)	90%
Responsiveness to Customer requests	We will acknowledge all inward correspondence within 10 working days and action within agreed timeframes	Annually (Reported Quarterly)	90%
Effective complaints handling to service standard	We will resolve complaints within agreed timeframes	Annually (Reported Quarterly)	100%
Budgets and Financial Management			
Base Budget management	Our base budget income is no less than -2% of the year to date approved budget	Annually (Reported Quarterly)	≥ -2%
Base Budget management	Our base budget expenditure is no greater than +2% of the year to date approved budget	Annually (Reported Quarterly)	≤+2%
Project Management			
Completion of projects scheduled to finish within the year	Percentage of scheduled projects completed within the year	Annual	90%
Projects are well managed	Of completed projects percentage of projects completed on or under budget	Annual	85%
Projects are well managed	Percentage of project milestones completed on time	Annually (Reported Quarterly)	90%
Culture, Learning & Development			
Workplace Health and Safety - Ensuring ongoing health and safety of all our staff and community	Reduction in our lost time injuries on prior year	Annually	> previous year
Equal Employment Opportunity – increasing the proportion of women in management positions	Percentage of women in management positions	Annually	35%
Risk Management	% of internal audit recommendations implemented within agreed timeframes	Annually (Reported Quarterly)	100%

Resourcing our Plans



Key Components to resource our delivery plan (Base Case - 3% rate pegging only)

Council's four-year resource plan has been prepared in accordance with the requirements of the Local Government Act 1993 (as amended).

The resource plan provides financial forecast for the fouryear term of the plan and includes a detailed breakdown of income and expenditure relating to the financial year. The key components of the financial plan include:

- Operating Statement
- Cash Flow & Capital Funding Statement
- 4 Years of Projects (Capital and Non Capital) Program

These statements detail Council's projected financial performance and projected working capital for 2014 to 2018 and demonstrate a sound financial position for the City of Ryde.

Tables 1 and 2 below summarise the key financial resources required for the next four years and the financial outcomes compared to the targets contained in the Financial Plan.

Table 1 Four Year Financial Resource Plan

	2014/2015 Budget \$'000	2015/2016 Projected \$'000	2016/2017 Projected \$'000	2017/2018 Projected \$'000
Operating Result	(3,545)	(940)	(2,244)	(1,169)
Total Revenue (Operating and Capital)	98,321	103,536	106,277	109,562
Operating Expenditure	86,778	88,691	92,360	93,881
Capital Expenditure	24,171	22.896	16,253	18,742
Total Expenditure (Operating and Capital)	110,949	111,587	108,883	112,623
Working Capital	3,367	3,335	3,312	3,292
Asset Renewal Ratio	0.57	0.64	0.51	0.54
Loan Principal Repayments	885	978	1,012	1,046
Employee Costs to Total Revenue Ratio	43.39	41.99	42.81	42.43
Total Replacement Value of Assets	2,598,501	2,621,147	2,637,420	2,655,912
Total Book Value of Assets	1,933,071	1,939,932	1,940,044	1,941,687

^{*}Includes Principal Loan Repayments

^{*} Council's assets have been revalued to fair value in accordance with Local Government Act

People Resources	2014/2015	2015/2016	2016/2017	2017/2018
Employee Costs as % of Total Expenditure	38.46	39.05	41.88	41.37

Table 2 Financial Plan Target Outcomes

Measure	Target 2014/2015	Target 2013/2014	Result 2012/2013
Investment Return at least 50 bps => 90 Day Bank Bill Swap Rate	>BBSW + 50 bps	>BBSW + 50 bps	>BBSW + 50 bps
Debt Service Ratio < 2%	<1%	<1%	<1%
Available Working capital = > \$3 M	=> \$3.00M	=> \$3.00M	\$4.64M
Outstanding Rates less than 5% industry benchmark	<5%	<5%	3.93%
Investments made in accordance with Investment Policy and legislative requirements	100%	100%	100%
Annual Rate Notices levied within 4 weeks of commencement of financial year	By 28 July 2014	28 July 2013	29 July 2012
All statutory returns submitted by due dates(DLG, ABS, Grants Commission, GST, FBT)	100%	100%	100%

Key Components to resource our delivery plan (SRV - 7%, including 3% rate pegging)

Council's four-year resource plan has been prepared in accordance with the requirements of the Local Government Act 1993 (as amended).

The resource plan provides financial forecast for the fouryear term of the plan and includes a detailed breakdown of income and expenditure relating to the financial year. The key components of the financial plan include:

- Operating Statement
- Cash Flow & Capital Funding Statement
- 4 Years of Projects (Capital and Non Capital) Program

These statements detail Council's projected financial performance and projected working capital for 2014 to 2018 and demonstrate a sound financial position for the City of Ryde.

Tables 1 and 2 below summarise the key financial resources required for the next four years and the financial outcomes compared to the targets contained in the Financial Plan.

Table 1 Four Year Financial Resource Plan

	2014/2015 Budget \$'000	2015/2016 Projected \$'000	2016/2017 Projected \$'000	2017/2018 Projected \$'000
Operating Result	(3,545)	1,506	2,406	5,901
Total Revenue (Operating and Capital)	98,321	106,017	110,962	116,667
Operating Expenditure	86,778	88,726	92,395	93,917
Capital Expenditure	24,171	24,888	20,523	24,592
Total Expenditure (Operating and Capital)	110,949	113,614	112,918	118,509
Working Capital	3,367	3,335	3,315	3,295
Asset Renewal Ratio	0.57	0.64	0.51	0.54
Loan Principal Repayments	885	978	1,009	1,046
Employee Costs to Total Revenue Ratio	43.39	39.60	39.62	38.50
Total Replacement Value of Assets	2,598,501	2,621,147	2,637,420	2,655,912
Total Book Value of Assets	1,933,071	1,939,932	1,940,044	1,941,687

^{*}Includes Principal Loan Repayments

^{*} Council's assets have been revalued to fair value in accordance with Local Government Act

People Resources	2014/2015	2015/2016	2016/2017	2017/2018
Employee Costs as % of Total Expenditure	38.46	37.03	39.02	37.98

Table 2 Financial Plan Target Outcomes

Measure	Target 2014/2015	Target 2013/2014	Result 2012/2013
Investment Return at least 50 bps => 90 Day Bank Bill Swap Rate	>BBSW + 50 bps	>BBSW + 50 bps	>BBSW + 50 bps
Debt Service Ratio < 2%	<1%	<1%	<1%
Available Working capital = > \$3 M	=> \$3.00M	=> \$3.00M	\$4.64M
Outstanding Rates less than 5% industry benchmark	<5%	<5%	3.93%
Investments made in accordance with Investment Policy and legislative requirements	100%	100%	100%
Annual Rate Notices levied within 4 weeks of commencement of financial year	By 28 July 2014	28 July 2013	29 July 2012
All statutory returns submitted by due dates(DLG, ABS, Grants Commission, GST, FBT)	100%	100%	100%

Key Components of the Resource Plan (continued)

Table 3 Net Operating Costs of 2014/2015 Operational Plan by Organisation Area

Service Area (Group)	Net Operating Cost to Council \$'000	%
Community Life	6,205	11.3%
Corporate Services	7,127	13.0%
Environment & Planning	3,702	6.7%
Office of the General Manager	4,862	8.8%
Public Works	33,085	60.2%
Total Activities and Initiatives	54,981	100.0%

NB: Excludes Rates, Domestic Waste Management Charges and Depreciation.

Statement of Non-Financial Resources

Shows the human resources assigned to service areas in terms of number of employees and equivalent full time (FTE) values and costs forecast for 2014/2015.

Table 4 Human Resources

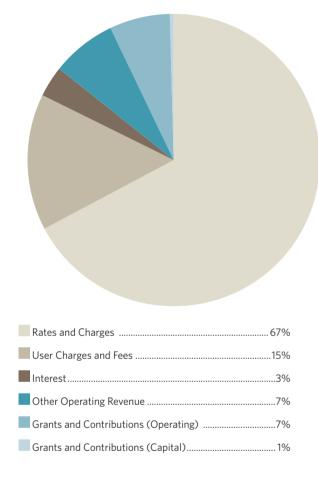
Key Financial Indicator	Approved FTE*	Budget FTE 2014/15**	Operating Budget 2014/15 \$'000
Employee Costs \$million			42,666
Employee Headcount	694		
Employee FTE	490	486.5	

Service Area	Approved FTE*	Budget FTE 2014/15**	Operating Budget 2014/15 \$'000	% of Employee Costs
Community Life	107.0	103.5	10,516	24.6%
Corporate Services	79.0	79.0	8,949	21.0%
Environment & Planning	74.6	74.6	7,785	18.2%
Office of the General Manager	22.0	22.0	2,926	6.9%
Public Works	207.4	207.4	12,490	29.3%
Total FTE	490.0	486.5	42,666	100.0%

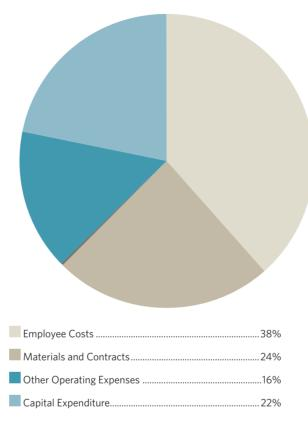
^{*} including casuals

^{**} excluding casuals

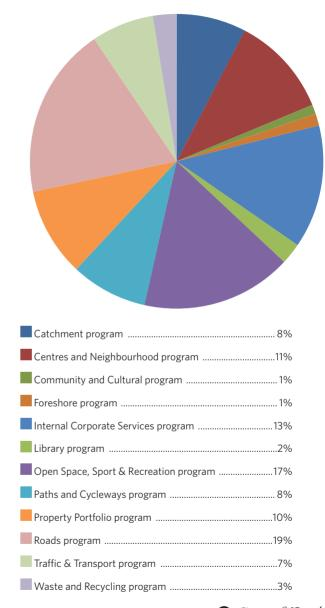
How the money is raised Operating and Capital Income \$98.3M



How the money is spent Operating and Capital Expenditure \$110.9M Excludes Depreciation - \$15.1 M



2014/2015 Capital Works Expenditure \$24.17M



Consolidated Income & Expenditure Estimates 2014-2015 to 2017 -2018 (Base Case - 3% rate pegging only)

Includes all Special Rates & Levies

Projected operating result	2013/2014 Current Budget \$'000	2014/2015 BUDGET \$'000	2015/2016 Projected \$'000	2016/2017 Projected \$'000	2017/2018 Projected \$'000	Projected funding	2013/2014 Current Budget \$'000	2014/2015 BUDGET \$'000	2015/2016 Projected \$'000	2016/2017 Projected \$'000	2017/2018 Projected \$'000
OPERATING REVENUE						OPERATING RESULT	170	(3,545)	(940)	(2,244)	(1,169)
Rates & Annual Charges	63,367	66,100	69,921	72,191	74,542	Funding					
User Charges & Fees	13,523	14,825	15,211	15,606	16,012	Add (Non-Cash) - Depreciation	21,244	15,088	15,785	16,161	16,849
Interest	3,820	3,347	3,434	3,523	3,615	ADD Book Value of Assets					
Other Operating Revenue	7,651	7,061	7,329	7,550	7,776	Disposed	2,044	925	1,075	900	1,000
Operating Grants & Contributions	6,089	6,563	6,757	6,933	7,143	Cash Available to Fund Capital Expenditure	23,458	12,468	15,920	14,817	16,681
TOTAL OPERATING REVENUE	94,451	97,897	102,652	105,803	109,088	CAPITAL EXPENDITURE	·		-	·	
OPERATING EXPENSES	20.077	10.444	40.470	45.400	44.400	Community Life	10,869	4,621	4,571	2,929	2,869
Employee Costs	39,077	42,666	43,478	45,499	46,492	Environment & Planning	3,184	3,300	2,539	560	2,000
Materials & Contracts	29,576	26,654	26,849	27,339	26,959	Public Works	15,789	14,536	13,792	11,552	12,342
Borrowing Costs	190	234	236	202	178	Corporate Services	3,635	1,714	1,995	1,482	1,531
Other Operating Expenses TOTAL OPERATING EXPENSES	16,400 85,243	17,224 86,778	18,128 88,691	19,320 92,360	20,252 93,881	TOTAL CAPITAL EXPENDITURE	33,476	24,171	22,887	16,528	18,742
Operating Result Before Capital Amounts	9,208	11,119	13,961	13,443	15,207	Cash Flow to Fund	(10,018)	(11,703)	(6,976)	(1,706)	(2,062)
CAPITAL REVENUE	·	· ·			•	Financed by:					
Capital Grants & Contributions	12,206	424	884	474	474	Opening Working Capital	4,264	4,110	3,367	3,335	3,312
In-kind Contributions	-	-	-	-	-	Borrowings					
Net Gain / (Loss) on Disposal						New Borrowings	2,700	1,500	-	-	-
of Assets	-	-	-	-	-	Less: Loan Repayments	(641)	(885)	(978)	(1,012)	(1,046)
Total Capital Income	12,206	424	884	474	474	Net Loan Funds (Payments/ Receipts)	2,059	615	(978)	(1,012)	(1,046)
Operating Result Before Depreciation	21,414	11,543	14,845	13,917	15,681	Advances New Advances	-	-	-	-	-
						Less: Advances Repaid	-	-	-	-	-
Depreciation & Impairment	21,244	15,088	15,785	16,161	16,849	Net Advanced Funds (Payments/Receipts)	-		-	-	-
Operating Result	170	(3,545)	(940)	(2,244)	(1,169)	Reserves	7,805	10,345	7,922	2,696	3,087
						Closing Working Capital	4,110	3,367	3,335	3,312	3,292

Consolidated Income & Expenditure Estimates 2014-2015 to 2017 -2018 (SRV - 7%, including 3% rate pegging)

Includes all Special Rates & Levies

Projected operating result	2013/2014 Current Budget \$'000	2014/2015 BUDGET \$'000	2015/2016 Projected \$'000	2016/2017 Projected \$'000	2017/2018 Projected \$'000	Projected funding	2013/2014 Current Budget \$'000	2014/2015 BUDGET \$'000	2015/2016 Projected \$'000	2016/2017 Projected \$'000	2017/2018 Projected \$'000
OPERATING REVENUE		_				OPERATING RESULT	170	(3,545)	(70,408)	(73,968)	(75,232)
Rates & Annual Charges	63,367	66,100	71,914	76,375	81,133	Funding					
User Charges & Fees	13,523	14,825	15,704	16,113	16,531	Add (Non-Cash) - Depreciation	21,244	15,088	15,785	16,161	16,849
Interest	3,820	3,347	3,434	3,523	3,615	ADD Book Value of Assets					
Other Operating Revenue	7,651	7,061	7,325	7,545	7,771	Disposed	2,044	925	1,075	900	1,000
Operating Grants & Contributions	6,089	6,563	6,757	6,933	7,143	Cash Available to Fund Capital	22.450	12.460	10 266	10.467	22.750
TOTAL OPERATING REVENUE	94,451	97,897	105,134	110,489	116,193	Expenditure	23,458	12,468	18,366	19,467	23,750
OPERATING EXPENSES						CAPITAL EXPENDITURE					
Employee Costs	39,077	42,666	41,980	43,962	44,916	Community Life	10,869	4,621	4,571	3,579	3,969
Materials & Contracts	29,576	26,654	28,382	28,911	28,571	Environment & Planning	3,184	3,300	2,539	560	2,000
Borrowing Costs	190	234	236	202	178	Public Works	15,789	14,536	15,534	14,652	16,842
Other Operating Expenses	16,400	17,224	18,128	19,320	20,252	Corporate Services	3,635	1,714	1,995	1,482	1,531
TOTAL OPERATING EXPENSES	85,243	86,778	88,726	92,395	93,917	TOTAL CAPITAL EXPENDITURE	33,476	24,171	24,639	20,273	24,342
Operating Result Before						Cash Flow to Fund	(10,018)	(11,703)	(6,522)	(1,056)	(842)
Capital Amounts	9,208	11,119	16,407	18,093	22,276	Finance d hou					
CAPITAL REVENUE						Financed by:	4 26 4	4 110	2 267	2 225	2 215
Capital Grants & Contributions	12,206	424	884	474	474	Opening Working Capital Borrowings	4,264	4,110	3,367	3,335	3,315
In-kind Contributions	-	-	-	-	-	New Borrowings	2,700	1,500			
Net Gain / (Loss) on Disposal of Assets									(070)	(1,000)	(1046)
Total Capital Income	12,206	424	884	474	474	Less: Loan Repayments	(641)	(885)	(978)	(1,009)	(1,046)
Total Capital Income	12,200	424	004	4/4	4/4	Net Loan Funds (Payments/ Receipts)	2,059	615	(978)	(1,009)	(1,046)
Operating Result Before Depreciation	21,414	11,543	17,291	18,567	22,750	Advances New Advances	-	-	-	-	-
						Less: Advances Repaid	-	-	-	-	-
Depreciation & Impairment	21,244	15,088	15,785	16,161	16,849	Net Advanced Funds (Payments/Receipts)	-		-	-	-
Operating Result	170	(3,545)	1,506	2,406	5,901	Reserves	7,805	10,345	7,468	2,045	1,868
							1,300	,- 15	.,.,.,	_,_,	.,500

Rating and Revenue Policy Statement

Rating Plan

In 2014/2015, Council is projecting net Rate Income of \$48.80M which represents 50% of Council's total income.

Council considers the principles of equity and benefit in determining its rating structure and seeks to

- Maximise the income from business properties to ensure business contributes their fair proportion of rates to the City of Ryde;
- Set minimum rates in accordance with the Minister for Local Government's approval.

Council's rating strategy has been to move to retain a 70/30 split between the rates derived from residential and business properties. This was first achieved in 2008/2009 and Council will maintain this in 2014/2015.

The Minster for Local Government has set the rate pegging limit at 2.3% for 2014/2015.

Loan Borrowings

Council proposes to undertake a new loan for \$1.5M during 2014/2015 for implementation of Children Play Plan.

Sale of Assets

Plant & Motor Vehicles

The City of Ryde Plant & Fleet Management Sub-Plan and the Plant Replacement policy stipulate a change-over period of 2 years for motor vehicles. Council has a rolling plant replacement program which ranges from 3 to 15 years for its various categories of plant.

The following amounts for Plant Replacement are included in the 2014/2015 Draft Budget:

Plant Purchases \$2,550,000 Plant Sales \$925.000

Net Cost \$1,625,000 from Plant Reserve

Property

The Buildings and Property Unit is responsible for the effective and efficient management of Council's property portfolio. This is professionally administered utilising existing Council policies and plans. The Asset Management Plan provides the necessary tools and strategies for Council to ensure those assets held within the portfolio are consistent with Council's future directions and sufficient funding is allocated to those with a poor condition rating. The Strategic Property Policy provides the framework for Council to increase or reduce the portfolio, by acquiring new or disposing of underperforming or underutilised properties. These actions ensure that all properties are optimised to their fullest potential.

Council has allocated an amount of \$2.35 million for capital expenditure on Council's property portfolio in the 2014/2015 budget.

Council has not specifically identified any other individual assets to be disposed of in the 2014/2015 budget and this would be subject to resolution of Council to proceed.

Council has adopted a Community Buildings Licensing Policy which provides the framework for determining contributions from community organisations that occupy Council's community buildings. The policy is a public document and can be found at http://www.ryde.nsw.gov. au/Community/Community+Hubs/Community+Buildings +Licensing+Policy. The list of buildings to which this Policy applies is included in the document.

Senior Officers

Under the Local Government Act Section 332, Council has resolved to have the following 6 positions as Senior Officers:

- General Manager
- Group Manager Community Life
- Group Manager Corporate Services
- Group Manager Environment & Planning
- Group Manager Public Works
- General Counsel

Rates & Annual Charges for 2014/2015

Rates and Annual Charges are a major source of Council's income and during 2014/2015 will provide approximately 67% of Council's total revenue.

Council proposes to make and levy the following rates

1. Ordinary Rates

a. Residential

(Applicable to all rateable properties categorised as Residential in the City of Ryde)

b. Business

1. Business

(Applicable to all rateable properties categorised as Business in the City of Ryde)

2. Business - Major Retail Centre - Macquarie Park (Applicable to all rateable properties sub-categorised as Business - Major Retail Centre - Macquarie Park in the City of Ryde - a map is available for public inspection at the City of Ryde Administration Building 1 Devlin Street Ryde.)

3. Business - Major Retail Centre - Top Ryde

(Applicable to all rateable properties sub-categorised as Business - Major Retail Centre - Top Ryde in the City of Ryde - a map is available for public inspection at the City of Ryde Administration Building 1 Devlin Street Ryde.)

c. Environmental Management Rate

(Applicable to all rateable properties in the City of Ryde)

2. Special Rates

a. Macquarie Park Corridor

(Applicable to all rateable properties categorised as Business in the Macquarie Park Corridor as detailed in the map on the following page)

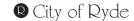
The net estimated yield from each of these rates can be summarised in the following table:

Rates & Annual Charges for 2014/2015

Rate Type	Category/ / Sub category	Base Charge \$	Minimum \$	Ad Valorem (cents in \$)	Rate Yield \$
Ordinary	Residential		484.19	0.125363	27,951,842
Ordinary	Business		484.19	0.680719	12,992,146
Ordinary	Business- Major Retail Centre - Macquarie Park			1.177078	662,695
Ordinary	Business- Major Retail Centre - Top Ryde			0.885754	364,383
Ordinary	Environmental Management Base Charge	56.79			2,369,506
Ordinary	Environmental Management Ad Valorem			0.02056	4,156,760
TOTAL YIELD	ORDINARY RATES				48,497,332
Special	Macquarie Park Corridor- Ad Valorem			0.158138	1,317,807
TOTAL YIELD	ORDINARY & SPECIAL RATES				49,815,139

The Environmental Management Rate Base Charge yields 36% of the total Environmental Management yield.

The above rates figures include the 2.3% increase determined by the Independent Pricing and Regulatory Tribunal.



Pensioner concession

Council provides a rate reduction to eligible pensioners under Section 575 of the Local Government Act. Eligible pensioners are entitled to a rebate of 50% of their combined rates and domestic waste charges, up to a maximum of \$250 of which 55% is government funded and 45% Council funded. There are approximately 5,788 eligible pensioners in the City of Ryde who receive the statutory pensioner rebate.

In addition Council provides a voluntary rebate under Section 582 of the Local Government Act of \$80 to those pensioners who were in receipt of the pensioner rebate as at 31 December 1992 and have lived in the City of Ryde for 10 years. There are approximately 838 pensioners who receive Council's voluntary rebate in either whole or in part and the estimated cost to Council for 2014/15 of this rebate is \$67,000.

The net cost to Council of both of these rebates is approximately \$672,000.00

Aggregation of values of rateable land subject to rates containing base amounts or minimum rates

Within the City of Ryde there are some strata developments which result in garage and/or storage spaces being given their own lot number and consequently their own unit entitlement. Therefore, these garage spaces and storage spaces are subject to being separately rated. However, The City of Ryde has in previous years allowed an owner of a strata dwelling who also owns a garage space and/or a storage space, to request Council to add together the unit entitlements of the lots and to levy rates on only one rates notice.

The authority for Council to add together (aggregate) the unit entitlements of strata units with garage spaces and storage units is Section 548A of the Local Government Act, 1993

Therefore, for 2014/15 Council will allow the aggregation of certain parcels of rateable land in accordance with Section 548A of the Local Government Act. 1993.

Macquarie Park Corridor Special Rate

This Special Rate (which was approved by the Minister for Local Government in 2006/2007 on an ongoing basis in perpetuity) will raise \$1.318M during 2014/2015 from business properties in the Macquarie Park Corridor. At present, 418 business properties are located within this area. This area is identified on the following map:

A copy of the map is available for public inspection at the City of Ryde Administration Building 1 Devlin Street Ryde.

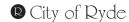
The funds raised will be used to assist in implementing the Macquarie Park Corridor Master Plan, which has been developed in conjunction with the State Government and community stakeholders in response to the changing nature of business in the Corridor and the construction of the new Chatswood to Epping rail link and includes three new stations within the North Ryde area.

Special rate funds will be used to construct and maintain the public domain infrastructure in the area, improve roads and cycleways as the area changes from a low density business park to an attractive, viable and vibrant urban centre.

Expenditure of all funds received from the Macquarie Park Corridor Special Rate will be separately accounted for and restricted to the projects identified in the Capital Works program section of this Delivery Plan. Reports will be provided to the Council on a quarterly basis and to the community on an annual basis regarding expenditure of special rate funds on these projects.



Project	2014/2015 BUDGET \$'000	2015/2016 Projected \$'000	2016/2017 Projected \$'000	2017/2018 Projected \$'000	Total included in the Four Year Delivery Plan \$
Centres and Neighbourhood program	1,578,000	1,175,000	750,000	950,000	4,453,000
TMA for Macquarie Park	250,000	250,000	250,000	250,000	1,000,000
Footpath Upgrade - Byfield St Macq Park			500,000		500,000
Multi Function Poles in Macquarie Park	225,000	225,000			450,000
Public Domain Upgrade Lane Cove (east)	600,000	600,000			1,200,000
Public Domain Upgrade Waterloo Rd	403,000				403,000
Ped Access & Mobility Plan - Macquarie Park	100,000	100,000			200,000
Footpath Upgrade Delhi Rd				700,000	700,000
Economic Development program	50,000	50,000	50,000	50,000	200,000
Implementation of Marketing Plan	50,000	50,000	50,000	50,000	200,000
Land Use Planning program	104,573	50,000			154,573
Macquarie Park DCP	54,573				54,573
Macquarie Park Parking Study	50,000	50,000			100,000
Open Space Sport and Recreation program	240,000				240,000
Elouera Reserve Upgrade	240,000				240,000
Total	1,972,573	1,275,000	800,000	1,000,000	5,047,573



Domestic Waste Management Service Charge

Domestic Waste Management Services are provided on a full cost recovery basis. Costs are determined by contractor charges and Council costs and overheads necessary to manage the service.

The Domestic Waste Management Service charge for 2014/2015 is levied under Section 496(1) of the Local Government Act 1993 (as amended) and has been set at \$391.00 per service, per annum.

The Domestic Waste Management Service charge is levied on each rateable residential property within the City of Ryde. This charge will yield estimated total revenue of \$16.5 million.

A standard Domestic Waste Management Service consists of:

- One 140 litre garbage bin collected weekly
- One 240 litre recycling bin collected fortnightly
- One 240 litre green vegetation bin collected fortnightly (alternate to recycle collection)
- One clean up service every 10 weeks
- Mulching and Chipping Service

Unit blocks with a bin bay will share a 240 litre garbage bin and a 240 litre recycling bin between two units and receive one vegetation bin per unit block or as required.

Services will be provided in addition to the standard service at the following annual charges. The estimated yield from each annual charge is shown:

Domestic Waste Management Services

Domestic Waste Management Services	Annual Charge \$	Estimated Yield \$
Domestic Waste Standard	391.00	15,620,059
Upgrade from 140L to 240L	285.00	101,460
Additional DWM - 140L	297.00	222,750
Additional DWM - 240L	584.00	516,256
Additional DWM - Resident Recycle	47.00	67,257
Additional DWM - Resident Green	47.00	28,012
Total		16,555,794

Non-Residential Waste Management Service Charge

Non-Residential Waste Management Services are provided on a full cost recovery basis. Costs are determined by contractor charges and Council costs and overheads necessary to manage the service.

The Non-Residential Waste Management Service charge for 2014/2015 is levied under Section 501(1) of the Local Government Act 1993 (as amended) and has been set at \$430.00 per service, per annum.

The Non-Residential Waste Management Service charge is levied on each non-rateable non-residential property within the City of Ryde where the service is requested. This charge will yield estimated total revenue of \$0.160 million.

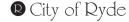
A standard Non-Residential Waste Management Service consists of:

- One 140 litre garbage bin collected weekly
- One 240 litre recycling bin collected fortnightly
- One 240 litre green vegetation bin collected fortnightly (alternate to recycle collection)
- One clean up service every 10 weeks
- Mulching and Chipping Service

Services will be provided in addition to the standard service at the following annual charges. The estimated yield from each annual charge is shown:

Non-Residential Waste Management Services

Non-Residential Waste Management Services	Annual Charge \$	Estimated Yield \$
Non Residential Waste Standard	430.00	46,870
Upgrade from 140L to 240L	314.00	9,420
Additional DWM - 140L	327.00	20,928
Additional DWM - 240L	642.00	74,472
Additional DWM - Resident Recycle	51.50	7,364
Additional DWM - Resident Green	51.50	1,185
Total		160,239



Stormwater Management Service Charge

The Stormwater Management Service Charge for 2014/2015 is levied under Section 496A of the Local Government Act 1993 (as amended).

The charges have been set in accordance with the Local Government Amendment (Stormwater) Bill 2005 and for 2014/2015 are as follows:

Strata titled residential home units	\$12.50 per unit
Strata titled business units	\$12.50 per unit
Other residential property	\$25.00 per rateable property
Business rateable properties	\$25.00 per 350 sq metres of land area

It is estimated that the charge will yield \$999,288 in 2014/2015.

Section 611 Local Government Act - Annual Charges

Section 611 of the Local Government Act, 1993 permits Council to charge persons who benefit from having private facilities on, above or under public land. The following charges are to be levied under Section 611 during the 2014/2015 financial year:

(i) Vehicle Overbridge, Herring Road

Council has a legal agreement with the owners of Macquarie Shopping Centre (AMP Society and Perpetual Trustee Company Limited) relating to the use of Council land in Herring Road for the purposes of a concrete access ramp and bridge. The amount charged is based on a fair, commercial rental valuation reviewed every five years.

The anticipated revenue for 2014/2015 is \$73,486 (excluding GST)

(ii) Shell Refining Oil Pipeline

Council has a legal agreement with the Shell Oil Company relating to the use of Council land for an oil pipeline, which travels under public land through a portion of the City. The anticipated lease payment to Council for 2014/2015 is \$57,868 (excluding GST). The amount payable is based on the following formula:

(D/25)*(L/30)*7.5

Where, D = diameter of the pipe (304.8 millimetres), and L = the length of the pipe, (6,858 metres).

The resultant amount is at a 1985 price level and is adjusted annually for movements in the CPI.

(iii) Alinta Asset Management (AGL) Gas Mains

Based on an annual review by KPMG of AGL's revenue. Anticipated income in 2014/2015 is \$54,900(excluding GST).

Interest on Overdue Rates and Annual Charges

The Minister for Local Government has set the maximum interest rate allowable for the 2014/2015 rating year as 8.5%. Council charges the maximum interest rate on overdue rates and charges, as an incentive for ratepayers to meet their commitments as they fall due.

Commercial Matters

Statement of Business or Commercial Activities

Under the National Competition Policy (NCP) the identification of such activities and the application of the principle of competitive neutrality to business activities by the Council is a requirement.

Essentially the principle is that Council should operate without net competitive advantage over other businesses as a result of its public ownership – a level playing field.

The guidelines specify the following tests to be applied to Council's activities:

- Council's intentions in operating the activity; and
- Is private competition present or possible for the activity?

In addition, further tests relating to the scale of the activity within the local community may determine that:

- If it is small in scale, it may be in competition but its effects are immaterial; and
- If it is large in scale, it is more likely to be perceived by competitors as a business activity.

The NCP guidelines impose additional conditions for a category with revenue exceeding \$2 million per year. These are category 1 businesses in terms of NCP and are required to apply Taxation Equivalent Payments and generate a return on capital invested. Consideration of these tests resulted in the following activities being identified as businesses:

- Ryde Aquatic Leisure Centre. This is a category 1 business activity due to scale (revenue in excess of the prescribed threshold level of \$2 million per annum); and
- Commercial Waste Management: the collection and disposal of waste from commercial properties. Fees are based on a charge per bin collection for both garbage and recycle bins.

These activities are specifically identified in Council's Annual Financial Reports and a separate Special Purpose Financial Report is prepared to disclose their results.

Sharing your thoughts

We recognise that engaging with our community to understand our shared hopes and aspirations is central to everything we do. This Four Year Delivery Plan including One Year Operational Plan has been developed to encapsulate what we will do together over the next four years to ensure that our City remains a place where we continue to experience lifestyle and opportunity at our doorstep.

To make sure that this document is more than just words on a page we need to hear from all parts of our community. If you have any comments on this document or on our plans please share them with us through any of the avenues listed.

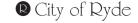
By mail addressed to:

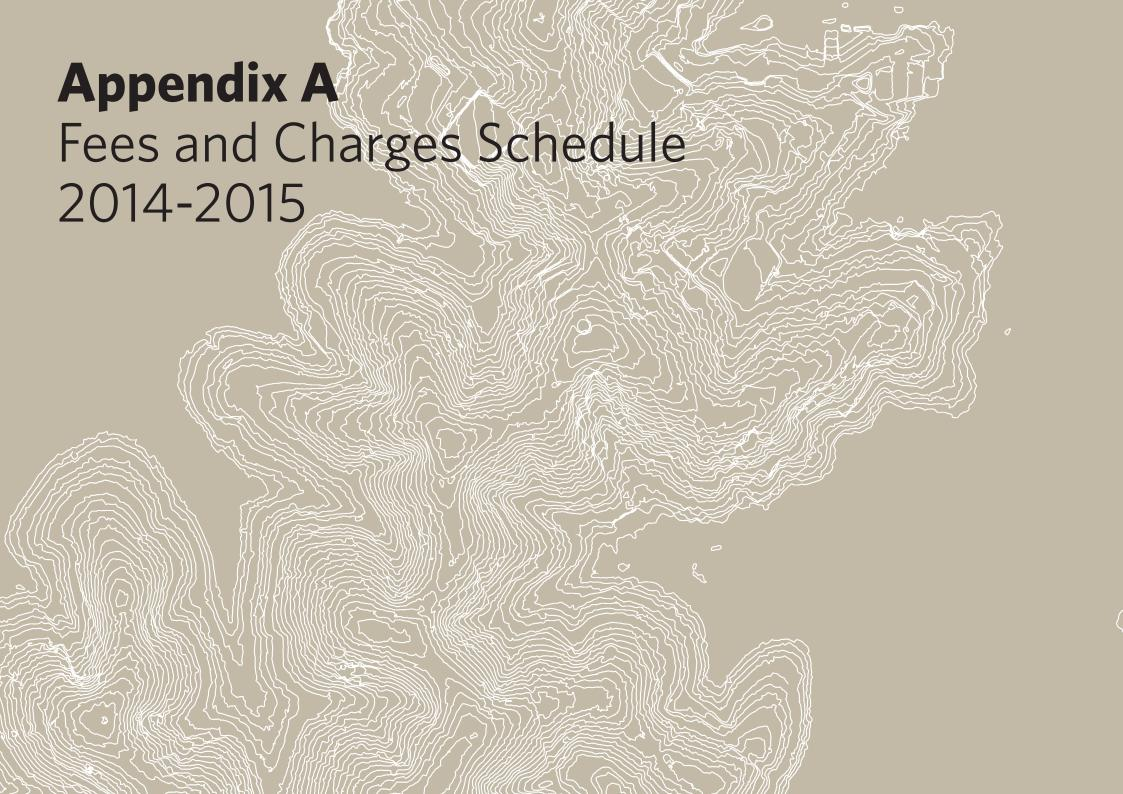
General Manager City of Ryde Locked Bag 2069 North Ryde NSW 1670

By email addressed: cityofryde@ryde.nsw.gov.au

On our website: www.ryde.nsw.gov.au (if you do not have access to the internet, you can access our website at your local library).

By contacting our Customer Service Centre on (02) 9952 8222 or in person at 1 Devlin St, Ryde.





Contents

Charges

Fees for Service in 2014 - 2015

City of Ryde Corporate Fees and

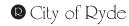
General Fee	123
Staff Time	123
Cancellation fee	123
Community Life	
Community and Cultural Buildings	123
Leasing and Licensing Premium Hall	123
Secondary Hall	125
General Halls	126
Meeting Rooms	127
Artist Studio	128
Special Venues and Special	128
Requests	
Additional Costs	128
Facilities/Venue Support	130
Explanatory Notes	
Community Events	131
Category 1 Events	131
Category 2 Events	132
Miscellaneous	132
Cinema in the Park	132
Refunds - Event Cancellation	132
Banners on Smart Poles	133
Community and Cultural	133
Ryde Youth Theatre	133
Home Modification and Maintenance	134
Home Modification and	134
Maintenance Service	

Immunisation	134
Immunisation	134
Passive Parks & Reserves	135
Access to Property via Park	135
Application fee for Easement	135
Bonds - Sporting Fields/Park Fields	135
Cancellation Fee	135
Dinghy Storage Racks	135
Dog Training	135
Events/Gatherings	135
Ground Hire - Sporting Fields	136
Personal Training	138
Public Liability Insurance	139
School use of Council Sporting	139
Fields	
Unauthorised Use	139
Waste Management	139
Parks Explanatory Notes	140
Parks Floodlighting Schedule	142
Public Libraries	143
Annual Membership	143
Overdue Library Loans	143
Lost or Damaged Library Stock	143
Book Sales	144
Library Photocopiers/Printers	144
Library/Information Retrieval	144
Library Publications and	145
Promotions	
Activities and User Education	145
Trees on Private Land - DCP 9.6 Tree Preservation Assessment Charges	146
Ryde Aquatic Leisure Centre Swimming Pool	148

Corporate Services	
Customer Service	155
Other Document Copy Service	155
Photocopy Charges	155
Faxing Facility	155
Information and Records	156
Management	156
Subpoena/Other Document	156
Requests Research Services	156
Access to Information Services	156
Scanning Existing Hard Copy or	156
Microfilm Documents and Plans	150
Providing Copies of Existing	157
Electronic Documents by Email or	137
on a CD	
Mayoral and Councillor Support	157
Sister City/Country Council	157
Partnership	
Rates and Revenue	158
Banking Fees	158
Certificates Under Section 603 of	158
the Local Government Act	
Miscellaneous Services	158
Certificate of Classification of	158
Council Land	
Environment and Planning	
Development Assessment Service	159
Complying Development	159
Applications	
Development Applications	160
NSW Planning Reforms	166

Application to amend Planning	166	Pollution Regulation
Instruments - including Planning		Public Safety
Proposals & Rezoning		Permits and Approvals
Development Engineering	167	Inspection Services
Engineering Plan Assessment and	167	Administration Fees
Works Inspection Fees for works		Food Act 2003
associated with developments		Protection of the Environment
Environmental Planning	167	Operations Act 1997
Instruments		Public Health Regulation 2012
		Miscellaneous Fees
Building and Development	168	
Advisory Service		Environment Report
Subdivision Certificate	168	Miscellaneous Fees
Lodgement of Certificates (such as	169	
those issued by a private certifier)		Statutory Planning Certificate
Land Information Services	169	Miscellaneous Fees
Research Services	169	Public Safety
Pre-lodgement Assessment Service	170	Building Certificate under Sect
Pre-lodgement Building Code	170	149B of Environmental Plannir
Assessment		and Assessment Act
		Certificate under Section 735
Domestic Animal Regulatory	171	the Local Government Act 199
Companion Animals Act 1998	171	Certificate under Section 121Z
Lifetime Registration Fees	171	the Environmental Planning ar
Dangerous Dogs	171	Assessment Act 1993
		Certificate under Section 88G
Illegal Dumping and Littering	171	the Conveyancing Act 1919
Regulatory		Building Inspection
Other Impounding Charges	171	Construction Certificates
		Appointment of Council as
Land Use Plans and Controls	172	Principal Certifying Authority
Zoning Certificates under Section	172	(PCA)
149 of Environmental Planning		Replacement PCA where Cour
and Assessment Act		was not originally appointed
		Annual Fire Safety Statement
Parking and Traffic Regulatory	172	
Parking Control	172	

Dellution Desculation	174
Pollution Regulation Public Safety	174
,	174
Permits and Approvals	
Inspection Services	175
Administration Fees	175
Food Act 2003	175
Protection of the Environment Operations Act 1997	175
Public Health Regulation 2012	176
Miscellaneous Fees	176
Environment Report	177
Miscellaneous Fees	177
Statutory Planning Certificates	177
Miscellaneous Fees	177
Public Safety	177
Building Certificate under Section	178
149B of Environmental Planning	
and Assessment Act	
Certificate under Section 735A of	178
the Local Government Act 1993	
Certificate under Section 121ZP of	178
the Environmental Planning and	
Assessment Act 1993	
Certificate under Section 88G of	178
the Conveyancing Act 1919	
Building Inspection	179
Construction Certificates	179
Appointment of Council as	180
Principal Certifying Authority	
(PCA)	
Replacement PCA where Council	180
was not originally appointed	



180

Contents

Fees for Service in 2014 - 2015 (continued)

Public Works Commercial Property 181 Miscellaneous Fees 181 181 Commercial Filming in the City Assessment of Traffic Management 182 Plans Lease/Licence/Approval of Park/ 183 Public Domain for Commercial/ Public Infrastructure 183 Outdoor Dining Areas Footpath Activity 184 Eastwood Plaza User Charges 184 Commercial Leasing 184 **Domestic Waste, Recycling and** 185 Kerbside Waste (Domestic) 185 186 Waste (Commercial) Waste (Other) 187 **Roads, Bridges and Retaining** 188 Walls Engineering Plan Assessment and 188 Works Inspection Fees for works associated with developments Road Opening and Restoration 188

Sportsgrounds	193
Memorial Installation	193
Stormwater Infrastructure	194
Miscellaneous Engineering	194
Assessment Fees	
Stormwater Compliance Plates	194
Stormwater	194
Flood Modelling	194

Charges to Public Utilities, Plumbers, Drainers etc

carried out by Third Party
Property Alignment Levels

Sundry Public Works Items

Gutter Crossings

Restoration Charges where work is

190

190

190

191

Fees for service in 2014-2015

Fees for services provided by Council are shown in the following pages in this section. Each fee that Council sets, is categorised as A, B, C, D, E, F, G or H. These categories denote the primary policy principle used in setting the fee as follows:

Statutory Fee (Set)

The fee charged is prescribed in a regulation or set by legislation at a specific amount.

B Statutory Fee (Discretionary)

The fee charged is discretionary in a regulation or set by legislation up to a maximum amount for the fee.

Fully Subsidised

There is no fee charged for this good/service and it is fully funded by general income. Reasons for a zero cost recovery may include:

- The service is considered a Public Good and provides a broad community benefit.
- Practical restraints limit the ability to be able to charge for services on a user basis, or the revenue collection is so minor as to be outweighed by the cost of collection.
- The desire of Council to encourage usage.

D Partially Subsidised

The fee charged is set to derive a partial contribution to the cost of providing the service - a percentage of the cost of the service is met from general income.

E User Pays - Direct Costs

The fee charged for this good/service is set to recover the annual and/ or maintenance costs. The cost of any assets used in providing the good/service is met from general income (including general purpose grants).

User Pays - Full Cost Recovery

The fee charged for this good/service is set to recover the full costs of its provision, including the cost of replacement of assets and the cost of fixed overheads used in the provision of the good/service.

G User Pays - Market Prices

The fee charged for this good/service is set to generate an appropriate rate of return on the capital invested. H Refundable Deposit

The price charged is a fee that is refundable to the payee after a prescribed condition is met.

The initial deposit payment does not attract GST. But any full or partial forfeiture of the deposit may attract GST.

Note: The General Manager has the power to reduce or waive fees where there is justification.

City of Ryde - Fees and Charges					
	2014/2015				
Description	Fee	Non CoR/ Commercial	Additional Information	Fee Category	GST Included
GENERAL FEE					
Staff Time					
Unless otherwise stated a fee is chargeable of \$159.00 per hour (including GST) (minimum 1 hour, followed by 15 minute increments) for use of Council Officers time if required	159.00			G	Y
Cancellation Fee					
Unless otherwise stated, all cancellations attract a fee of 25% of the original charge, plus a percentage of the fee equal to the percentage of the process completed				D	Y
COMMUNITY HALLS AND MEETING ROOMS FACILITIES					
PREMIUM HALL Civic Hall					
a) Category 1: Standard	134.00		per hour Mon - Fri: 8am - 6pm (minimum 6 hours) Mon - Thur: 6pm - midnight (minimum 6 hours) - security included	G	Y
	190.00		per hour Fri & Sat: 6pm - midnight (minimum 6 hours) Sat, Sun & Public Holidays (minimum 6 hours) - security included	G	Y
	242.00		Overnight (for sales and exhibitions) - security included	G	Y
Bond	1,500.00		per hire (minimum)	Н	N

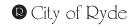
	2014/2015				
		Non CoR/	Additional Information	Fee Category	GST Included
Description	Fee	Commercial			
b) Category 2: Funded Community Groups	107.20		per hour Mon - Fri: 8am - 6pm (minimum 6 hours)	D	Y
20% discount from Category 1 rate			Mon - Thur: 6pm - midnight (minimum 6 hours) - security included		
	152.00		per hour Fri & Sat: 6pm - midnight (minimum 6 hours) Sat, Sun & Public Holidays (minimum 6 hours) - security included	D	Y
Bond	286.00		per hire (minimum)	Н	N
c) Category 3: Religious Worship	113.90		per hour Mon - Fri: 8am - 6pm (minimum 6 hours)	D	Y
15% discount from Category 1 rate			Mon - Thur: 6pm - midnight (minimum 6 hours) - security included		
	161.50		per hour Fri & Sat: 6pm - midnight (minimum 6 hours) Sat, Sun & Public Holidays (minimum 6 hours) - security included	D	Y
Bond	571.00		per hire (minimum)	Н	N
d) Category 4: Unfunded Community Groups and Playgroups *If a Category 4 hirer wants to hire this venue at this time, they are required to pay Category 2 rates. This is in recognition of the subsidy level Category 4	26.50		per hour Mon - Thur: 6pm - midnight (minimum 2 hours) Mon - Fri: 8am - 6pm (minimum 2 hours)	D	Y
hirers receive and that these times are peak times for use			Fri & Sat: 6pm - midnight (minimum 6 hours) Fri & Sat: 6pm - midnight (minimum 6 hours) Sat, Sun & Public Holidays (minimum 4 hours)		
			- security included		
Bond	143.00		per hire (minimum)	Н	N

City of Ryde - Fees and Charges					
	2014/2015				
Description	Fee	Non CoR/ Commercial	Additional Information	Fee Category	GST Included
SECONDARY HALL North Ryde School of Arts Hall					
a) Category 1: Standard	92.50		per hour Mon - Fri: 8am - 6pm (minimum 6 hours) Mon - Thur: 6pm - midnight (minimum 6 hours)	G	Y
	129.00		per hour Fri & Sat: 6pm - midnight (minimum 6 hours) Sat, Sun & Public Holidays (minimum 6 hours)	G	Y
Bond	1,500.00		per hire (minimum)	Н	N
b) Category 2: Funded Community Groups The North Ryde meeting room can be provided free of charge when this Category books the North Ryde School of Arts Hall if there is no alternate booking	46.25		per hour Mon - Fri: 8am - 6pm (minimum 6 hours) Mon - Thur: 6pm - midnight (minimum 6 hours)	D	Y
50% discount from Category 1 rate					
	64.50		per hour Fri & Sat: 6pm - midnight (minimum 6 hours) Sat, Sun & Public Holidays (minimum 6 hours)	D	Y
Bond	172.00		per hire (minimum)	Н	N
c) Category 3: Religious Worship The North Ryde meeting room can be provided free of charge when this Category books the North Ryde School of Arts Hall if there is no alternate booking	74.00		per hour Mon - Fri: 8am - 6pm (minimum 6 hours) Mon - Thur: 6pm - midnight (minimum 6 hours)	D	Y
20% discount from Category 1 rate					
	103.20		per hour Fri & Sat: 6pm - midnight (minimum 6 hours) Sat, Sun & Public Holidays (minimum 6 hours)	D	Y
Bond	342.00		per hire (minimum)	Н	N

	2014/2015				
	2014,		-		
Description	Fee	Non CoR/ Commercial	Additional Information	Fee Category	GST Included
d) Category 4: Unfunded Community Groups and Playgroups The North Ryde meeting room can be provided free of charge when this Category books the North Ryde School of Arts Hall if there is no alternate booking 90% discount from Category 1	9.25		per hour Mon - Fri: 8am - 6pm (minimum 2 hours) Mon - Thur: 6pm - midnight (minimum 2 hours) Fri & Sat: 6pm - midnight (minimum 6 hours) Sat, Sun & Public Holidays (minimum 6 hours)	D	Y
*If a Category 4 hirer wants to hire this venue at this time, they are required to pay Category 2 rates. This is in recognition of the subsidy level Category 4 hirers receive and that these times are peak times for use					
Bond	342.00		per hire (minimum)	Н	N
GENERAL HALLS Eastwood Hall, Shepherd's Bay Hall, West Ryde Hall, Trafalgar Place Hall, Brush Farm Forster Hall, Putney Tennyson Bowls Club, West Ryde Community Centre Hall					
a) Category 1: Standard	72.00		per hour Mon - Fri: 8am - 6pm (minimum 2 hours) Mon - Thur: 6pm - midnight (minimum 2 hours)	G	Y
	82.00		per hour Fri & Sat: 6pm - midnight (minimum 6 hours) Sat, Sun & Public Holidays (minimum 6 hours)	G	Y
Bond	684.00		per hire (minimum)	Н	N
b) Category 2: Funded Community Groups i) 50% discount from Category 1 (Casual Hire)	36.00		per hour Mon - Fri: 8am - 6pm (minimum 2 hours) Mon - Thur: 6pm - midnight (minimum 2 hours)	D	Y
	41.00		per hour Fri & Sat: 6pm - midnight (minimum 4 hours) Sat, Sun & Public Holidays (minimum 4 hours)	D	Y
ii) 60% discount from Category 1 (Regular Hire)	28.80		per hour Mon - Fri: 8am - 6pm (minimum 2 hours) Mon - Thur: 6pm - midnight (minimum 2 hours)	D	Y
	32.80		per hour Fri & Sat: 6pm - midnight (minimum 4 hours) Sat, Sun & Public Holidays (minimum 4 hours)	D	Y

City of Ryde - Fees and Charges					
	2014/2015				
Description	Fee	Non CoR/ Commercial	Additional Information	Fee Category	GST Included
Bond	172.00		per hire (minimum)	Н	N
c) Category 3: Religious Worship i) 20 % discount from Category 1 (Casual Hire)	57.60		per hour Mon - Fri: 8am - 6pm (minimum 2 hours) Mon - Thur: 6pm - midnight (minimum 2 hours)	D	Y
1) 20 % discount from Category (Casual Fine)	65.60		per hour Fri & Sat: 6pm - midnight (minimum 4 hours) Sat, Sun & Public Holidays (minimum 4 hours)	D	Y
ii) 25% discount from Category 1 (Regular Hire)	54.00		per hour Mon - Fri: 8am - 6pm (minimum 2 hours) Mon - Thur: 6pm - midnight (minimum 2 hours)	D	Y
	61.50		per hour Fri & Sat: 6pm - midnight (minimum 4 hours) Sat, Sun & Public Holidays (minimum 4 hours)	D	Y
Bond	358.00		per hire (minimum)	Н	N
d) Category 4: Unfunded Community Groups and Playgroups 90% discount from Category 1	7.20		per hour Mon - Fri: 8am - 6pm (minimum 2 hours) Mon - Thur: 6pm - midnight (minimum 2 hours)	D	Y
*If a Category 4 hirer wants to hire this venue at this time, they are required to pay Category 2 rates. This is in recognition of the subsidy level Category 4 hirers receive and that these times are peak times for use			Fri & Sat: 6pm - midnight (minimum 4 hours) Sat, Sun & Public Holidays (minimum 4 hours)		
Bond	86.00		per hire (minimum)	Н	N
MEETING ROOMS Gladesville Meeting Room, North Ryde Meeting Room, Brush Farm House Carpenter Room, Eastwood Women's Rest Centre, Eastwood Croquet Club, West Ryde Community Centre Meeting Room, Eastwood Hall Meeting Room (could include new meeting rooms, potential meeting rooms in the Civic Hall, meeting rooms located in existing facilities attached to a licence, e.g.: Eastwood & Ryde Netball Club House)					
a) Category 1: Standard	36.00		per hour Mon - Fri: 8am - 6pm (minimum 2 hours) Mon - Thur: 6pm - midnight (minimum 2 hours) Fri & Sat: 6pm - midnight (minimum 2 hours) Sat, Sun & Public Holidays (minimum 2 hours)	G	Y
Bond	228.00		per hire (minimum)	Н	N

City of Ryde - Fees and Charges					
	2014,	/2015			
Description	Fee	Non CoR/ Commercial	Additional Information	Fee Category	GST Included
b) Category 2: Funded Community Groups 50% discount from Category 1	18.00		per hour Mon - Fri: 8am - 6pm (minimum 2 hours) Mon - Thur: 6pm - midnight (minimum 2 hours) Fri & Sat: 6pm - midnight (minimum 2 hours) Sat, Sun & Public Holidays (minimum 2 hours)	D	Y
Bond	114.00		per hire (minimum)	Н	N
c) Category 3: Religious Worship 20% discount from Category 1	28.80		per hour Mon - Fri: 8am - 6pm (minimum 2 hours) Mon - Thur: 6pm - midnight (minimum 2 hours) Fri & Sat: 6pm - midnight (minimum 2 hours) Sat, Sun & Public Holidays (minimum 2 hours)	D	Y
Bond	114.00		per hire (minimum)	Н	N
d) Category 4: Unfunded Community Groups and Playgroups 90% discount from Category 1	3.60		per hour Mon - Fri: 8am - 6pm (minimum 2 hours) Mon - Thur: 6pm - midnight (minimum 2 hours) Fri & Sat: 6pm - midnight (minimum 2 hours) Sat, Sun & Public Holidays (minimum 2 hours)	D	Y
Bond	86.00		per hire (minimum)	Н	N
ARTIST STUDIO Various SPECIALTY VENUES & SPECIAL REQUESTS	36.00			D	Y
Brush Farm House & Grounds (cocktail parties, private dinners, weddings, conferences, etc), Civic Centre Meeting Rooms, Civic Centre Council Chambers or any other Council owned facility			Price on Application	G	Y
All Categories					
ADDITIONAL COSTS					
Cleaning					
Premium Hall	154.00		per clean	F	Y
Secondary Hall, General Hall and Meeting Rooms	51.50		per clean	F	Υ



	2014/2015				
Description	Fee	Non CoR/ Commercial	Additional Information	Fee Category	GST Included
Public Liability Insurance Applies to any casual hirer of facilities who do not have their own public liability insurance. Use of Council's public liability insurance does not extend to incorporated bodies, sporting clubs, churches or associations of any kind.	62.00		per hire	F	Y
Key Bond Should a key be issued, for any use of Council property, a per key refundable bond will additionally apply over and above any other charges.			Price included in Hall Bond	Н	N
Security Applies to hirers, where deemed necessary or where requested. See explanatory notes.	41.00		per hour (minimum 3 hours)	F	Y
Room Set Up and Break Down Applies to casual hirers who require Council to set up and break down the room and who don't have security present. If security is being provided room set up and break down is inclusive of cost.	46.50		per hour (minimum 3 hours)	F	Y
Data Projector (where available)	69.00		per half day. Category 1 casual users only. Complimentary to Category 2, 3 & 4	G	Y
	138.00		per full day. Category 1 casual users only. Complimentary to Category 2, 3 & 4	G	Y
Piano Use	50.00		Daily	G	Y
	150.00		Weekly	G	Y
Piano Use Ryde Eisteddfod	25.00		Daily	G	Y
	75.00		Weekly	G	Y
Public Holiday Surcharge Public Holidays may attract a surcharge			An additional 25% of the hire fees applies for public holiday use of a facility should Council incur additional cost.	E	Y
Per Hour After Midnight Surcharge Applies to any hire after midnight			An additional 25% of the hire fees may apply after midnight should Council incur any additional cost. If no extra cost is incurred the standard rate applies.	Е	Y
Replacement Key or Keycard	20.00		per item	F	Y

Explanatory Notes Community Facilities/Venues

Further details can be found in the conditions of hire form.

CATEGORIES OF HIRE

Category 1 - Standard

This includes but is not limited to hire by individuals, commercial operators or for commercial activities, political organisations, schools, tertiary institutions and local, state and federal government (with the exception of the City of Ryde).

Categories outlined below are exceptions to this standard rate.

Category 2 - Funded Community groups

Community is defined as schools located within the City of Ryde and non profit organisations based in or providing community or leisure services to the residents of the City of Ryde.

Category 3 - Religious Worship

Activities for the purpose of religious worship or general congregation where the organisation is located within Ryde.

Category 4 - Unfunded Non-Profit Groups

Activities for the benefit of the community, such as education, leisure, social, cultural activities which meet priority outcomes in Council's Management and Social Plan and are run by small and emerging Non-Profit groups or charities (that do not receive recurrent/ongoing state or federal funding) which are located within the City of Ryde.

This includes Playgroups.

Groups in this category (with the exception of Playgroups) will be reviewed after two years. This category aims to support groups to become sustainable at the time of development. During this time, Council's Community Services department can assist groups to develop and source ongoing funding.

DISCOUNTS & SUBSIDIES

Regular Category 1 hirers may receive a 10% discount if they pay one month in advance.

FEES & CHARGES FOR EACH VENUE

Costs to hire a facility include bonds, hall hire costs and in some cases "Additional Fees" as outlined in the fees and charges schedule.

BONDS

Bond to be paid at time of booking. Council may retain the bond for any breach of the "Conditions of Hire", including any costs associated with cleaning, damage, variation or cancellation to the booking. The bond will be refunded after hire less any charges for cleaning, damage or in the event of a cancellation or variation to the booking.

The amount listed in the fees and charges for each facility is a minimum bond only. The General Manager may increase the bond amount if the use is deemed to be a higher risk activity.

Regular hirers can request in writing, to use a bond release form and pay 4 weeks in advance, instead of paying the required bond up front.

DEFINITIONS

Occasional Hirer - less than 12 bookings per financial year

Regular Hirer - 12 or more bookings per financial year

Non-Profit Organisations - A non-profit organisation is an organisation that is not operating for the profit or gain (either direct or indirect) of its individual members. This applies both while the organisation is operating and when it winds up.

RECURRENT/ONGOING STATE OR FEDERAL FUNDING

This refers to funding received from government on a recurrent/ongoing basis, to support the costs of the organisations operations.

SECURITY

Security will not be required for the following activities:

Meeting Rooms (eg. Gladesville Library)

Routine activities by playgroups, seniors groups, community colleges and other leisure classes like dancing and martial arts.

Security <u>may be</u> required for the following activities:

Private social hire such as 21st birthday parties and weddings

When requested by the hirer

At the Civic Hall, which is already included in the fee (ie. No additional security charge).

For other activities not listed above, security requirements would be at the discretion of Council officers based on the perceived risk to participants, neighbours and Council's property.

MINIMUM HOURS OF USE

The General Manager has the flexibility to reduce minimum hours of use for each hire on a case by case basis.

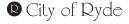
COMPLIMENTARY HOUR

The General Manager has the discretion to provide one hour of complimentary hire to larger activities to support the groups cleaning the venue.

BRUSH FARM HOUSE

Brush Farm House is a heritage listed building which has limitations for use. The General Manager can limit types of use based on the appropriateness and potential impact on this facility.


When hiring Brush Farm House meeting rooms or hall, hirers are permitted to access the garden, only if there is no dedicated hirer for the use of the garden.



City of Ryde - Fees and Charges					
	2014/2015				
Description	Fee	Non CoR/ Commercial	Additional Information	Fee Category	GST Included
COMMUNITY EVENTS					
EVENT MANAGEMENT					
Community is defined as non-profit organisations based in or providing community services to the residents of the City of Ryde and Schools located within the City of Ryde					
Commercial, political and others is defined as any other organisation including non-profit organisations and schools not based in the City of Ryde					
Category 1 Events					
a) Fete stall					
- community	177.00			F	Y
- local retailers based in Eastwood	177.00			F	Y
- commercial, political and others	380.00			G	Y
b) Space (12' x 8')					
- community	62.00			F	Y
- local retailers based in Eastwood	62.00			F	Y
- commercial, political and others	231.00			G	Y
c) Food stall additional fee	100.00		Additional to Fete stall or Space fee Includes food site inspection	F	Y
d) Power	90.00			F	Y
e) Electrical tagging - Granny Smith Festival					
per item	12.00			G	Y

City of Ryde - Fees and Charges					
	2014,	/2015			
Description	Fee	Non CoR/ Commercial	Additional Information	Fee Category	GST Included
Category 2 Events					
a) Fete stall / Food fete stall					
- community	92.50			F	Y
- commercial, political and others	190.00			G	Y
b) Space (12' x 8') / Food stall space					
- community	51.50			F	Y
- community space (information only)			Free site only for dissemination of community service information only		
- commercial, political and others	103.00			G	Y
c) Power	at cost			F	Y
Miscellaneous					
a) Special functions and activities	at cost			G	Y
b) Trestle table (optional extra)					
- community	24.00			F	Y
- commercial, political and others	42.00			G	Υ
Cinema in the Park					
Community rate for up to 5 screenings space only	143.00			F	Y
Commercial rate for up to 5 screenings	319.00			G	Y
Refunds - Event Cancellation					
Greater than 4 weeks notice of cancellation prior to event - full refund					
One week to four weeks notice of cancellation prior to event - 20% of fee					
Within seven days prior to event - 50% of fee					
Cancellation on the day or failure to attend - 100% of fee					
Non compliance with City of Ryde terms and conditions and removal from site - 100% of fee					

City of Ryde - Fees and Charges					
	2014/2015				
Description	Fee	Non CoR/ Commercial	Additional Information	Fee Category	GST Included
Banners on Smart Poles					
a) Hire of banner arms on Smart Poles - Category 1 Locations main arterial Roads including Devlin St, Delhi Rd, Lane Cove Rd	56.50		All users of Smart Poles must meet the Terms and Conditions of the City Banner Program (Price based per week, per pole)	G	N
b) Hire of banner arms on Smart Poles - Category 2 Locations including Blaxland Rd, Constitution Rd, Waterloo Rd, Herring Rd, Belmore St, Chatham Rd	45.50		All users of Smart Poles must meet the Terms and Conditions of the City Banner Program (Price based per week, per pole)	G	N
c) Hire of banner arms on Smart Poles - Category 3 Locations - Park areas including Ryde Park, Ryde Riverside Reserve, Eastwood Park	34.50		All users of Smart Poles must meet the Terms and Conditions of the City Banner Program (Price based per week, per pole)	G	N
d) Installation and removal of banners (Minimum period 2 weeks, Maximum 4 weeks for any one period)			Price on application * based on price from contractor	G	N
e) Discounts - Local based community groups, sporting groups and schools who are non profit receive a 50% discount of banner arm hire only					
- Churches, non profit organisations who are not locally based, non profits who have paid staff, government departments and other local Councils receive a discount of 25% of banner arm hire only					
COMMUNITY AND CULTURAL					
Ryde Youth Theatre					
a) Theatre Skills Development- ONE SESSION	6.00		Per session per person	E	Y
b) Theatre Skills Development- Term Fee (paid in advance)	60.00		10 week term. Workshops leading to major production	E	Y
c) Theatre Skills Development- Two Terms Fee (paid in advance)	100.00			Е	Y
d) Theatre skills Grade 5/6 workshop	60.00		Per person per term for 10 weeks workshop for younger age requiring intensive supervision	E	Y
e) Writing workshops	30.00		Per person per term for 10 weeks	E	Y
f) School Holidays Workshops	30.00		per person per term maximum of 2 hours per session	E	Υ



City of Ryde - Fees and Charges					
	2014/2015				
Description	Fee	Non CoR/ Commercial	Additional Information	Fee Category	GST Included
Tickets					
a) Tickets to minor productions	5.00		Per person per session including tea and coffee	E	Y
b) Tickets to major productions					
- Adult	20.00		Additional charges apply for online bookings and GST	E	Y
- Concession	10.00		Additional charges apply for online bookings and GST	E	Y
- Family tickets (Family of 4 consisting of 2 adults and 2 children)	50.00		Additional charges apply for online bookings and GST	E	Y
HOME MODIFICATION AND MAINTENANCE					
Home Modification and Maintenance Service					
a) Handy person service provided to and paid for by customers (includes quote, travel and preparation)	39.00		per hour - residents located within the City of Ryde/ Hunters Hill Sub Region	D	N
b) Handy person service provided to customer and paid for by government body			Full cost of service plus 20% administration fee	F	N
IMMUNISATION					
Immunisation					
a) Immunisation services	5.10		per child treatment up to a maximum of \$20 per family visit	D	N
b) Transcript of Immunisation record	39.00		per transcript	D	N

City of Ryde - Fees and Charges					
	2014/2015				
Description	Fee	Non CoR/ Commercial	Additional Information	Fee Category	GST Included
SPORTSGROUND, PASSIVE PARKS & RESERVES					
Access to Property via a Park Permission granted for period of up to 3 consecutive days					
a) Initial Inspection fee (includes issue of 1 x lock and key)	148.00	NA		F	Y
b) Refundable damage deposit/bond	1,140.00	NA	minimum (having regard to the circumstances)	Н	N
Application Fee for Easement	521.00	NA	per application	F	Y
Bonds - Sporting Fields/Park Fields					
a) Casual Hire - Events (over 50 people)	286.00	571.00	minimum (having regard to the circumstances)	Н	N
b) Sports Fields	228.00	571.00	minimum (having regard to the circumstances)	Н	N
c) Key Deposit	86.00	86.00	per key	Н	N
Cancellation Fee - Sporting Fields/Park Bonds	74.00	74.00	Cancellation fee plus any expenses incurred on the facility preparation; less than 7 days notice, no refund payable	E	Y
Dinghy Storage Racks					
Annual Fee	286.00	571.00	each per year; new application determined on pro rata basis	D	Y
Retrieval of dinghy from depot	138.00	138.00	each time	D	Υ
Placement of dinghy back into depot	138.00	138.00	each time	D	Y
Dog Training	583.00	1,220.00	per oval per season	D	Y
Events/Gatherings					
Event/gathering (individual or organisation) 0-50 people per day, passive parks only	Free	775.00	Plus applicable groundsman's wages and GST	С	Y
Event/gathering (individual or organisation) 51-100 people per day, passive parks only	124.00	775.00	Plus applicable groundsman's wages and GST	D	Y
Event/gathering (individual or organisation) > 100 people per day, passive parks only	252.00	1,530.00	Plus applicable groundsman's wages and GST	D	Y

City of Ryde - Fees and Charges					
	2014/2015				
Description	Fee	Non CoR/ Commercial	Additional Information	Fee Category	GST Included
Ground Hire - Sporting Fields					
a) Aussie Rules, Hockey, Rugby League, Rugby Union, Soccer					
Level 1 Sports Fields typically a full size fenced field with good amenities*			All sportsground fees and its structure would be subject to the Pricing and Equity Policy, following adoption by Council		
Seasonal Weekend Hire	110.00	225.00	per field per day (plus lighting if applicable)	D	Υ
Seasonal Weekday Hire	24.00	46.00	per hour per field (plus lighting if applicable)	D	Y
Casual Hire	367.00	736.00	per field per day plus applicable groundsman's wages and GST (plus lighting if applicable)	D	Y
Level 2 Sports Fields typically a full sized senior field with adequate amenities*					
Seasonal Weekend Hire	75.00	140.00	per field per day (plus lighting if applicable)	D	Y
Seasonal Weekday Hire	17.90	34.00	per hour per field (plus lighting if applicable)	D	Y
Casual Hire	245.00	499.00	per field per day plus applicable groundsman's wages and GST (plus lighting if applicable)	D	Y
Level 3 Sports Fields typically a mini field or senior field with limited amenities*					
Seasonal Weekend Hire	45.00	92.50	per field per day (plus lighting if applicable)	D	Y
Seasonal Weekday Hire	11.80	23.50	per hour per field (plus lighting if applicable)	D	Y
Casual Hire	122.00	248.00	per field per day plus applicable groundsman's wages and GST (plus lighting if applicable)	D	Y
b) Athletics					
Dunbar Park - seasonal hire*	5,520.00	NA	per season	D	Y
Dunbar Park - casual hire	490.00	996.00	per day	D	Y

City of Ryde - Fees and Charges					
	2014/2015				
Description	Fee	Non CoR/ Commercial	Additional Information	Fee Category	GST Included
c) Baseball					
Seasonal Weekend Hire	66.00	83.00	per field per day (plus lighting if applicable)	D	Υ
Seasonal Weekday Hire	17.90	34.00	per hour per field (plus lighting if applicable)	D	Y
Casual Hire	245.00	499.00	per field per day plus applicable groundsman's wages and GST (plus lighting if applicable)	D	Y
d) Cricket					
Level 1 Cricket Ovals Turf wickets*					
Seasonal Weekend Hire	352.50	712.50	per field per day (plus lighting if applicable)	D	Y
Seasonal Weekday Hire	NA	NA	Not available for training	D	N/A
Casual Hire	490.00	996.00	per field per day plus applicable groundsman's wages and GST (plus lighting if applicable)	D	Y
Level 2 Cricket Ovals Artificial Wickets*					
Seasonal Weekend Hire	66.00	127.00	per field per day (plus lighting if applicable)	D	Y
Seasonal Weekday Hire	17.90	34.00	per hour per field (plus lighting if applicable)	D	Y
Casual Hire	245.00	499.00	per field per day plus applicable groundsman's wages and GST (plus lighting if applicable)	D	Y
Level 3 Cricket Ovals Concrete Wickets*					
Seasonal Weekend Hire	41.00	83.00	per field per day (plus lighting if applicable)	D	Y
Seasonal Weekday Hire	11.90	23.50	per hour per field (plus lighting if applicable)	D	Y
Casual Hire	122.00	248.00	per use per field plus applicable groundsman's wages and GST (plus lighting if applicable)	D	Y
Cricket Practice Nets	14.80	30.00	per hour	D	Y

City of Ryde - Fees and Charges					
	2014/2015				
Description	Fee	Non CoR/ Commercial	Additional Information	Fee Category	GST Included
e) Netball					
Netball Courts					
Seasonal Weekend Hire	227.00	462.00	per court per season	D	Y
Seasonal Weekday Hire (Brush Farm Park & Meadowbank Park Per Court)	1.50	2.80	per court per hour (plus lighting if applicable)	D	Y
Casual Hire	9.70	18.90	per court per hour (plus lighting if applicable)	D	Y
f) Touch Football, Oz Tag					
Seasonal Weekday Hire	11.90	23.50	per hour per field (Touch/OzTag), plus lighting if applicable	D	Y
Casual Hire	122.00	248.00	per use per field plus applicable groundsman's wages and GST (plus lighting if applicable), for mid week and weekend use	D	Y
g) Presentation & Registration Days					
Presentation Days	110.00	213.00	per day	D	Y
Registration Days	55.50	106.50	per day	D	Y
Event/gathering (individual or organisation) on sportsgrounds			Relevant sportsground casual hire fee applies	D	Y
Skate Boarding Clinics	15.00	15.00	per session	D	Y
Personal Training	Free	Free	For sessions provided by Skateboarding Australia only	D	Y
a) Up to 3 people			No fee - registration only required		
b) 4 to 10 people					
Subject to availability. Maximum 6 times per week.	200.00	200.00	per quarter	D	Y
c) More than 10 people					
Subject to availability. Maximum 6 times per week.	375.00	375.00	per quarter	D	Y
Active in Ryde - program fee			Cost recovery	F	Y

City of Ryde - Fees and Charges					
	2014/2015				
Description	Fee	Non CoR/ Commercial	Additional Information	Fee Category	GST Included
Public Liability Insurance Applies to any casual hirer of facilities who do not have their own public liability insurance. Use of Council's public liability insurance does not extend to incorporated bodies, sporting clubs or associations of any kind. It can only be used up to a maximum of 10 occasions per annum	63.00	63.00	per hire	F	Y
School Use Of Council Sporting Fields Seasonal COR School Hire (excepting schools outside COR and turf wickets - see explanatory notes*)					
School Use Of Council Sporting Fields For School Carnivals And Sport Gala Days	308.00	553.00	per day, per field	D	Y
Unauthorised Use Use of a sportsground without an approved permit from Council	252.00	501.00	Penalty per field plus hiring costs	G	Y
Waste Management Refer to Public Works - At Call Waste Removal Service charges					

Explanatory Notes - Parks

BONDS

Should Council incur costs in excess of the bond held, the hirer will be responsible for the repayment of these costs to Council. In the instance where a hirer has already been charged a bond for seasonal weekend and/or seasonal weekday hire, no additional bond is required for additional hires by the same organisation for a similar activity. All bonds will be subject to the approval of Group Manager, Community Life as being appropriate for the proposed activity.

CANCELLATIONS AND REFUNDS

Cancellation fees do not apply in the event of wet weather or if the booking is transferred to another date or facility. Administration of Refunds will be as per the terms and conditions detailed on the booking form completed by the applicant.

DISCOUNTS AND SUBSIDIES

Subsidies can be applied for by written application to the General Manager. Applications will be considered based on

- the location of the organisation
- the targeting of the activity to residents of the COR
- the organisation's provision of annual reports, including financial statements
- the organisation's ability to address community needs outlined in Council's Management Plan or be activities assisting with emergency relief, humanitarian support, or those activities that address critical, emerging and recognised needs.

Discounts and subsidies are time limited and hirers who receive a discount or subsidy may be required to acknowledge City of Ryde in publicity material.

REDUCED FEES - CONTRIBUTIONS TOWARDS COUNCIL OWNED INFRASTRUCTURE

Organisations who have made contributions toward Council owned sporting infrastructure from 1 July 2009, will be eligible to apply for a reduction in sportsground related fees and charges subject to the approval of the General Manager. Criteria/factors as prescribed by Council will determine the level of reduction including the consideration of the level of contribution and the benefit derived by other users within the COR community as a result of the improvement.

FLOODLIGHTING

Floodlighting is charged at a specific hourly rate, based on the operating and maintenance costs of the infrastructure at each individual facility. These hourly rates are included within the schedule of fees and charges.

INSURANCE - PUBLIC LIABILITY INSURANCE CONTRIBUTION

Applies to any casual hirer of facilities who do not have their own insurance and are hiring a facility for no more than 10 days within a 12 month period. Use of Council's Public Liability Insurance does not extend to incorporated bodies, sporting clubs or associations of any kind.

NON-COR ORGANISATIONS / INDIVIDUALS

For the COR fee to be applicable, an organisation must be named or based in a suburb within the Ryde Local Government Area and/or be able to provide documented evidence that more than 60% of their members are residents in the City of Ryde and that their total membership is significant enough to justify the exclusive use of a facility for a specified period. For the COR fee to be applicable for individuals, they must have a residential address within the City of Ryde.

PERSONAL TRAINING

The schedule does not confer exclusive rights to a specific area or sportsground - all usage is subject to minimising impact on other park users.

PRE-SEASON TRAINING

The pre-season period commences one month prior to the commencement of the season. Usage of sportsgrounds during this period is subject to availability from the code in season.

SEASONAL DEFINITION

The winter season is from the 2nd full weekend of April to the 2nd to last weekend of August. The summer season is from the 2nd full weekend of September to the 2nd to last weekend of March.

SPORTSGROUNDS

Casual Hire – full or half day hire for one off events which do not occur on a regular basis – refunds do occur in the event of wet weather or ground closure by Council.

Dunbar Park – seasonal hire includes weekends plus 5 evenings training after 4.00pm on weekdays, plus preseason training during August.

Level 1 Sports Fields for Aussie Rules, Hockey, Rugby League, Rugby Union, Soccer - Christie Park 1, Ryde Park 1, ELS Hall Park 1 & 3. Level 1 Sports Fields - typically a full size, fully fenced senior field with good amenities (e.g. includes toilets, change rooms, canteen, floodlighting).

Level 1 Cricket Wickets - Turf wickets at Eastwood Park, ELS Hall 1 & 3. Rvde Park 1

School Hire – the casual or seasonal use of a specific sportsground or park for school sport and Personal Development Health & Physical Education (PDHPE) during normal school hours. All schools within the COR pay no ground hire fees for the use of sporting fields for normal school sport and PDHPE within normal school hours (9.00am to 4.00pm, Mon - Fri). Hire of turf cricket wickets will incur normal rates (excepting use for the Alan Davidson Shield - no charge). Schools from outside COR will be subject to normal COR hire rates. Carnivals and Gala Days will be subject to applicable hire rates.

Seasonal Weekday Hire – seasonal fee based on the hourly use of a specific sportsground on at least more than 10 occasions during the defined season - no refund in the event of wet weather. Note that seasonal weekday hire of a ground for cricket training also includes cricket nets where available.

Explanatory Notes - Parks (Continued)

Seasonal Weekend Hire – seasonal hire fee for full (or half day pro rata) use of a specific sportsground on a weekend day between the hours of 8.00am to 6.00pm on Saturdays and 9.00am to 6.00pm on Sundays – no refunds in the event of wet weather. Maximum hire charges apply for Cricket and Baseball grounds where a club or association will be charged a seasonal fee of no more than 20 days use for the booking of a ground during a summer season.

Level 2 Cricket Wickets - Synthetic wickets at Bill Mitchell Park 1, Bremner Park, Brush Farm Park, Gannan Park, Marsfield Park, Meadowbank 2/3,4, 7/8, 10/11/12, Monash Park, Morrison Bay Park 2/3, 4/5,6, North Ryde Park, Pidding Park, Tuckwell Park, Westminster Park.

Level 2 Sports Fields for Aussie Rules, Hockey, Rugby League, Rugby Union, Soccer - Bill Mitchell Reserve, Bremner Park, Christie Park 2, Eastwood Park Lower and Upper, ELS Hall 2, Magdala Park 1, Marsfield Park, Meadowbank 2,3,4,7,8,9,11,12,13, Monash Park, Morrison Bay Park 2,3,4,6, North Ryde Park, Peel Park, Pidding Park, Santa Rosa 1, Tuckwell Park, Waterloo Park, Westminster Park. Level 2 Sports Fields - typically a full sized senior field with adequate amenities (e.g. includes toilets, may include change rooms, canteen and/or floodlighting).

Level 2 Sports Fields for Baseball - ELS Hall 2, Gannan Park, Magdala Park 1 & 2, Meadowbank 1, Pioneer Park, Waterloo Park. Level 2 Sports Fields - typically a full sized senior field with adequate amenities (e.g. includes toilets, may include change rooms, canteen and/or floodlighting).

Level 3 Sports Fields for Aussie Rules, Hockey, Rugby League, Rugby Union, Soccer - Fontenoy Park Fields 1 & 2, Magdala Park Fields 2 & 3, Meadowbank Park Fields 5 & 6, Morrison Bay Park Field 1 & 5, Ryde Park 3, Santa Rosa Park Fields 2 & 3. Level 3 Sports Fields - typically a junior or senior facility with basic amenities (e.g. may include toilets, change rooms and/or canteen).

Level 3 Cricket Wickets - Bill Mitchell Park 2, Cleves Park, Darvall Park, Santa Rosa 1, Tyagarah Park.

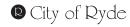
Floodlighting Schedule

Park	2014/15 Hourly Fee
Brush Farm Park	7.20
Christie Field 1	16.40
Christie Field 2	5.70
Eastwood Lower Oval	7.85
Eastwood Upper Oval	2.00
ELS Hall Field 1	14.30
ELS Hall Field 2	25.80
ELS Hall Field 2 Half Lights	16.20
ELS Hall Field 3	13.70
Magdala Field 1 - Competition	16.75
Magdala Field 1 - Training	11.30
Magdala Field 2/3	5.60
Marsfield Field 1	3.90
Marsfield Field 2	7.85
Meadowbank Field 2	5.65
Meadowbank Field 3	7.50
Meadowbank Field 4	5.90
Meadowbank Field 7	3.55
Meadowbank Field 8	4.00
Meadowbank Field 9	3.95
Meadowbank Netball Section 1	17.70
Meadowbank Netball Section 1 Half Lights	11.70
Meadowbank Netball Section 2	13.95
Meadowbank Netball Section 2 Half Lights	9.15
Monash	7.10
North Ryde Park	7.95
Pidding Park	14.00
Pidding Park Half Lights	8.35
Ryde Field 1	6.45
Ryde Field 3	4.60
Waterloo Park - Competition	11.10
Waterloo Park - Training	8.30
Westminster	5.10

City of Ryde - Fees and Charges					
	2014/2015				
Description	Fee	Non CoR/ Commercial	Additional Information	Fee Category	GST Included
PUBLIC LIBRARIES					
The following fees and charges relate to services provided to members of the Ryde Library Service					
Annual Membership					
Annual Membership of the Ryde Hunters Hill Library Service (people that live within the CoR and Hunters Hill Council Boundary)	Free			С	N/A
Visitor Membership - Computers only	5.40		Annual membership that provides access to public computers, printing and photocopying for those who do not wish to become full members	D	N
Overdue Library Loans					
All borrowing privileges will be suspended until overdue items are returned and/or accumulated fines paid					
a) Weekly fines	2.50	2.50	per item per week	G	N
b) "Fast Reads" overdue charge	1.00		per item per day	G	N
Lost or Damaged Library Stock					
a) Replacement processing charge	17.90		Plus purchase price paid (or as assessed in case of donations)	G	N
b) Non-refundable charges (apart from stock processing fee)					
- lost piece/s of toy (including toy box or lid) Charge applies only if toy is still in a condition suitable for loan - otherwise replacement charge applies	7.10		per piece	D	N
- lost toy bag	1.90			D	N
- Audio visual case lost/broken/defaced	3.20			D	N
- Audio visual paper insert lost/damaged	4.60		Processing fee for replacement of lost insert. Item retained in collection	D	N
- lost or damaged item wrap	7.10			D	N
c) Replacement of parts of audio-visual items					
- cassettes	14.80			D	N
- compact discs	17.20			D	N

P City of Ryde

City of Ryde - Fees and Charges					
	2014/2015				
Description	Fee	Non CoR/ Commercial	Additional Information	Fee Category	GST Included
d) Replacement of lost/damaged tags, e.g. RFID, barcode	1.90			D	N
e) Replacement of Lost or Damaged Library Membership Card	5.40	5.40		D	N
Book Sales					
Sale of books withdrawn from Library stock (and donations not wanted for inclusion in stock) are periodically sold at prices determined by the General Manager			As advertised including GST	G	Y
Library Photocopiers/Printers Copy/Printing charges (self serve photocopiers only)					
a) Black and white plain paper copiers					
- A4 size sheets	0.20		per page	G	Y
- A3 size sheets	0.40		per page	G	Y
b) Colour copier					
- A4 size sheets	1.20	1.20	per page	G	Y
- A3 size sheets	2.40	2.40	per page	G	Y
c) Microfilm/microfiche printer	0.40		per page	G	Y
Library/Information Retrieval					
a) Specialised research for clients	162.00		per hour (Minimum of 1 hour, followed by 15 minute increments)	Е	Y
(e.g. house history search, statistical profile package)					
b) Printouts from specialised databases					
- A4 size sheets (B&W)	0.20		per page	G	Y
- A4 size sheets (Colour)	1.20	1.20	per page	G	Y
c) Inter-library loan (Charges levied upon Ryde Library Services)	2.30		Actual charge as billed plus GST. Processing fee of \$2.30 per item applies	D	Y
d) Local studies photographs			Actual charge as billed plus GST and \$5.65 Postage & Handling	D	Y



	2014/2015				
- Description	Fee	Non CoR/ Commercial	Additional Information	Fee Category	GST Included
Library Publications and Promotions					
a) Postcards	1.00	1.00	each	G	Y
	5.00	5.00	per pack of 8	G	Υ
	6.00	6.00	per pack of 10	G	Y
b) "A Place of Pioneers" by Philip Geeves	6.50	6.50		D	Υ
c) Then & now photographic book by Ryde Bicentenary Mementos Task Force	6.00	6.00		D	Υ
d) A Wonderful Pair of Shoes	15.00	15.00		G	Y
e) Oral History Booklets	6.00	6.00	each	G	Y
f) Sweet and Savoury Family Favourites, a collection of recipes and family memories from Ryde's residents	15.60	15.60	Priced at cost plus 50% (processing fee)	G	Y
g) New Publications			Priced at cost plus 50% (processing fee)	G	Y
Activities and User Education					
a) Standard literacy programs	Free	Free	For example, early literacy storytimes	С	N/A
b) Children's/Youth/Adult activities - basic	3.00	3.00		D	Y
c) Children's/Youth/Adult activities - standard	7.50	7.50		D	Y
d) Children's/Youth/Adult activities - premium	Cost	Cost	Premium activities - calculated by dividing direct or full cost by number of participants. Indicative price children \$8-\$30; youth \$8-\$90; adults \$10-\$150, concession available	E,F	Y
e) Workshops and training sessions - basic	Free	Free	For example, library orientation or charity workshop	С	N/A
f) Workshops and training sessions - standard	16.50	16.50	Concession available - \$11.50	D	Y
g) Workshops and training sessions - premium	Cost	Cost	Direct/staff costs as applicable divided by participants	E,F	Y
h) Book club membership	40.00	40.00	Annual membership fee per group	G	Y
I) Library bags	1.50	1.50	each	G	Y
Library Merchandise			Priced at cost plus 50% (processing fee)	G	Y

City of Ryde - Fees and Charges					
	2014,	/2015			
Description	Fee	Non CoR/ Commercial	Additional Information	Fee Category	GST Included
Trees on Private Land - DCP 9.6 Tree Preservation Assessment Charges					
a) Residential (Non Strata)					
i) Tree Permit Applications under DCP Part 9.6 - Tree Preservation Residential dwellings (non strata)	64.00		per tree, up to 2 trees	G	N
ii) Tree Permit Applications under DCP Part 9.6 - Tree Preservation Residential dwellings (non strata)	160.00		3 trees	G	N
iii) Tree Permit Applications under DCP Part 9.6 - Tree Preservation Residential dwellings (non strata)	21.00		per additional tree (more than 3) per property	G	N
b) Pensioner discount (Residential - Non Strata Only)					
i) Tree Permit Applications under DCP Part 9.6 - Tree Preservation Residential dwellings (non strata) 50% pensioner discount	32.00		per tree, up to 2 trees Proof of pensioner status must be provided	D	N
ii) Tree Permit Applications under DCP Part 9.6 - Tree Preservation Residential dwellings (non strata) 50% pensioner discount	80.00		3 trees Proof of pensioner status must be provided	D	N
iii) Tree Permit Applications under DCP Part 9.6 - Tree Preservation Residential dwellings (non strata) 50% pensioner discount	10.70		per additional tree (more than 3) per property Proof of pensioner status must be provided	D	N
c) Commercial and other (Pensioner discount not available)					
i) Tree Permit Applications under DCP Part 9.6 - Tree Preservation Commercial and other properties including common property within strata titles.	127.00		per tree, up to 2 trees	G	N
ii) Tree Permit Applications under DCP Part 9.6 - Tree Preservation Commercial and other properties including common property within strata titles.	320.00		3 trees	G	N
iii) Tree Permit Applications under DCP Part 9.6 - Tree Preservation Commercial and other properties including common property within strata titles.	86.00		per additional tree (more than 3) per property	G	N

City of Ryde - Fees and Charges					
	2014/2015				
Description	Fee	Non CoR/ Commercial	Additional Information	Fee Category	GST Included
d) Tree Permit Applications under DCP Part 9.6 - Tree Preservation Urgency Permit Application (Pensioner discount not available)	427.00		For permit determination within 3 working days, <u>in addition</u> to the application fee * Subject to availability	G	N
e) Non-refundable charges					
i) Non-refundable charges for Tree Permit Applications under DCP Part 9.6 - Tree Preservation	43.00		per application	G	N
ii) Non-refundable charges for Tree Permit Applications under DCP Part 9.6 - Tree Preservation Pensioner discount	21.00		per application	D	N
f) Review of decision					
i) Request for review of determination of Tree Permit Applications	64.00		per review	G	N
ii) Request for review of determination of Tree Permit Applications - Pensioner discount	32.00		per review	D	N

City of Ryde - Fees and Charges					
	2014/2015				
Description	Fee	Non CoR/ Commercial	Additional Information	Fee Category	GST Included
RYDE AQUATIC LEISURE CENTRE					
a) Casual - Aquatic	7.60		Adult	G	Y
	5.80		Child (5 years-16 years)	G	Y
	5.80		Concession (seniors cardholder/pensioner)	G	Y
	2.80		Spectator	G	Y
	3.80		City of Ryde Permanent Staff	D	Y
	24.50		Family (2 Adults+ up to 3 Children OR 1 Adult + 4 Children)	G	Y
	13.90		Swim/Spa/Sauna/Steam	G	Y
	11.90		Swim/Spa/Sauna/Steam -off peak -9am to 3pm Monday to Friday during school terms	G	Y
Surf Attraction	17.50	17.50	Surf Attraction including entry - half hour Groups bookings by negotiation	G	Y
Surf Attraction	12.50	12.50	Surf Attraction - half hour - additional fee Groups bookings by negotiation	G	Y
	Free		Children 4 years and under, all pensioners and health care card holders upon the production of an appropriate concession card and proof of residency in the City of Ryde (Swim only)	С	N/A
b) Learn to Swim	17.90		1st Child	G	N
- courses classified as Personal Aquatic Survival Skills by Royal Life Saving Society Australia	17.00		2nd Child	G	N
	16.20		3rd Child	G	N
	49.50		30 Min Private Lesson	G	N
	24.50		45 Min Class	G	N

City of Ryde - Fees and Charges					
	2014/2015				
Description	Fee	Non CoR/ Commercial	Additional Information	Fee Category	GST Included
	8.00		School Program (per child)	G	N
	25.50		School Program (4 hour program)	G	N
	8.30		School Program (per child)	G	N
	26.50		School Program (4 hour program)	G	N
	144.00		Bronze Medallion	G	N
	105.00		Rescue Certificate	G	N
	2.30		Replacement Card	G	N
	10.00		Holding Fee	G	N
	20.00		Special Needs	G	N
			Schools located within the City of Ryde		
	10.30		- Schools Swim Education (1 hour) - as at July 1, 2014	G	N
	11.00		- Schools Swim Education (1 hour) - as at January 1, 2015	G	N
	14.40		- Schools Swim Education (1.5 hour) - as at July 1, 2014	G	N
	15.00		- Schools Swim Education (1.5 hour) - as at January 1, 2015	G	N
	19.70		- Schools Swim Education (2 hour) - as at July 1, 2014	G	N
	20.50		- Schools Swim Education (2 hour) - as at January 1, 2015	G	N
	21.80		- Schools Swim Education (3 hour) - as at July 1, 2014	G	N
	22.50		- Schools Swim Education (3 hour) - as at January 1, 2015	G	N

City of Ryde - Fees and Charges					
	2014,	/2015			
Description	Fee	Non CoR/ Commercial	Additional Information	Fee Category	GST Included
			Schools located outside the City of Ryde		
	11.40		- Schools Swim Education (1 hour) - as at July 1, 2014	G	N
	12.10		- Schools Swim Education (1 hour) - as at January 1, 2015	G	N
	16.00		- Schools Swim Education (1.5 hour) - as at July 1, 2014	G	N
	16.50		- Schools Swim Education (1.5 hour) - as at January 1, 2015	G	N
	21.50		- Schools Swim Education (2 hour) - as at July 1, 2014	G	N
	22.60		- Schools Swim Education (2 hour) - as at January 1, 2015	G	N
	22.50		- Schools Swim Education (3 hour) - as at July 1, 2014	G	N
	24.80		- Schools Swim Education (3 hour) - as at January 1, 2015	G	N
			* Fees subject to negotiation depending upon staff requirements and participants ability		
- other courses	17.50		1st Child - as at July 1, 2014	G	Y
	17.90		1st Child - as at January 1, 2015	G	Y
	16.60		2nd Child - as at July 1, 2014	G	Y
	17.00		2nd Child - as at January 1, 2015	G	Y
	15.90		3rd Child - as at July 1, 2014	G	Y
	16.20		3rd Child - as at January 1, 2015	G	Y
	30.00		Adult (1 hour)	G	Y
	49.50		Private Lessons	G	Y
	17.70		Intensive Holiday Lesson (30 min)	G	Y
	30.00		Intensive Holiday Lesson (1 hour)	G	Y
	6.80		Carnival Entry	G	Y
	11.10		Dive-in-movie	G	Y
	69.00		Development Day	G	Y

City of Ryde - Fees and Charges					
	2014/2015				
Description	Fee	Non CoR/ Commercial	Additional Information	Fee Category	GST Included
			Schools located within the City of Ryde		
	10.20		- Schools Swim Education (1 hour)	G	Y
	14.20		- Schools Swim Education (1.5 hours)	G	Y
	19.40		- Schools Swim Education (2 hours)	G	Y
	21.50		- Schools Swim Education (3 hours)	G	Y
			Schools located outside the City of Ryde		
	10.60		- Schools Swim Education (1 hour)	G	Y
	14.90		- Schools Swim Education (1.5 hours)	G	Y
	19.90		- Schools Swim Education (2 hours)	G	Y
	22.50		- Schools Swim Education (3 hours)	G	Y
			* Fees subject to negotiation depending upon staff requirements and participants ability		
c) Membership - Aquatic	880.00		12 Month Adult Membership	G	Y
	548.00		12 Month Junior Membership (5 years to 16years)	G	Y
	548.00		12 Month Concession (Seniors card holder/pensioner)	G	Y
	293.00		3 Months Adult Membership	G	Y
	216.00		3 Months Junior Membership (5 years to 16years)	G	Y
	216.00		3 Months Concession (Seniors card holder/pensioner)	G	Y
	127.00		20 Visit Pass	G	Y
	103.00		20 Visit Pass Juniors (5 years to 16years)	G	Y
	103.00		20 Visit Pass Concession (Seniors card holder/ pensioner)	G	Y
	64.00		20 Visit Pass City of Ryde Permanent Staff	D	Y
	60.50		Administration Fee - Insurance Claims	G	Y
d) Lane Hire	35.50		25 metre lane – 1 hour - organisations within City of Ryde	G	Y
	40.00		25 metre lane – 1 hour - organisations outside City of Ryde	G	Y

City of Ryde - Fees and Charges					
	2014/2015				
Description	Fee	Non CoR/ Commercial	Additional Information	Fee Category	GST Included
	58.50		50 metre lane – 1 hour- organisations within City of Ryde	G	Y
	67.00		50 metre lane – 1 hour- organisations outside City of Ryde	G	Y
	17.90		Schools located outside of the City of Ryde – 50 metre lane – 1 hour (day rate)	G	Y
	15.70		Schools located within the City of Ryde - 50 metre lane - 1 hour (day rate)	G	Y
e) Water Polo					
- 25 metre standard setup	80.00	80.00	per hour - organisations within City of Ryde	G	Y
- 25 metre standard setup	88.00	88.00	per hour - organisations outside City of Ryde	G	Y
- Set up with Boom move i.e. 30m	144.00	144.00	per hour - organisations within City of Ryde	G	Y
- Set up with Boom move i.e. 30m	160.00	160.00	per hour - organisations outside City of Ryde	G	Y
f) School Carnivals	1,520.00		1/2 Day - 50 metres - Schools located outside the City of Ryde	G	Y
	1,350.00		1/2 Day - 50 metres - Schools located within the City of Ryde	G	Y
	2,720.00		1 Day – 50 metres - Schools located outside the City of Ryde	G	Y
	2,330.00		1 Day - 50 metres - Schools located within the City of Ryde	G	Y
	1,620.00		1 Day - 25 metres - Schools located outside the City of Ryde	G	Y
	1,390.00		1 Day – 25 metres – Schools located within the City of Ryde	G	Y
	2.80		Parent/Spectator	G	Y

City of Ryde - Fees and Charges					
	2014/2015				
Description	Fee	Non CoR/ Commercial	Additional Information	Fee Category	GST Included
g) Groups	NA		Lane Hire – per hour - Schools located outside the City of Ryde	G	N/A
	NA		Lane Hire – per hour - Schools located within the City of Ryde	G	N/A
	5.80		Rec Swim (per person) - Schools located outside the City of Ryde	G	Y
	5.10		Rec Swim (per person) - Schools located within the City of Ryde	G	Y
	3.10		North Ryde RSL, per entry	G	Y
	3.10		Ryde Carlisle Swimming club per entry	G	Y
	49.50		Function Room Hire	G	Y
	34.00		Birthday Party - Supervised per head	G	Υ
	25.00		Birthday Party - Unsupervised per head	G	Y
	26.00	26.00	Birthday Party - Supervised per head - NO FOOD	G	Y
	32.00	32.00	Birthday party Cake	G	Y
	35.00	35.00	Sandwich Platter - Full	G	Y
	21.00	21.00	Sandwich Platter - Children's serve	G	Y
	60.50		Program pool hire - per hour	G	Y
	30.50		Half program pool hire - per hour	G	Y
			Long Term Access by negotiation	G	Y
h) Dry Programme	7.80		Casual Stadium Use	G	Y
	75.00		Casual Court Hire (per hour)	G	Y
	61.00		Off-peak Casual Court Hire (per hour)	G	Y
	70.50		Competition Court Hire (per hour)	G	Y
	59.50		Court Hire (per hour) - Schools located outside the City of Ryde	G	Y

City of Ryde - Fees and Charges					
	2014,	/2015			
Description	Fee	Non CoR/ Commercial	Additional Information	Fee Category	GST Included
	51.00		Court Hire (per hour) - Schools located within the City of Ryde	G	Y
	63.00	63.00	Team Game Fee - Senior	G	Y
	50.00	50.00	Team Game Fee - Junior	G	Y
	30.00		Badminton court Hire - casual (per hour)	G	Y
Game Forfeiture Deposit Bond			per team, Equal to 2 x Game Fee plus 2 x Match Official Fee	Н	N

City of Ryde - Fees and Charges					
	2014	/2015			
Description	Fee	Non CoR/ Commercial	Additional Information	Fee Category	GST Included
CUSTOMER SERVICE					
Other Document Copy Service					
a) Development consents	0.40		per page (A3 & A4)	E	Y
	2.40		(minimum fee)	Е	Y
	29.00		per page (A1, A2 & A0)	E	Y
b) Laser level survey data - single residential lot (other areas by negotiation)	479.00			E	Y
Photocopying Charges (Council staff to carry out the photocopying)					
Black & White A3 & A4 size sheets	0.40		per page	E	Y
	2.40		(minimum fee)	E	Y
Black & White A1, A2 & AO size sheets	29.00		per page	E	Y
Colour A4 size sheets	3.40		per page	E	Y
Colour A3 size sheets	4.60		per page	E	Y
			Note: This does not include Retrieval Fees		
Faxing Facility (Council staff to carry out the faxing)	4.60		per page	Е	Y

City of Ryde - Fees and Charges					
	2014/2015				
Description	Fee	Non CoR/ Commercial	Additional Information	Fee Category	GST Included
INFORMATION AND RECORDS MANAGEMENT					
Subpoena/Other Document Requests					
a) Subpoena Document Copy Deposit	159.00			E	Y
b) Subpoena research processing fee	159.00		per hour (minimum of 1 hour, followed by 15 minute increments) plus photocopying charges	E	Y
Research Services					
Normal Service 10 working days					
a) Information request and/or written response to enquiry - search of records	159.00		per hour (minimum of 1 hour, followed by 15 minute increments) plus photocopying charges	E	Y
b) Urgency Fee (5 working days)	159.00		Urgency fee charged in addition to normal processing charges	Е	Y
c) Archival/Off-Site Retrievals	159.00		per hour (minimum of 1 hour, followed by 15 minute increments)	E	Y
Access to Information Services					
a) A 50% reduction of the processing charge can be applied for if; the Council is satisfied that the applicant is suffering financial hardship or if the information sought is of special benefit to the public generally					
b) Formal GIPA Application fee	30.00	30.00		А	N
c) Per hour processing fee (Personal Information Applicants not charged for first 20 hours processing fee)	30.00	30.00		А	N
d) Internal Review fee	40.00	40.00		А	N
e) Information provided on a CD ROM	5.80			E	Y
Scanning Existing Hard Copy or Microfilm Documents and Plans					
a) A4, A3, per page	0.25		minimum charge of \$14.00 for scanning (any size)	E	Y
b) A2, A1, A0 per sheet	14.00		minimum charge of \$14.00 for scanning (any size)	E	Y
Plus cost of CD if required	5.80			E	Y

City of Ryde - Fees and Charges					
	2014,	/2015			
Description	Fee	Non CoR/ Commercial	Additional Information	Fee Category	GST Included
Providing Copies of Existing Electronic Documents by Email or on a CD					
a) Less than 5 pages or < 500kb	Free			С	N/A
b) 5 to 75 pages	9.00			E	Y
c) Each subsequent 75 pages or part thereof	9.00			Е	Y
d) Plus cost of CD if required	5.80			E	Y
MAYORAL AND COUNCILLOR SUPPORT					
Sister City/Country Council Partnership (in accordance with policy)					
Category 1 and 2 Overseas delegations visits			Provision of an interpreter (On a cost recovery basis at the expense of the visiting delegation)	F	Y
Category 2	3,000.00		per hour	G	Y

City of Ryde - Fees and Charges					
	2014/2015				
Description	Fee	Non CoR/ Commercial	Additional Information	Fee Category	GST Included
RATES AND REVENUE					
Banking Fees					
a) Dishonoured Cheque Administration Fee	50.00		Plus actual bank charge	D	Y
b) Merchant Service Charge recovered on payments made via credit card			Up to 1 % on transactions irrespective of channel	E	Y
c) Deposit Held Search Fee	102.50			F	Y
d) Presented Cheque Search Fee	50.00			F	Y
e) Stop Payment Administration Fee	11.10		When a customer requests a cheque to be stopped and Council is not at fault	F	Y
Certificates Under Section 603 of the Local Government Act					
Application Fee under Section 603	70.00			A	N
Miscellaneous Services					
a) Rates enquiry search requiring technical support	159.00		per hour (minimum of 1 hour, followed by 15 minute increments)	Е	Y
b) Written advice of rating details - current year (Supply subject to legitimacy of interest in property)			per report, per property	С	N/A
c) Mail outs with Council Notices Community is defined as non profit organisations based in the City of Ryde and Schools located in the City of Ryde Commercial Political & Others is defined as any other organisation including non profit organisations and schools not based in the City of Ryde Community Commercial Political & Others			Subject to minimum \$4,000 fees	G	Y
d) Copy of Rate Notice/Instalment Notice (Pensioners half price)			each	С	N/A
e) Interest on overdue Rates and Charges			9 % per annum accruing on a daily basis on the overdue amount	А	N
Certificate of Classification of Council Land					
(Section 54 of Local Government Act)	75.00		per property	E	Y

City of Ryde - Fees and Charges					
	2014/2015				
Description	Fee	Non CoR/ Commercial	Additional Information	Fee Category	GST Included
DEVELOPMENT ASSESSMENT SERVICE					
Complying Development Applications					
a) Change of use or new use (development not involving the erection of a building, the carrying out of work, the subdivision of land or the demolition of a building or work)	250.80			D	Y
b) Housing Code and State Environmental Planning Policy (Affordable Housing) - Residential Development that includes the erection of a building, carrying out of work or the demolition of a building or work					
- up to \$20,000	250.80		plus cost of Principal Certifying Authority	D	Υ
- \$20,001 to \$50,000	335.50		plus cost of Principal Certifying Authority	D	Υ
- \$50,001 to \$250,000	1,276.00		plus cost of Principal Certifying Authority	D	Y
- \$250,001 to \$500,000	1,919.50		plus cost of Principal Certifying Authority	D	Υ
- \$500,001 to \$1,000,000	2,876.50		plus cost of Principal Certifying Authority	D	Y
- \$1,000,001 to \$10,000,000	4,400.00		plus cost of Principal Certifying Authority	D	Υ
- \$10,000,001+	8,800.00		plus cost of Principal Certifying Authority	D	Υ
c) Commercial and Industrial Code - Commercial and Industrial Development that includes the erection of a building, carrying out of work or the demolition of a building or work					
- up to \$100,000	1,650.00		There has been separation from the Housing Code due to the greater degree of risk (fire safety) and work required to assess a commercial development	D	Y
- \$100,001 to \$250,000	2,750.00		plus cost of Principal Certifying Authority	D	Υ
- \$250,001 to \$500,000	3,850.00		plus cost of Principal Certifying Authority	D	Υ
- \$500,001 to \$1,000,000	4,950.00		plus cost of Principal Certifying Authority	D	Y
- \$1,000,001 to \$2,000,000	6,600.00		plus cost of Principal Certifying Authority	D	Y
- \$2,000,001 to \$5,000,000	8,800.00		plus cost of Principal Certifying Authority	D	Y
- \$5,000,001+	11,000.00		plus cost of Principal Certifying Authority	D	Υ

City of Ryde - Fees and Charges					
	2014/2015				
Description	Fee	Non CoR/ Commercial	Additional Information	Fee Category	GST Included
Development Applications					
a) Change of use or new use (development not involving the erection of a building, the carrying out of work, the subdivision of land or the demolition of a building or work)	228.00			В	N
b) Development that includes the erection of a building, carrying out of work or the demolition of work or building (Note: for Dwelling houses < \$100,000 see c). Fee is composed of a base fee plus fee per \$1,000 of estimated cost of development. Estimated cost of development based on unit rates as referred to in the <i>Cordell Housing Building Cost Guide</i>					
- up to \$5,000	110.00	110.00		В	N
- \$5,001 to \$50,000	170.00	170.00	Base fee plus	В	N
	3.00	3.00	fee per \$1,000 (or part thereof) of the estimated cost	В	N
- \$50,001 to \$250,000	352.00	352.00	Base fee plus	В	N
	3.64	3.64	fee per \$1,000 (or part thereof) over \$50,000	В	N
- \$250,001 to \$500,000	1,160.00	1,160.00	Base fee plus	В	N
	2.34	2.34	fee per \$1,000 (or part thereof) over \$250,000	В	N
- \$500,001 to \$1,000,000	1,745.00	1,745.00	Base fee plus	В	N
	1.64	1.64	fee per \$1,000 (or part thereof) over \$500,000	В	N
- \$1,000,001 to \$10,000,000	2,615.00	2,615.00	Base fee plus	В	N
	1.44	1.44	fee per \$1,000 (or part thereof) over \$1,000,000	В	N
- \$10,000,001 +	15,875.00	15,875.00	Base fee plus	В	N
	1.19	1.19	fee per \$1,000 (or part thereof) over \$10,000,000	В	N
Note: The fees for development include a State Government levy of 64 cents per \$1,000 of the estimated cost for all development with an estimated cost over \$50,000					
c) New Dwelling estimated cost \$100,000 or less	378.00			В	N
d) Integrated Development Application - plus fees in accordance with b) (Note: if development is integrated, applicant must submit \$320.00 for each approval authority)	114.00			В	N

City of Ryde - Fees and Charges					
	2014	/2015			
Description	Fee	Non CoR/ Commercial	Additional Information	Fee Category	GST Included
e) Development requiring concurrence where concurrence can not be assumed - plus fees in accordance with b). (Applicant must submit \$320.00 for each concurrence authority)	114.00			В	N
f) Advertising Signs for Development Application	285.00	285.00	Plus \$93.00 for each additional sign more than one or the fee calculated in b) whichever is greater	В	N
g) Advertising - Telephone Booth	553.00		p.a. per square metre or \$538.00 p.a. per booth	F	Y
h) Footpath/Outdoor Activity	376.00			D	N
i) Multiple application - more than one development in a single application			Total sum of fees required in respect to each development	В	N
j) Applications for extension of time - applicable for DA's with a time line of less than 5 years	396.00			D	N
k) Rainwater Tanks - in environmentally sensitive areas and/or with a capacity over 10,000 Litres				С	N
l) Request for review of decision on development application under section 82A					
(i) An application that does not involve the erection of a building, the carrying out of a work or the demolition of a work or building			50% of fee for original development application plus notification fee	В	N
(ii) An application that involves the erection of a dwelling house with an estimated cost of construction of \$100,000 or less	156.00			В	N
(iii) Any other application					
Estimated Cost of the Original Application					
Up to \$5,000	55.00	55.00		В	N
\$5,001 - \$250,000	85.00	85.00	Base fee plus \$1.50 per \$1,000 (or part thereof) of the estimated cost	В	N
\$250,001 - \$500,000	500.00	500.00	Base fee plus \$0.85 per \$1,000 (or part thereof) over \$250,000	В	N
\$500,001 - \$1,000,000	712.00	712.00	Base fee plus \$0.50 per \$1,000 (or part thereof) over \$500,000	В	N
\$1,000,001 - \$10,000,000	987.00	987.00	Base fee plus an additional \$0.40 for each \$1,000 (or part thereof) over \$1,000,000	В	N
More than \$10,000,000	4,737.00	4,737.00	Plus an additional \$0.27 for each \$1,000 (or part thereof) over \$10,000,000	В	N

City of Ryde - Fees and Charges					
	2014/2015				
Description	Fee	Non CoR/ Commercial	Additional Information	Fee Category	GST Included
m) Amended development application lodged prior to determination					
(i) if original fee was less than or equal to \$200.00			50% of the application fee	D	N
(ii) if original fee was more than \$200.00			\$200.00 or 50% of the application fee whichever is the greater plus notification fee if required	D	N
n) Modification of development consents (s.96(1)) - for minor error, misdescription or miscalculation	57.00			В	N
s.96(1A) or s.96AA(1) - minor modification with minimal environmental impact			\$645.00 or 50% of original fee, whichever is less plus notification fee if required	В	N
Other modifications of development consents (s.96(2)) or s.96AA(1) with greater than minimal impact					
(a) If original fee is less than \$100			50% of the original fee plus notification fee if required	В	N
(b) If original fee is more than \$100					
(i) An application that does not involve the erection of a building, the carrying out of a work or the demolition of a work or building			50% of the original fee plus notification fee if required	В	N
(ii) An application that involves the erection of a Dwelling House with an estimated cost of construction of \$100,000 or less	156.00		Plus notification if required	В	N
(iii) Any other application					
Estimated Cost of the Original Application					
Up to \$5,000	55.00	55.00	Plus notification if required	В	N
\$5,001 - \$250,000	85.00	85.00	Plus an additional \$1.50 for each \$1,000 (or part of \$1,000) of the estimated cost plus notification fee if required	В	N
\$250,001 - \$500,000	500.00	500.00	Plus an additional \$0.85 for each \$1,000 (or part of \$1,000) by which the estimated cost exceeds \$250,000 plus notification fee if required	В	N
\$500,001 - \$1,000,000	712.00	712.00	Plus an additional \$0.50 for each \$1,000 (or part of \$1,000) by which the estimated cost exceeds \$500,000 plus notification fee if required	В	N
\$1,000,001 - \$10,000,000	987.00	987.00	plus an additional \$0.40 for each \$1,000 (or part of \$1,000) by which the estimated cost exceeds \$1,000,000 plus notification fee if required	В	N

City of Ryde - Fees and Charges					
	2014/2015				
Description	Fee	Non CoR/ Commercial	Additional Information	Fee Category	GST Included
More than \$10,000,000	4,737.00	4,737.00	Plus an additional \$0.27 for each \$1,000 (or part of \$1,000) by which the estimated cost exceeds \$10,000,000 plus notification fee if required	В	N
o) Recovery of consultant costs including - Flora and fauna impact assessment - Traffic and parking assessment - Heritage impact assessment - Access assessment - Urban design - Geotechnical or contaminated land assessment - Telecommunications - Bushfire - Economic assessment			Cost of consultant to council plus 25% plus GST to be paid in advance of work being undertaken. If unpaid becomes a condition of consent	F	Y
p) Archiving Cost Recovery Fee			5% of the Development Application fee plus 5% of the cost of the Construction Certificate fee	D	N
q) Notification fee Where Council is required to advertise development such as designated development, residential flat development and development specified in Part 2.1 of the City of Ryde Development Control Plan 2010, or give notice of the application, an advertising fee or notification fee is required in addition to the application fee based on:					
- designated development	1,730.00			В	N
- advertised development	862.00			В	N
Note: This fee may be varied for minor works/alterations/additions < \$100,000 associated with approved and completed advertised developments being: Residential flat buildings and Multi-dwelling Housing. For such work the fee will be	507.00			В	Y
- all other notified applications - other than dwellings	553.00			В	Y
- villa and multi-dwelling housing Development Applications (alterations) with a value of less than \$50,000	167.00			В	Y
- dwelling/dual occupancy value < \$20,000	102.50			В	Y
\$20,000 to \$200,000	131.00			В	Y
> \$200,000	172.00			В	Y

City of Ryde - Fees and Charges					
	2014/2015				
Description	Fee	Non CoR/ Commercial	Additional Information	Fee Category	GST Included
r) Designated developments	742.00		Plus fees as per b)	В	N
s) Sedimentation and erosion control facilities inspection fee	159.00		per inspection	D	Y
t) Infrastructure Restoration & Administration Fee (includes 2 inspections)					
Estimated cost of works 0 - \$500,000	342.00			D	Y
Estimated cost of works \$500,001 - \$1,000,000	514.00			D	Y
Estimated cost of works \$1,000,001 - \$5,000,000	684.00			D	Y
Estimated cost of works \$5,000,001 - \$10,000,00	855.00			D	Y
Estimated cost of works \$10,000,001 and above	1,026.00			D	Y
Single detached residential dwelling and associated works 50% of above fee.					
For each additional requested inspection	177.00		per inspection	D	Y
u) Security Deposit for:					
- damage caused to Council's roads, footpaths or kerbing/guttering (payable upon lodgement of construction certificate or complying development application)					
- payment of inspection fees in excess of those provided for in the building inspection fee (payable upon lodgement of construction certificate or complying development application)					
- Dwelling houses - alterations and additions and related buildings not involving delivery of bricks or concrete, or machine excavation (payable upon lodgement of construction certificate or complying development application)	319.00			н	N
- Other buildings - multi unit residential, commercial, industrial etc not involving delivery of bricks or concrete, or machine excavation (payable upon lodgement of construction certificate or complying development application)	659.00			Н	N
- Other buildings - alterations, additions and ancillary work to multi-unit residential, commercial, industrial etc involving delivery of bricks or concrete, or machine excavation (payable upon lodgement of construction certificate or complying development application)	4,790.00			Н	N

City of Ryde - Fees and Charges					
	2014	/2015			
Description	Fee	Non CoR/ Commercial	Additional Information	Fee Category	GST Included
- Other buildings - new commercial, new industrial and new multi-unit etc (payable upon lodgement of construction certificate or complying development application)	5,020.00		per 20 metre frontage or part thereof. Applicable frontage for corner allotments depends on the access points for construction	Н	N
- Dwelling houses - alterations and additions and related buildings involving delivery of bricks or concrete, or machine excavation (payable upon lodgement of construction certificate or complying development application)	1,480.00			Н	N
- Demolition Dwelling houses/Dual Occupancy/Multi-dwelling Houses (payable upon lodgement of development application)	4,560.00			Н	N
All others (payable upon lodgement of development application or complying development application)	4,560.00		per 20 metre frontage or part thereof. Applicable frontage for corner allotments depends on the access points for construction	Н	N
Under Section 97 (5) of the Local Government Act, Council is required to repay any monies accrued as a consequence of their investment - these are payable at the time of the release of the deposits. Council must cover administration and other costs incurred in the investment of these monies. The interest earned on all deposits will be at the Westpac Bank savings account rate (reviewed quarterly). Council will accept a bank guarantee as a security deposit for any amount.					
v) Subdivision Applications					
- base fee - including new road	665.00	665.00		В	N
- plus fee for each additional lot	65.00	65.00		В	N
- base fee - no new road	330.00	330.00		В	N
- plus fee for each additional lot	53.00	53.00		В	N
Strata subdivision					
- base fee	330.00	330.00		В	N
- plus fee for each lot	65.00	65.00		В	N
w) Enforcement Levy to be paid on the lodgement of the complying development application or the construction certificate application.	0.17% of Development Cost		A set 0.17% fee (minimum fee of \$99.00)	D	Y

City of Ryde - Fees and Charges					
	2014,	/2015			
Description	Fee	Non CoR/ Commercial	Additional Information	Fee Category	GST Included
NSW Planning Reforms					
Administration fee -Planning Arbitrators, Joint Regional Planning Panels and Planning Assessment Commission - includes report preparation, meeting set-up, management and staff attendance	159.00		per hour per officer (minimum of 1 hour, followed by 15 minute increments)	D	Y
Applications to amend Planning Instruments - including Planning Proposals & Rezonings					
a) Application fee – Minor amendment to RLEP that does not require changing the development standards that apply to the land and may include changing the wording of a clause, adding or removing a use from the land use table	11,300.00			G	Y
b) Application fee – Minor amendment to RLEP on land that has a site area of less than 1 HA and that relates to the rezoning of land , amendments to the development standards that apply to the land or a major amendment to a clause in the RLEP	17,000.00			G	Y
c) Application Fee - Major amendment to RLEP on land that has a site area of more than 1 HA and that relates to the rezoning of land , amendments to the development standards that apply to the land	56,600.00			G	Y
d) Application Fee - Amendment to an existing DCP	17,000.00			G	Y
e) Application fee - preparation of a new DCP	Quote prepared as required			G	Y
f) Studies and Other Matters - Studies and other ancillary work undertaken by Council, required in relation to the assessment of an application to amend a Planning Instrument - including Planning Proposals & Rezonings	Quote prepared as required			F	Y
g) Scanning of Development Application and Construction Certificate documentation where value of work:					
< \$100,000	75.00			Е	Υ
\$100,000 to \$500,000	150.00			E	Y
\$500,001 to \$2,000,000	226.00			E	Y
>\$2,000,000	300.00			E	Y
h) Macquarie Park Corridor Charges levied on the incentive floor space developed on a site in accordance with the planning documents applying to the area	221.00		per square metre or part thereof	F	Y

City of Ryde - Fees and Charges					
	2014,	/2015			
Description	Fee	Non CoR/ Commercial	Additional Information	Fee Category	GST Included
Development Engineering					
Engineering Plan Assessment and Works Inspection Fees for works associated with developments					
a) Preparation of Positive Covenants and Restriction as to User Documents	456.00			D	Y
b) Inspection fee for Drainage works when positive covenants are involved	159.00			D	Y
c) Inspection fee for connection into Council Easements	148.00			D	Y
d) Stormwater Drainage/Positive Covenant Deposit	1,140.00			Н	N
e) Endorsement of Positive Covenants	233.00			D	Y
Environmental Planning Instruments					
a) Certified extracts of environmental planning instruments under Section 150 (2) of Environmental Planning and Assessment Act	53.00		each	А	N
b) A4 - LEP map (draft or final)	48.00		per map	F	Y
c) Consolidated Local Environmental Plan (charges applicable from date of gazettal of LEP) 12 month subscription to text service	244.00		per annum	F	Y
d) Copies of LEPs (draft or final)	0.40		per page (A3 & A4)	E	Y
	2.40		(minimum fee)	E	Y
	29.00		per page (A1, A2 & A0)	E	Y
e) Copies of codes, policies and development control plans (draft and final)	17.70		per document	E	Y
f) Coloured Planning Scheme & Environmentally Sensitive Maps					
A4 Environmentally Sensitive Maps - Showing subject & adjoining properties	29.00		each	F	Y
Hardcopy of DCPs	358.00		each	F	Y
CD of DCPs	17.70		each	F	Y
g) Copy of the Ryde Planning Scheme Ordinance (1979)	69.00			F	Y

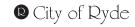
City of Ryde - Fees and Charges					
	2014/2015				
Description	Fee	Non CoR/ Commercial	Additional Information	Fee Category	GST Included
Building and Development Advisory Service					
a) Case management fee relating to development matters	159.00		per hour (minimum of 1 hour, followed by 15 minute increments)	E	Υ
b) Compliance service for Dwelling Houses, Dual Occupancy and Multi- dwelling Housing	159.00		per hour (minimum of 1 hour, followed by 15 minute increments)	E	Y
c) Urban Design Review Panel	1,600.00	1,600.00	To be paid in advance of work undertaken by Consultants	F	Y
Subdivision Certificate					
a) Land Subdivision					
- fee for each lot	367.00			F	N
-common boundary adjustments	367.00			F	N
-consolidations	367.00			F	N
-proposed new roads					
-first 100m	1,440.00			F	N
-each additional metre	32.00			F	N
-minimum charge	1,440.00			F	N
- Interallotment drainage plan review and site inspection					
-first 50m (minimum charge)	367.00			F	N
-each additional 10m	76.50			F	N
b) Strata Subdivisions					
- base fee	142.00			F	N
- fee for each lot	38.00			F	N
c) Administration Costs					
- final plan (maximum 3 plans)	478.00		\$108.00 for each additional plan beyond 3 plans	F	N
- substitute plan	342.00			F	N
- copy of certificate	284.00			F	N

City of Ryde - Fees and Charges					
	2014/2015				
Description	Fee	Non CoR/ Commercial	Additional Information	Fee Category	GST Included
- endorsement of 88e certificate	218.00		per restriction	F	N
d) Amended Certificate			50% of original certificate	F	N
Lodgement of certificates (such as those issued by a private certifier)	36.00	36.00	per certificate	A	N
Land Information Services					
Custom maps from the Geographical Information System				E	Y
a) A4	29.00		each	Е	Y
b) A3	34.00		each	E	Y
c) A2	57.00		each	E	Y
d) A1	86.00		each	Е	Y
e) A0	114.00		each	E	Y
Provision of proposed property addresses					
a) Small developments (covering <3 land parcels or creating <10 strata units)	Free			С	N/A
b) Medium to large developments (covering 3 or more land parcels or creating 10 or more strata units)	465.00			Е	Y
Research Services					
Normal Service 10 working days					
a) Written advice regarding exempt and complying development	159.00		per hour (minimum of 1 hour, followed by 15 minute increments)	D	Y
b) Written advice regarding any proposed development or compliance with plans, codes and policies	159.00		per hour (minimum of 1 hour, followed by 15 minute increments)	D	Y
For copies of multiple documents a photocopy charge may apply					

City of Ryde - Fees and Charges					
	2014	/2015			
Description	Fee	Non CoR/ Commercial	Additional Information	Fee Category	GST Included
Pre-lodgement Assessment Service					
a) Panel meeting with council officers for rezoning, complying development, local development or construction certificate applications					
Dwelling House - First Meeting	342.00			E	Y
Dual Occupancy and Multi-dwelling Housing - First Meeting	599.00			E	Y
<5000m ² of non-residential floor space or less than 20 residential units - first meeting	884.00		Plus cost of urban design panel	E	Y
$>5000 m^2$ but $<10,000 m^2$ of non-residential floor space or more than 20 units - first meeting	1,850.00		Plus cost of urban design panel	Е	Y
>10,000m² of non-residential floor space or 50 or more residential units - first meeting	4,700.00		Plus cost of urban design panel	E	Y
Further meetings	159.00		per staff member per hour (minimum of 1 hour followed by 15 minute increments)	E	Y
b) Application fee – Minor amendment to RLEP that does not require changing the development standards	Free			С	N/A
c) Application fee - Minor amendment to RLEP on land that has a site area of less than 1 HA	1,700.00			Е	Y
d) Application Fee - Major amendment to RLEP on land that has a site area of more than 1 HA	3,400.00			Е	Y
Pre-lodgement Building Code Assessment				E	Y
a) Commercial / Retail Note: No administration charge for retrieval of development consents > 5 years old, as under GIPA, only photocopy fees applicable	1,240.00			E	Y

City of Ryde - Fees and Charges					
	2014/2015				
Description	Fee	Non CoR/ Commercial	Additional Information	Fee Category	GST Included
DOMESTIC ANIMAL REGULATORY					
Companion Animals Act 1998					
All cats and dogs must be microchipped at 12 weeks of age or at change of ownership and must be registered by 6 months of age					
Lifetime Registration Fees					
For a desexed animal	51.00			Α	N
For an animal owned by a recognised breeder	51.00			А	N
For a desexed animal owned by a pensioner	20.00			А	N
For an entire (not desexed) animal	188.00			А	N
- Registration fees apply to both dogs and cats - Animals must be microchipped before they can be registered - Assistance animals are not required to be microchipped and registered, but it is recommended for the protection of the dog - Greyhounds registered with the Greyhound Racing Authority Act 1985 are not required to be microchipped and registered but it is recommended for the protection of the dog					
Dangerous Dogs	150.00			В	N
Issue of Compliance Certificate for dangerous dogs			per certificate		
ILLEGAL DUMPING AND LITTERING REGULATORY					
Other Impounding Charges					
a) Release of clothing bin, container or skip	290.00		each	F	N
b) Release of Real Estate sign or other small articles	62.50		each	D	N
c) Release of shopping trolley	104.00		each	F	N
d) Release of vehicle	290.00		each	D	N

City of Ryde - Fees and Charges					
	2014,	/2015			
Description	Fee	Non CoR/ Commercial	Additional Information	Fee Category	GST Included
LAND USE PLANS AND CONTROLS					
Zoning Certificates under Section 149 of Environmental Planning and Assessment Act					
Normal Service - 3 days					
a) Application fee under Section 149 (2)	53.00	53.00		А	N
b) Application fee under Section 149 (2) and Section 149 (5)	133.00	133.00		В	N
c) A4 Plan showing subject and adjoining properties with data available from Council's GIS system and attached to a Section 149 Certificate	29.00		each, in addition to the fee for the certificate	E	Y
PARKING AND TRAFFIC REGULATORY					
Parking Control					
a) Private Car Park Enforcement Fees - Based on the number of parking spaces within the private car park					
0 - 200	138.00		per patrol, minimum 3 patrols per week	E	Y
201 - 350	239.00		per patrol, minimum 3 patrols per week	E	Y
351 - 500	342.00		per patrol, minimum 3 patrols per week	E	Y
b) Glen Street Parking Permit (per quarter)	228.00			D	Υ
Glen Street Parking Permit (per annum)	684.00			D	Y
c) Parking Meter Fee	2.40		per hour, maximum daily rate \$11.00 All areas within Macquarie Park but excluding the following: Alma Road, Culloden Road, Plassey Road, Wicks Roads, Talavera Road between Christie and Culloden Roads, and Waterloo Road between Coolinga Street and Khartoum Road	G	Y



City of Ryde - Fees and Charges					
	2014,	/2015			
Description	Fee	Non CoR/ Commercial	Additional Information	Fee Category	GST Included
Parking Meter Fee	2.40		per hour, maximum daily rate \$7.00 Alma Road, Culloden Road, Plassey Road, Wicks Roads, Talavera Road between Christie and Culloden Roads, and Waterloo Road between Coolinga Street and Khartoum Road	G	Y
d) Resident Parking Permit					
- First Permit - Eligible residents only	Free			С	NA
- Second Permit - Eligible residents only	Free			С	NA
- Third Permit	104.00		Resident Permit - Third Permit, per annum from date of issue	G	N
- Fourth Permit	156.00		Resident Permit - Fourth Permit, per annum from date of issue	G	N
- Fifth Permit	207.00		Resident Permit - Fifth Permit and each Permit thereafter, per annum from date of issue	G	N
e) Work Zone Permit	26.00		per metre, per month (minimum fee \$515.00) In addition: 1. If the work zone is in a metered area Council must be compensated in advance for the loss of income for the same period as the work permit 2. Loss of income will be calculated as follows: - number of spaces x period of Work Zone permit in days (Mon - Fri) x maximum daily rate for street 3. A refund of the loss of income to Council will be granted if a Work Zone permit is cancelled 4. The calculation for the refund is as follows:- Number of days remaining on Permit x Maximum daily rate - (minus) 25% administration fee	G	N
f) Macquarie Park Business Parking Permits			The fee is for business parking permits in Macquarie Park Business Corridor. A permit will only be provided on the basis that it has a direct and appropriate link to a business located in Macquarie Park. This Fee must be paid in advance		
(i) 3 months	579.00			G	Y
(ii) 6 months	1,160.00			G	Y
(iii) 12 months	2,310.00			G	Y

City of Ryde - Fees and Charges					
	2014	/2015			
Description	Fee	Non CoR/ Commercial	Additional Information	Fee Category	GST Included
POLLUTION REGULATION					
Public Safety					
a) Boarding house - inspection	344.00		per inspection, where full board and lodging is provided, single accommodation	D	N
	574.00		per inspection, where full board and lodging is provided, family or shared accommodation	D	N
	229.00		per inspection, where less than full board and lodging is provided, single accommodation	D	N
	382.00		per inspection, where less than full board and lodging is provided, family or shared accommodation	D	N
Permits and Approvals					
a) To use a food vending vehicle in a public place	133.00		per annum	F	N
b) To install or alter an onsite sewage management system					
(i) Domestic single household system	153.00		per system	D	N
(ii) Other systems excluding sewer mining	456.00		per system	F	N
(iii) Sewer mining	1,026.00		per system	F	N
c) To operate an onsite sewage management system					
(i) Domestic single household system	34.00		per annum	D	N
(ii) Other systems	286.00		per annum	F	N
d) Temporary placement of container or skip on footpath.					
1 to 3 days	83.00			D	N
between 4 and 7 days	112.00			D	N
more then 7 days	153.00		per week or part thereof	D	N
Annual certification for skip bin owner	11,400.00		per annum	D	N
e) To install a solid fuel heating appliance	125.00		per heater	E	N
f) To install and operate a domestic greywater diversion system	125.00		per system	E	N

City of Ryde - Fees and Charges					
	2014/2015				
Description	Fee	Non CoR/ Commercial	Additional Information	Fee Category	GST Include
Inspection Services					
a) Food Premises					
- Retail and Food Service	68.15	68.15	per 30 minutes	F	N
- Food stalls for temporary events (including local festivals)	28.00	28.00		D	N
- mobile food vending vehicle pre-inspection	68.15		per inspection	F	N
b) Beauty salon	68.15		per 30 minutes	F	N
c) Skin Penetration Premises	68.15		per 30 minutes	F	N
d) Public swimming pool or spa pool	75.00		per pool	F	Y
e) Mortuary/Undertaker's Business	68.15	68.15	per 30 minutes	F	N
) Brothels	272.70	272.70	per hour	F	N
g) Sewage management facilities	75.00		per 30 minutes	F	Y
n) Crematories and cemeteries	75.00		per 30 minutes	F	Y
Reinspection of premises subject to prohibition order (Public Health Act)	250.00		per hour, max 2 hours - prescribed by legislation	A	N
Reinspection of premises subject to prohibition order (Food Act)	227.25		per hour, max 2 hours - prescribed by legislation	F	N
Administration Fees					
Food Act 2003					
a) Annual Administration Fee Note: Charitable and community organisations are exempt from this fee	330.00	330.00	per annum	В	Y
o) Issue of Improvement Notice	330.00	330.00	per notice	A	N
c) Processing of Food Business notification					
- if the notification relates to 5 premises or less	50.00			A	N
- if the notification relates to more than 5 food premises	10.00		per premises	В	N
Protection of the Environment Operations Act 1997					
a) Issue of Clean-up Notice	466.00	466.00	per notice	Α	N
o) Issue of Prevention Notice	466.00	466.00	per notice	A	N
c) Issue of Noise Control Notice	466.00	466.00	per notice	A	N

	2014	/2015			
	2014,	/2015	. Albert II.C. et	5 6 1	CCT L L L L
Description	Fee	Non CoR/ Commercial	Additional Information	Fee Category	GST Included
Public Health Regulation 2012					
a) Improvement notice fees:					
- in the case of a notice relating to a regulated system	530.00		per notice - legislated fees	A	N
- in any other case	260.00		per notice - legislated fees	А	N
b) Prohibition order fees:					
- in the case of an order relating to a regulated system	530.00		per notice - legislated fees	Α	N
- in any other case	260.00		per notice - legislated fees	Α	N
Miscellaneous Fees					
a) Removal of derelict vehicle at resident's request	84.00			D	Y
b) Inspection of water cooling systems:					
Primary inspection of first or only cooling tower	308.00	308.00	Includes 1 tower	E	Y
Primary inspection of additional cooling towers	50.00	50.00	per additional tower to a maximum of \$200.00 additional charge	Е	Y
Re-inspections	75.00	75.00	per system	E	Y
c) Warm Water Systems	72.00		per Tower	E	Y
d) Collection and analysis of environmental samples (e.g. Air, soil, water)	150.00		Plus cost to Council	F	Υ
e) Pollution Clean-up costs	298.00		Plus cost to Council	F	Y
f) Enforcement Costs	298.00		Plus cost to Council	F	Y
g) Notification of new water-cooling or warm-water system	100.00		per system - legislated fees	В	N
h) Notification of new skin penetration premises	100.00		per premises- legislated fees	В	N
i) Notification of new public swimming pool or spa pool	100.00		per pool - legislated fees	В	N
j) Monitoring compliance with Clean-up, Prevention or Noise Control Notice	159.00		per hour (minimum of 1 hour, followed by 15 minute increments)	F	Y
k) Cost recovery for compliance action on unauthorised activities and structures	159.00		per hour (minimum of 1 hour, followed by 15 minute increments)	D	Y

City of Ryde - Fees and Charges					
	2014	/2015			
Description	Fee	Non CoR/ Commercial	Additional Information	Fee Category	GST Included
Environment Report					
Miscellaneous Fees					
a) Copies of current "State of the Environment" report	40.00		each	E	Y
STATUTORY PLANNING CERTIFICATES					
Miscellaneous Fees					
a) Footpath hoarding inspection permit	159.00		per inspection	D	N
b)Footpath hoarding erection permit Applies to "A" type hoardings	34.00		per metre per month (minimum fee \$530.00)	E	N
c) Footpath hoarding erection permit Applies to "B" type hoardings	57.00		per metre per month (minimum fee \$530.00)	Е	N
d) Fire safety inspection fee	314.00		per inspection	D	Y
e) Legal/administration fees - preparation of bonds, withdrawal of caveats, release of easements and the like	159.00		per hour (minimum of 1 hour, followed by 15 minute increments)	D	Y
f) Legal/administration fees - release of bonds			\$515.00 plus \$247.00 for any necessary inspection if bond is less than \$500,000.00 or \$2,060.00 plus \$494.00 for any necessary inspection if bond is greater than \$500,000.00	F	Y
Public Safety					
Swimming Pools Act					
- application for exemption under Division 4, Section 22	44.00			В	N
- certificate of compliance under Section 22D	150.00		Changes to swimming pool legislation	В	N
- pool defect reinspections s22D	100.00			В	N
- resuscitation posters	24.00			D	Y


City of Ryde - Fees and Charges					
	2014,	/2015			
Description	Fee	Non CoR/ Commercial	Additional Information	Fee Category	GST Included
Building Certificate under Section 149B of Environmental Planning and Assessment Act					
a) Building certificate - class 1 or 10 building	250.00	250.00		А	N
b) Building certificate - building other than class 1 or 10 building Floor area of building:					
- not exceeding 200m²	250.00	250.00		А	N
- 200m² to 2000m²	250.00	250.00	plus \$0.50 per 1m² in excess of 200m²	А	N
- 2000m² +	1,165.00	1,165.00	plus \$0.075 per 1m ² in excess of 2000m ²	А	N
c) In any case where the application relates to a part of a building and that part consists of an external wall only or does not otherwise have a floor area					
Inspection fee (if more than one inspection required)	90.00		per inspection	В	N
Certified building certificate	53.00			D	N
Copy of building certificate	13.00			D	Y
d) Cancelled or withdrawn applications for building certificates, if application is withdrawn prior to inspection by Council			25% of original fee, plus percentage of fee equal to percentage of process completed	E	Y
e) Unauthorised or uncertified work	250.00	250.00	plus the fee equivalent to the maximum fee for a joint development and construction certificate application or a complying development application (whichever is greater) plus the applicable Environmental Enforcement Levy	А	N
Certificate under Section 735A of the Local Government Act 1993 Certificate under Section 121ZP of the Environmental Planning and Assessment Act 1993					
Normal service 5 days					
a) Application fee under Section 735A & Section 121ZP	138.00			D	N
b) Urgency fee for supply of certificate within 24 hours	148.00		In addition to application fee	E	N
Certificate under Section 88G of the Conveyancing Act 1919					
Normal service 5 days					
a) Application fee for Section 88G	39.00			В	N

City of Ryde - Fees and Charges	2014	/2015			
	2014,	/2015		5 6 4	CCT. I I I
Description	Fee	Non CoR/ Commercial	Additional Information	Fee Category	GST Included
b) Urgency fee for supply of Certificate within 24 hours	148.00		In addition to application fee	Е	N
These are certificates issued under Part 4A of the Environmental Planning and Assessment Act					
Building Inspection					
a) Copy of existing Certificate of Classification	56.00			E	Y
b) Building Inspection Certificate	232.00			E	N
c) Copy of Building Inspection Certificate	56.00			E	Y
Construction Certificates Fee includes all compliance certificates required for the issue of the certificate					
a) Development that includes the erection of a building, carrying out of work or the demolition of a work or building. Includes dwelling houses					
Estimated cost of development					
- nil to \$20,000	200.00	200.00	Base fee plus PCA fee	F	Y
- \$20,001 - \$100,000	750.00	750.00	Base fee plus PCA fee	F	Y
- \$100,001 to \$250,000	1,200.00	1,200.00	Base fee plus PCA fee	F	Y
- \$250,001 - \$500,000	1,800.00	1,800.00	Base fee plus PCA fee	F	Y
- \$500,001 - \$1,000,000	2,400.00	2,400.00	Base fee plus PCA fee	F	Y
- \$1,000,001 - \$2,000,000	3,000.00	3,000.00	Base fee plus PCA fee	F	Y
- \$2,000,000 plus			Quotation based on cost of service - A price should be provided on the actual cost of the assessment/ management of the development consistent with private practice	E	Y
Referral of fire engineering reports to Fire and Rescue NSW (consultancy services)	2,600.00	2,600.00	Per day. Legislated requirement	А	N
b) Amended Construction Certificate			50% of original fee	F	Y
c) Building specifications for Construction Certificates	25.00			D	Y

City of Ryde - Fees and Charges					
	2014,	/2015			
Description	Fee	Non CoR/ Commercial	Additional Information	Fee Category	GST Included
Appointment of Council as Principal Certifying Authority (PCA)					
- Estimated cost of development					
0 - \$100,000	460.00			F	Y
\$100,001 - \$250,000	820.00			F	Y
\$250,001 - \$500,000	1,230.00			F	Y
\$500,001 - \$750,000	2,050.00			F	Υ
\$750,001 - \$1,000,000	2,560.00			F	Y
\$1,000,001 - \$2,000,000	3,590.00			F	Y
\$2,000,001 - \$5,000,000			Quotation based on cost of service - A price should be provided on the actual cost of the assessment/management of the development consistent with private practice	F	Y
Replacement PCA where Council was not originally appointed	\$770.00 plus PCA fee			F	Y
a) Occupation Certificate or interim occupation certificate (to be paid at time of appointment as PCA)					
- Estimated cost of development					
- up to \$20,000			(Included in PCA Fee)	F	Y
- \$20,001 to \$100,000	108.00			F	Y
- \$100,001 - \$250,000	227.00			F	Y
- \$250,001 - \$500,000	300.00			F	Y
- \$500,001 - \$1,000,000	400.00			F	Y
- \$1,000,000 plus	500.00			F	Y
b) Copy of Occupation certificate	54.00			F	Y
Annual Fire Safety Statement					
- Lodgement by due date	62.00			D	Y
- Late lodgement	124.00			D	Y
- Inspection of premises regarding Annual Fire Safety Statement	286.00			D	Y

City of Ryde - Fees and Charges					
	2014	/2015			
Description	Fee	Non CoR/ Commercial	Additional Information	Fee Category	GST Included
COMMERCIAL PROPERTY					
Miscellaneous Fees					
a) Footpath rental fees A footpath rental fee will be payable should the footpath area be used at any time in connection with building works	60.00		per square metre per month or part thereof (minimum fee \$515.00)	D	N
b) Replacement Key or Keycard	20.00		per item	F	Y
Commercial Filming in the City (As per the Local Government Filming Protocol)					
a) Motion picture/video filming application fee:			Church groups, not for profit organisations and School/TAFE/University students are exempt from this fee, application must be submitted and normal approval process followed		
i) Ultra Low - No more than 10 crew	89.00		No disruption is caused to the Council's stakeholders, retailers or motorists or other events in the vicinity of the activities, Activities are contained to footways or public open space areas only, Public safety is maintained at the locations at all times during the conduct of the activities, Vehicles associated with the conduct of the activities are legally parked at all times and are not driven onto footways, parks or plaza areas	F	N
Late notice surcharge - less than 7 days notice to Council	134.00			F	N
Late notice surcharge - less than 3 days notice to Council	267.00			F	N
ii) Low - 11-25 crew (Usually 1-2 locations)	178.00		No more than 4 trucks/vans, No construction, Minimal equipment/lighting, Small or no unit base required	F	N
Late notice surcharge - less than 7 days notice to Council	268.00			F	N
Late notice surcharge - less than 3 days notice to Council	536.00			F	N
iii) Medium - 26-50 crew (No more than 4 locations)	354.00		No more than 10 trucks, Some construction, Equipment used for example, dolly, trucks, medium- sized cranes, jibs, Unit base required	F	N
Late notice surcharge - less than 7 days notice to Council	536.00			F	N
Late notice surcharge - less than 3 days notice to Council	1,070.00			F	N

City of Ryde - Fees and Charges					
	2014	/2015			
Description	Fee	Non CoR/ Commercial	Additional Information	Fee Category	GST Included
iv) High - Greater than 50 crew (> 4 locations)	589.00		Greater than 10 trucks, Significant construction, Extensive equipment, Large unit base required	F	N
Late notice surcharge - less than 7 days notice to Council	1,340.00			F	N
Late notice surcharge - less than 3 days notice to Council	2,680.00			F	N
Refundable Damage (including cleaning) Bond					
i) Ultra Low or Low categories	1,180.00			Н	N
ii) Medium or High categories	2,490.00			Н	N
Approval for parking plan or unit base plan	178.00		When filming on private property or areas not controlled by Council	F	N
Assessment of Traffic Management Plans					
i) Low	129.00		Non-complex Traffic Management Plan. Generally of the type, "Stop/Go" traffic control to manage traffic (including pedestrians) across a single property frontage (generally residential) on a local or councilmanaged road - Police consultation required	F	Y
ii) Medium	390.00		Moderately complex Traffic Management Plan. Generally of the type, "Stop/Go with traffic lane diversions" traffic control to manage traffic (including pedestrians) across a single or multiple, property frontages (both residential and/or commercial) on a local or council-managed road - Police consultation and RTA consultation required	F	Y
iii) High	1,290.00		Very Complex Traffic Management Plan. Including, Full road closure per street block, traffic diversions through neighbouring streets and very detailed series of Traffic Control Plan to manage stages of traffic movements in the area - Road closures are subject to Transport Management Centre (TMC) and Ryde Traffic Committee approval	F	Y
Cleaning	At cost		Currently \$139.00 per officer per hour incl. GST	F	Y
Security	At cost		Currently \$29.00 per hour plus GST	F	N



City of Ryde - Fees and Charges					
	2014,	/2015			
Description	Fee	Non CoR/ Commercial	Additional Information	Fee Category	GST Included
Major Disruption Fee - Exclusive use of Park, Reserve, Open Areas or Road Reserve	159.00		Rate charged per hour of use to recover cost for additional site preparation, cleaning, waste management, access, power, water safety and other maintenance cost	F	Y
b) Still photography	681.00		per day or part thereof	G	Y
c) Stamp duty			Actual cost plus 25% plus GST	А	N
d) Establishment and/or restoration costs (if any) incurred by Council			Actual cost plus 25% plus GST	А	N
e) Facility hire for filming					
Car parking	2.60		per space, per hour	F	Y
City of Ryde Buildings greater > 500m ²	148.00		per hour	G	Y
City of Ryde Buildings less < 500m ²	69.00		per hour	G	Y
Lease/Licence/Approval of Park/Public Domain for Commercial/Public Infrastructure					
Any use of parks/public domain for Commercial/Public Infrastructure where it is not linked to the use and is not covered by another Council fee or charge	1,720.00		per m ² , or market valuation, whichever is greater	F	Y
Outdoor Dining Areas					
a) Annual fee is per m², (All areas except Eastwood and Cox's Road areas)	165.00		per m² with minimum charge 4m²	G	N
Annual fee is per m², (Cox's Road)	194.00		per m² with minimum charge 4m²	G	N
Annual fee is per m², (Eastwood)	250.00		per m² with minimum charge 4m²	G	N
The area will be measured continuously and the splitting of areas will not be permitted. The number of chairs that can go into the area approved will be capped to 1 chair per m^2			Please note that in respect of Eastwood Plaza the indicated rate is a minimum rate and areas of higher demand will be charged at a higher rate noting that at no time will this rate exceed the previously established higher demand component		
b) Preparing Council consent on outdoor dining application prior to lodgement of development application	297.00		per application	G	N
c) Lodgement processing fee for Roads Act approval (New)	257.00		per application	G	Y
d) Bond on outdoor dining			Equivalent to six (6) months of the annual fee	G	N
e) Outdoor dining area marker discs					
Supply of marker discs	18.80		each	G	Υ

City of Ryde - Fees and Charges					
	2014,	/2015			
Description	Fee	Non CoR/ Commercial	Additional Information	Fee Category	GST Included
Installation of marker discs	97.00		per hour	G	Y
f) Lodgement processing fee for Roads Act Approval Footway Dining (Renewal)	93.50		per renewal	G	N
g) Free Standing Barriers with Commercial Advertising (exclude business name)	23.50		per barrier per annum (new applications)	G	N
h) Free Standing Umbrellas with Commercial Advertising (exclude business name)	14.00		per umbrella per annum(new applications)	G	N
Footpath Activity					
Display of Merchandise					ļ
i) full display	190.00		per week	G	N
ii) half display (up to 3m²)	109.00		per week	G	N
iii) single table only (up to 1.25m²)	77.00		per week	G	N
Eastwood Plaza User Charges					
a) Kiosk Hire					
(i) community	38.00		per day	D	Y
(ii) commercial, political & others	142.00		per day	G	Y
(iii) refundable key deposit	230.00		per key	Н	N
(iv) advertising on rear display panel of kiosk	314.00		per fortnight	G	Y
(v) display of goods on plaza space adjacent to kiosk (in conjunction with hire of kiosk- Community)	21.00		per booking	F	Y
(vi) display of goods on plaza space adjacent to kiosk (in conjunction with hire of kiosk- Commercial)	74.00		per booking	G	Y
b) Surveys - per person	31.00		per day	G	Υ
Commercial Leasing					
Processing Fees					
a) Assignment of Leases	452.00		Up to 7 hours of officer time then	F	Υ
	144.00		per hour thereafter	F	Y
b) Re-entry/Termination of occupation	144.00		per hour of officer time	F	Y

© City of Ryde

184

City of Ryde - Fees and Charges					
	2014,	/2015			
Description	Fee	Non CoR/ Commercial	Additional Information	Fee Category	GST Included
DOMESTIC WASTE, RECYCLING AND KERBSIDE					
Waste (Domestic)					
The Domestic Waste Management Service Charge is levied under Section 496(1) of the Local Government Act and is also detailed in Council's Revenue Policy					
a) Domestic Waste Management Service Charge Service consists of:	391.00		per bin	F	N
One 140 litre garbage bin collected weekly					
One 240 litre recycling bin collected fortnightly					
One 240 litre green vegetation bin collected fortnightly					
One Clean up service every 10 weeks					
Mulching and chipping service					
Services will be provided in addition to the standard service at the following annual charges					
Rateable Properties					
- Upgrade from 140L to 240L Service	285.00		per bin	F	N
- Additional DWM - 140 litre garbage bin	297.00		per bin	F	N
- Additional DWM - 240 litre garbage bin	584.00		per bin	F	N
- Additional DWM - 240 litre recycling bin	47.00		per bin	F	N
- Additional DWM - 240 litre green vegetation bin	47.00		per bin	F	N
Non-Rateable Properties - Residential					
- Standard Service	391.00		per bin	F	N
- Upgrade from 140L to 240L Service	285.00		per bin	F	N
- Additional DWM - 140 litre garbage bin	297.00		per bin	F	N
- Additional DWM - 240 litre garbage bin	584.00		per bin	F	N
- Additional DWM - 240 litre recycling bin	47.00		per bin	F	N
- Additional DWM - 240 litre green bin	47.00		per bin	F	N

City of Ryde - Fees and Charges					
	2014,	/2015			
Description	Fee	Non CoR/ Commercial	Additional Information	Fee Category	GST Included
Non-Rateable Properties - Non Residential					
- Standard Service	430.00		per bin	F	Y
- Upgrade from 140L to 240L Service	314.00		per bin	F	Y
- Additional DWM - 140 litre garbage bin	327.00		per bin	F	Y
- Additional DWM - 240 litre garbage bin	642.00		per bin	F	Y
- Additional DWM - 240 litre recycling bin	51.50		per bin	F	Y
- Additional DWM - 240 litre green bin	51.50		per bin	F	Y
Waste (Commercial)					
Council reserves the right to change theses rates at any time based on market forces. Delegation is given to the General Manager, Group Manager Public Works and Manager Waste & Fleet to negotiate with customers. Factors to be considered include site access, number of bins and pickups per week, location, cost factors and market forces					
a) Waste removal at business properties:					
- Garbage Waste Collection 240L/140L Bin			Price on application	F	Y
- Recycle Collection 240L Bin			Price on application	F	Y
			Sponsorship of Ryde LGA School and community charitable events to encourage recycling in line with Council's education programs also at these rates	F	Y
- Green Waste Collection 240L Bin			Price on application	F	Y
- 660L Bin			Price on application	F	Y
- 1,100L Bin			Price on application	F	Υ
- 1.5M Bin			Price on application	F	Υ
- 3.0M Bin			Price on application	F	Y
- Other Bin Size			Price on application	F	Y
- Bin Re-issue Fee	68.50		each Bin	G	Υ

City of Ryde - Fees and Charges					
	2014,	/2015			
Description	Fee	Non CoR/ Commercial	Additional Information	Fee Category	GST Included
Waste (Other)					
a) Compost bins	31.00		each (large)	D	Y
b) Worm farms	61.50		each	D	Y
c) At Call Waste Removal Service - Functions Delivery and pick-up of bins (only during business hours)	67.50		per lift	G	Y
Lift rates Garbage 240L Bin	16.00		per new item	G	Y
Lift Rates Garbage 1100L Bin (Parks Only)	51.50		per lift	G	Y
Lift rates Recycling 240L Bin	9.00		per lift	G	Y

City of Ryde - Fees and Charges	2014	/2015			
	2014,	/2015			
Description	Fee	Non CoR/ Commercial	Additional Information	Fee Category	GST Included
ROADS, BRIDGES AND RETAINING WALLS					
Engineering Plan Assessment and Works Inspection Fees for works associated with developments					
a) External to site - footpaths per metre	19.40		(minimum fee \$149.00)	D	N
b) Interallotment drainage per metre	38.00		(minimum fee \$149.00)	D	N
c) Part Road Construction per metre (i.e. road shoulder/kerb & gutter)	38.00		(minimum fee \$149.00)	D	N
d) Drainage structures (i.e. pits etc)	153.00		each	D	N
e) New road construction per metre (i.e. road pavement/kerb & gutter)	76.00		(minimum fee \$149.00)	D	N
f) Common driveways per metre	18.20		(minimum fee \$149.00)	D	N
Road Opening and Restoration Charges to Public Utilities, Plumbers, Drainers etc					
Note: the following discounts apply to restoration of larger areas - 20% discount between 30.0m² and 50.0m² - 30% discount between 50.1m² and 100.0m² - 40% discount for areas > 100.0m² For public utility restorations, the charge may be on a cost recovery basis in accordance with the Streets Opening Conference Agreement, Roads Act and relevant utility Act.					
a) Road opening permit fees					
- road opening and inspection fee (not applicable to public utilities)	145.00			F	N
- late fee	439.00			G	N
- re-inspection fee	106.00			F	N
b) Council supervision of restoration of roads infrastructure by public utility authorities	145.00		per hour (minimum of 1 hour, followed by 15 minute increments)	F	N
Council supervision of infrastructure works which will become the responsibility of Council	145.00		per hour (minimum of 1 hour, followed by 15 minute increments)	F	N
c) Roads - per m² - minimum charge 1 m²					
- concrete road	491.00			F	N

City of Ryde - Fees and Charges					
	2014,	/2015			
Description	Fee	Non CoR/ Commercial	Additional Information	Fee Category	GST Included
- cement concrete base with A C surfacing	550.00			F	N
- cement concrete base with pavers	591.00			F	N
- bitumen or A C surface (50mm) on all class	361.00			F	N
i.e. earth, gravel, ballast, grasses of flexible base (300mm)					
- unsealed pavement or shoulders	124.00			F	N
i.e. earth, gravel, ballast, grass					
- road line marking			To be individually assessed	F	N
d) Cycleways and footpaths - per m² - minimum charge 1m²					
- concrete	236.00			F	N
- A C surfaced concrete	274.00			F	N
- asphaltic bitumen (up to 75mm thick)	202.00			F	N
- brick paving (on gravel base)	283.00			F	N
- formed or grassed area	130.00			F	N
- concrete, residential, driveways (125mm)	324.00			F	N
- concrete, residential, driveways with pavers	367.00			F	N
- heavy duty concrete, commercial and industrial, driveways (150mm with SL 72 mesh)	377.00			F	N
- concrete driveways residential stencilled 125mm	361.00			F	N
- concrete driveways residential stencilled 150mm	401.00			F	N
- footpath granite paving with concrete sub-base (during normal working hours)	860.00			F	N
- footpath granite paving with concrete sub-base (outside normal working hours)	972.00			F	N
e) Kerbing and guttering - per m - minimum charge 1 m Refer to Gutter Crossings Charges, (f) Extensions to layback crossing					
- concrete (including layback)	309.00		per meter, including 0.5m wing	F	N
- dish crossing (standard or heavy duty) at intersections	377.00		per meter	F	N

City of Ryde - Fees and Charges					
	2014,	/2015			
Description	Fee	Non CoR/ Commercial	Additional Information	Fee Category	GST Included
- kerb outlet - per hole	236.00		per meter	F	N
f) Drainage Gully pit lintels - Replacement of old style EKI pit tops			To be individually assessed for cost recovery	F	N
g) Saw cutting (25mm to 75mm depth)	41.00		per metre	F	N
h) Saw cutting establishment fee	307.00			F	N
Restoration Charges where work is carried out by Third Party					
a) General Administration Fee	390.00			F	Y
b) Work Inspection Fees	520.00		per week each street	F	Y
c) Asset Integrity Fee			30% of Council Assessed Restoration Fee	F	Y
d) Additional Charges for overtime inspections and/or callouts			As incurred, plus 25% administration fee	F	Y
e) Payment of Bond to cover the cost of necessary future works caused by settlement, poor workmanship etc. The bond will be refunded five (5) years after the satisfactory completion of works in each street			10% of the Council Assessed Restoration Fee	Н	N
f) Use of Council's roads and parks for sheds, stockpiling of material, etc	520.00		per week plus \$141.00 per sqm land utilised	F	Υ
Property Alignment Levels					
a) Driveways/Footway Crossing (site specific design)	542.00		per driveway	E	Υ
b) New Footpath Construction	546.00		per 20m of frontage	E	Υ
Gutter Crossings					
a) Standard layback crossing (3m long plus 2 wings each 0.5m)	990.00			F	Υ
	260.00		For each metre thereafter	F	Υ
b) Standard layback including gutter block	1,160.00			F	Y
	328.00		For each metre thereafter	F	Y
c) Standard gutter bridge (3m long)	1,660.00		3m long crossing	F	Υ
	819.00		For additional 1.5 metre	F	Υ
d) Pipe crossing (3.66m long)	889.00			F	Υ
e) Heavy duty layback in kerb (150mm thick, reinforced)	538.00		per metre (min 4m)	F	Y
f) Extensions to layback crossing Refer to Road Opening & Restoration Charges, (e) kerb and guttering	340.00		per metre (wings extra at same rate)	F	Y

City of Ryde - Fees and Charges					
	2014,	/2015			
Description	Fee	Non CoR/ Commercial	Additional Information	Fee Category	GST Included
g) Extensions to existing bridge crossing	827.00		per 1.5 metres	F	Y
h) Extensions to existing gutter block	328.00		per metre	F	Y
i) Extension to heavy duty layback	565.00		per metre	F	Y
j) Removal/Replace of unused layback	357.00		per metre	F	Y
k) Certification of laybacks constructed by Council	143.00		each	F	Y
I) Inspection and Certification of Heavy duty laybacks	155.00		each	F	Y
Sundry Public Works Items					
a) Engineering Plan assessment and works inspection fees (external to site)					
- Footpaths	14.80		per metre (minimum \$149.00)	E	Y
- Part Road Construction (i.e. road shoulder/kerb & gutter)	33.00		per metre (minimum \$149.00)	E	Y
Engineering plan assessment and works inspection fees (external to site or where Council will accept responsibility for the infrastructure)					
- Drainage Pipelines	33.00		per metre (minimum \$149.00)	E	Y
b) Survey data from Survey Control Management Information System (SCMIS)					
- searching	40.00		per 15 minutes	E	Y
- sketches	55.00		per copy	E	Y
- print outs	55.00		per set	E	Y
- control survey plans - complete (AO size)	55.00		per plan	E	Y
- control survey plans - extracts (A4 size)	55.00		per page	Е	Y
c) Other plans and maps					
Copy of Council Plans (A4 to A0)	64.50		each	E	Y
d) Lamination (A4 to A1) (subject to availability)	64.50		each	G	Y
e) Inspection fees for approval to operate an amusement device Subject to WorkCover Authority certification - applicants must have a minimum of \$20 million public indemnity insurance	228.00		per device	Е	Y
f) Information signs for organisations and public bodies (All signs to be erected only by Council)	312.00		Erection fee per sign (plus 50 % on top of cost of sign)	E	Y

City of Ryde - Fees and Charges					
	2014,	/2015			
Description	Fee	Non CoR/ Commercial	Additional Information	Fee Category	GST Included
g) Crane Permit Application	260.00		per day	F	Y
h) Ground Anchors under Council Property	380.00		each anchor - rental charge	F	Y
i) Dilapidation Reports of Councils Assets	312.00			F	Y
j) Assess Traffic Management Plans	159.00		Those associated with Road Occupancy Applications, Licences and Construction Certificates	E	Y
			per hour (minimum of 1 hour to be charged, followed by 15 minute increments). To be charged incrementally based on the time estimate obtained frrom engineering staff within Public Works. This rate to be applied for the Assessment of (but not limted to) Construction Management Plans, Demolition Plans, Ancillary Access Plan et cetera where vehicle and pedestrian control around a worksite and onto public road is required		
k) Concrete Pumping & Elevated Tower Permit Application					
- per day	312.00			F	Y
- late fee	312.00		plus daily fee	F	Y
I) Street Party Application Fee	92.00		(Includes all insurance, Council assets and administration)	F	Y
m) Crane - Air space	26.00		Rate is applicable to all cranes that are capable of reaching over roadway or CoR land. Rate calculated per day that crane is on construction site	F	Y
n) Road Occupancy Licence	298.00			Е	Y
o) Driveway Delineation Lines	122.00		Where requested by resident	F	N
p) Bike Cage Swipe Card	25.00		Issue of NEW Access Swipe Card following Application Approval	F	Y
Bike Cage Swipe Card - Annual Renewal	20.00		Annual Renewal Fee to keep the Access card active shall apply (A new access card will not be issued)	F	Y
Replacement or lost/stolen Bike Cage Access Swipe Card	25.00		Replacement and/or lost - stolen Swipe Card	F	Y
Mailing of Swipe Card (at applicants request)	5.00		Postage and Handling (upon request in liieu of pick-up at Council's Operations Centre)	F	Y
q) Vehicle Permit for NHVR applications for Oversize Overmass (OSOM)	70.00		Per application	Α	N

City of Ryde - Fees and Charges					
	2014/2015				
Description	Fee	Non CoR/ Commercial	Additional Information	Fee Category	GST Included
SPORTSGROUNDS					
Park Assets					
Memorial Installation					
a) Memorial Plaque only	426.00		Payable on application	F	N
b) Park Seat without Plaque	2,170.00		Payable on application	F	N
c) Park Seat with Plaque	2,600.00		Payable on application	F	N
d) Tree without Plaque	621.00		Payable on application	F	N
e) Tree with Plaque	1,040.00		Payable on application	F	N

City of Ryde - Fees and Charges					
	2014/2015				
Description	Fee	Non CoR/ Commercial	Additional Information	Fee Category	GST Included
STORMWATER INFRASTRUCTURE					
Miscellaneous Engineering Assessment Fees					
a) Flood/Stormwater Study	159.00		per hour (minimum of 1 hour, followed by 15 minute increments)	E	Y
b) Onsite detention plan reassessment, positive covenant and restriction as to users reinspection and/or amendment fee	159.00		per hour (minimum of 1 hour, followed by 15 minute increments)	Е	N
Stormwater Compliance Plates					
a) Sale of Compliance Plates	20.50			D	Y
b) Council fixing of plate as part of final inspection - where Council is the PCA.	39.00			D	Y
c) Council fixing of plate where Council is NOT the PCA	159.00			D	Y
Stormwater					
a) Flood Level Information	171.00			E	N
b) Airborne Laser Scanned Height Data	159.00		per hour (minimum of 1 hour, followed by 15 minute increments)	E	Y
c) Stormwater Drainage Asset Information	62.00		per A4 sheet	F	Y
- Drainage Network Plans and Asset Data	159.00		per hour (minimum of 1 hour, followed by 15 minute increments)	F	Y
d) Stormwater pre-lodgement fee	159.00		per hour (minimum of 1 hour, followed by 15 minute increments)	Е	Y
e) Flood/stormwater modelling	159.00		per hour (minimum of 1 hour, followed by 15 minute increments)	Е	Y
f) Stormwater Flow Information	188.00		Administrative cost recovery (1 x hour)	E	Y
Flood Modelling					
a) Drains Model	2,260.00			Е	Y
b) TUFlow Model	5,090.00			E	Y



