

Management Plan 08-12 Quarterly Report

1st Quarter July – September 2008

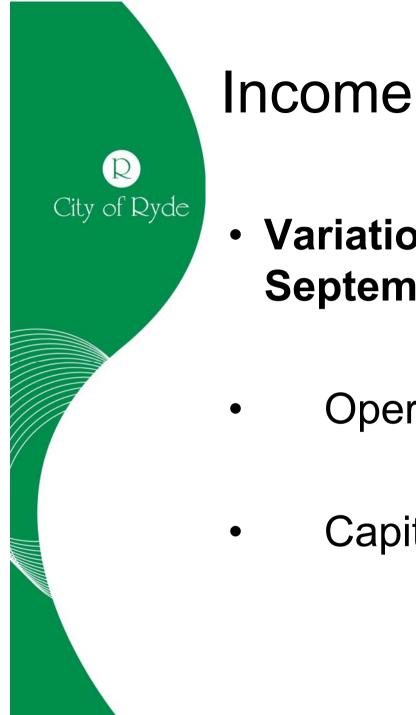
Presentation: 18 November 2008



FINANCIAL OVERVIEW

Summary

- The 2008/2009 Budget forecasts a closing Working Capital balance as at 30 June 2009 of \$2.9M, up from \$2.2M as at 30 June 2008.
- The 2007/2008 Financial Statements have been finalised and the 2008 target has been achieved.



- Variations to Budget in September result in:

Income

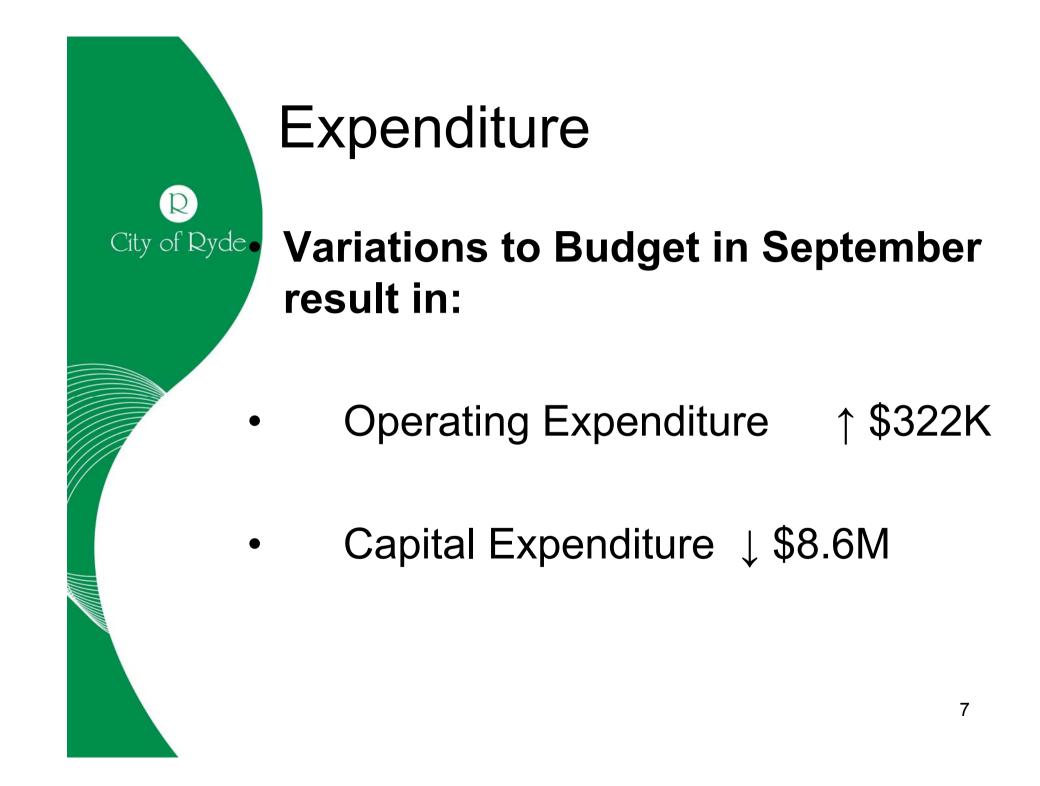
- Major Variations Operating
- NSW Rural Fire Service Grant \$27K improve firebreak trail access.
- NSW Department of Planning Grant Macquarie Park Parking Strategy.
- (\$40K 2007/08 & \$60K 2008/09)
- NSW Heritage Office \$19K Grant Brush Farm House Interpretation Project.

Income

City of Ryde

Major Variations – Capital

- Parks Capital Grants ↑ \$65K
 - Sharing Sydney Harbour Access Program Ryde Wharf Reserve \$137K
 - Helene Park seating & landscaping \$6K
 - Meadowbank Park rest areas \$3K
 - Ryde Park children's cycling track and bocce court \$ \$19K
 - (\$100K included in original Budget)
- \$200K Contribution from Bevillesta Community Buses.
- NSW Department of Planning \$50K Grant Brush Farm House landscaping and infrastructure works.



- Major Variations Operating
- Parks ↑ \$72K

- Booth Reserve \$25K
- Shrimptons Creek Catchment \$20K
- (Unexpended grants/contributions 2007/2008)
- Fire trail gate access \$26K
- (2008/2009 Grant)
- Environment ↑ \$250K
 - "Catchment Connections" environmental education and promotion grant ↑ \$100K.
 - (Unexpended grants/contributions 2007/2008)
 - Macquarie Park Parking Strategy \$100K
 - Brush Farm Hose Interpretive Plan \$19K
 - (2008/2009 Grants)

City of Ryde

Major Variations – Capital

- Buildings & Property ↓ \$9.3M
 - Investment Property Acquisitions \checkmark \$8M budget deleted to create a financial security reserve.
 - Civic Precinct Design \checkmark \$1M Civic Centre Precinct Committee to consider direction in Dec 08.
 - New Cultural Facilities Design \oint \$230K design to be completed as part of the Civic Precinct Design.
 - Community Halls, Childcare and Facilities Upgrades $\sqrt{125}$ K works advanced 2007/2008.

- Major Variations Capital
- Access ↑ \$388K

- Bridge Road (Patricia St Flinders Rd) \$333K († \$203K)
- Herring Road (Dora St Kent Rd) \$315K († \$71K)
- Bruce Street (Boyce St Goulding Rd) \$165K (↑ \$89K)
- Elliott Avenue (Sager PI Moncrieff Dr) \$202K (↑ \$80K)
- Morrison Road (Ross St Western Cres) \$150K (↓ \$255K)
- Footpath Construction Program \$1.2M (
 \$200K)
- Catchments & Assets \checkmark \$258K
 - Strangers Creek Restoration/Remediation $20K (\downarrow 230K)$
- Waste and Fleet ↑ \$200K
 - Purchase of Community Buses.

- Major Variations Capital
- - Core Systems project \$900K (↑ \$200K)
 - Consolidated Telecommunications Service \$868K (↑ \$200K)
 - Council Chambers modernisation (\$100K)

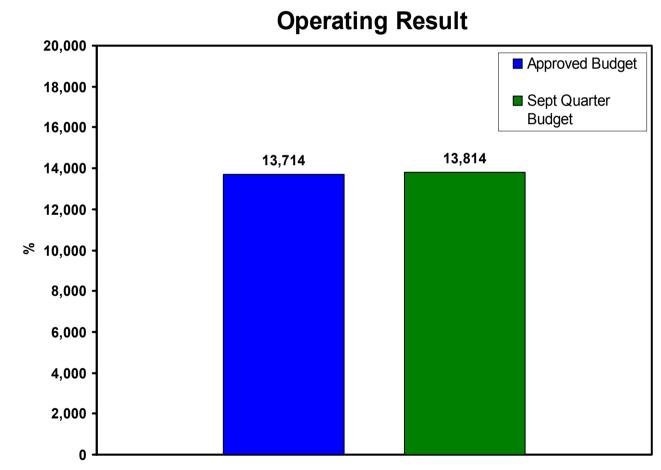


KEY FINANCIAL INDICATORS



KEY FINANCIAL INDICATORS

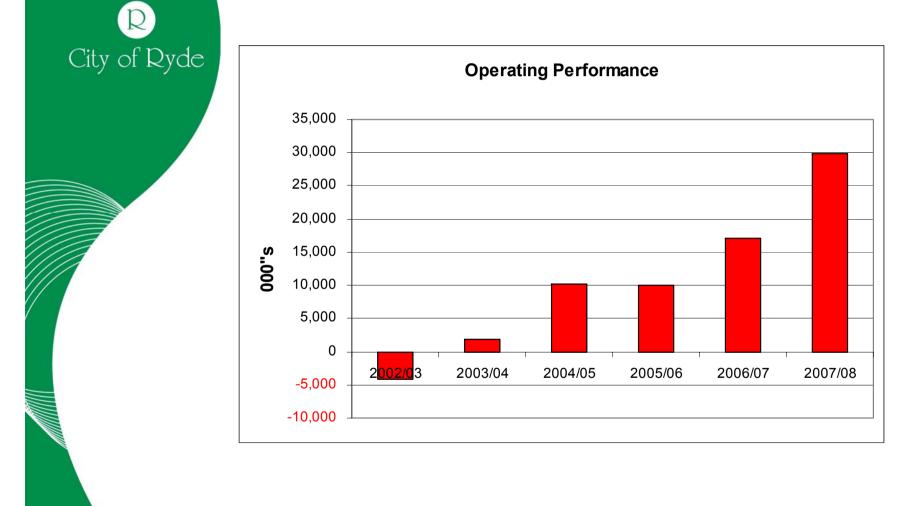
Operating Surplus Jul – Sep 08

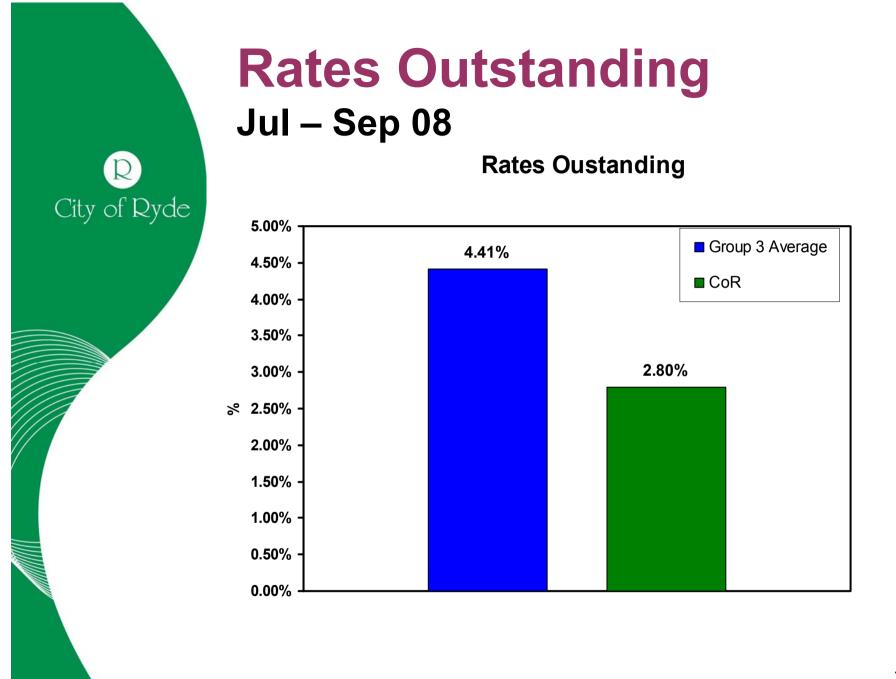


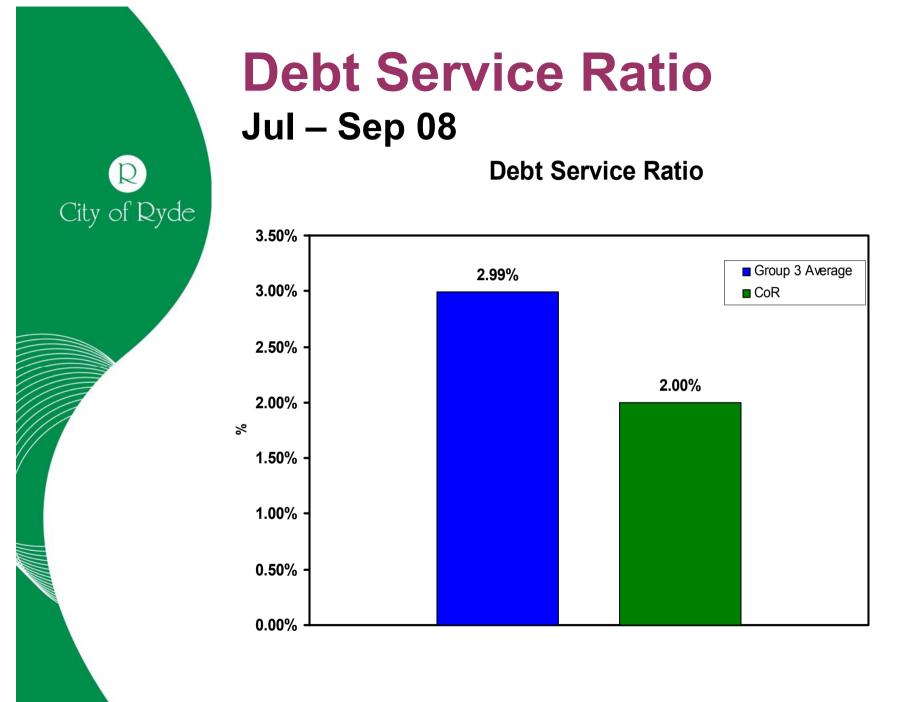
R City of Ryde

14

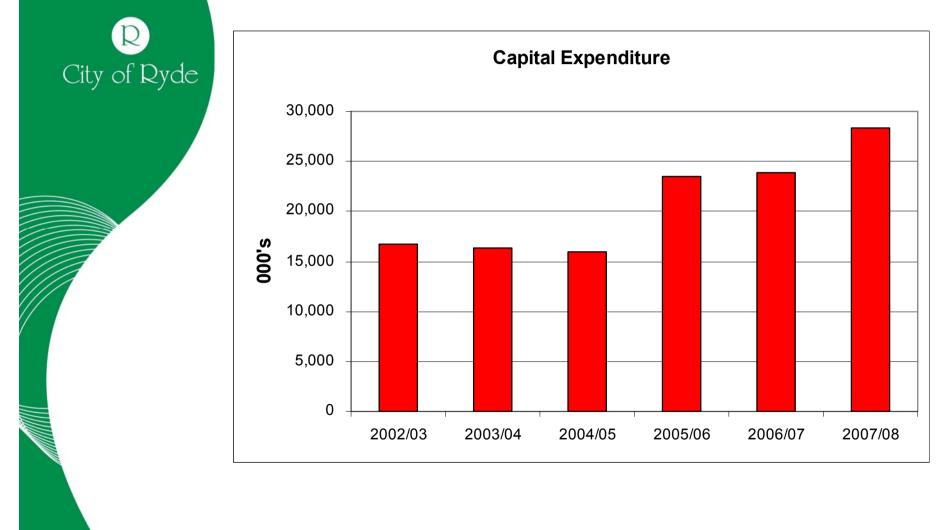
Operating Surplus

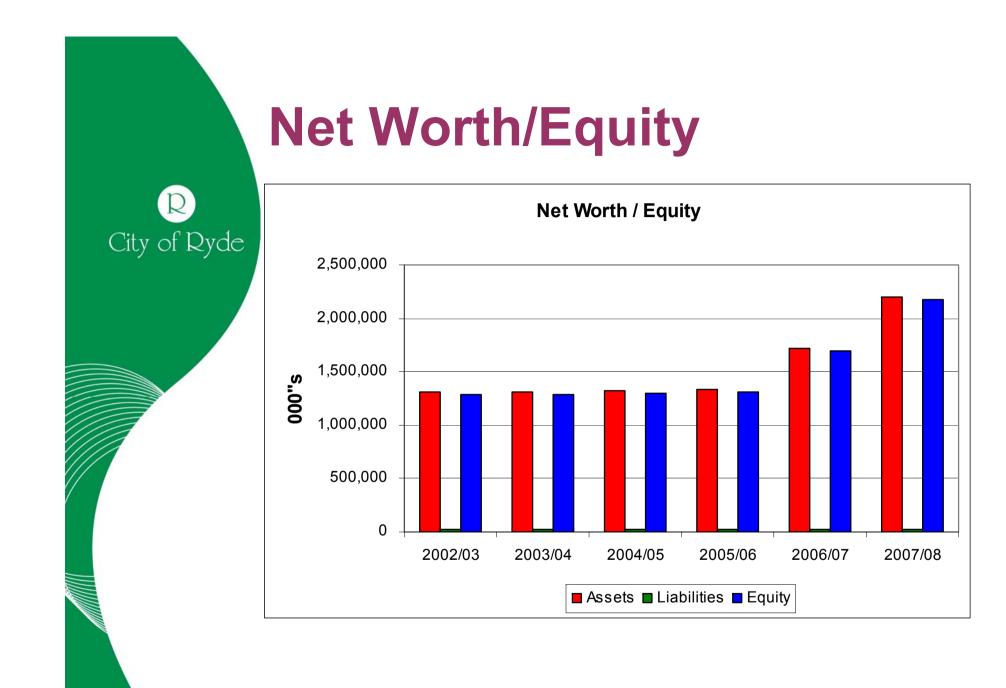




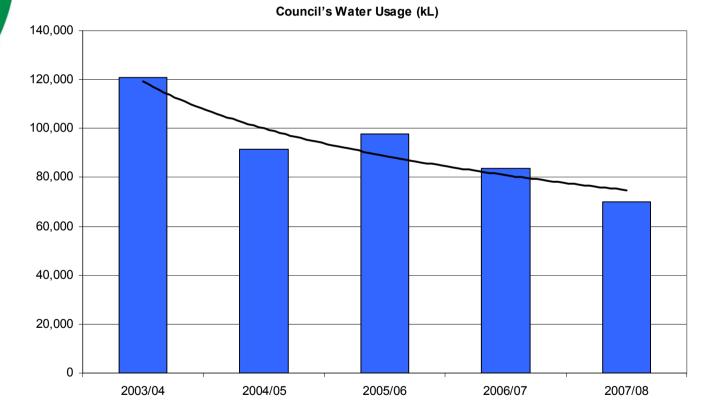


Capital Expenditure

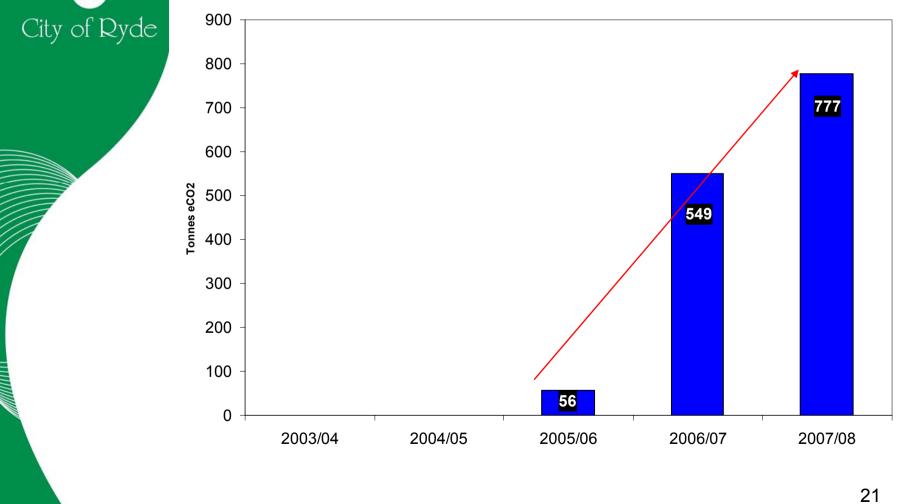




Achieved a High 4 STAR rating for Sydney Water Every Drop Counts Water Saving Program – 9% short of achieving 5 STAR rating



Corporate Greenhouse gas savings (tonnes eCO2)

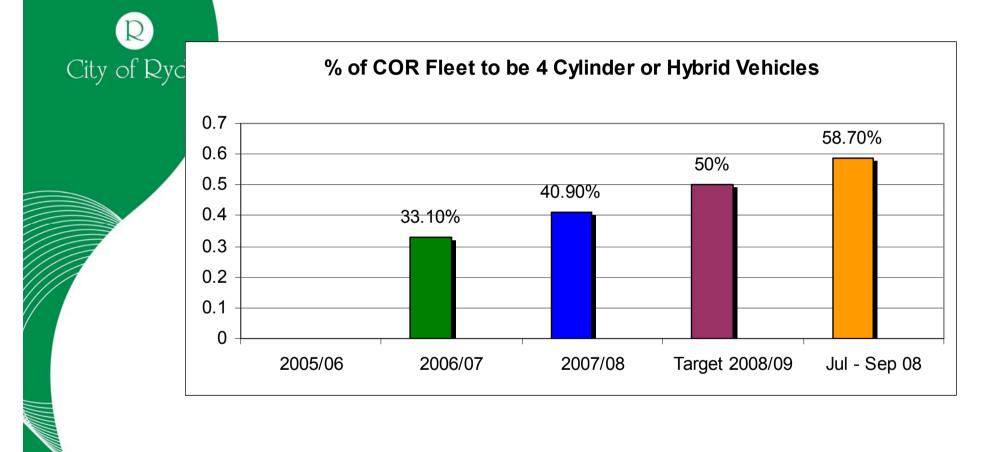


COR CCP Energy Reductions 76,000 City of Ryde 75,212 75,000 74,000 73,000 ß 72,000 71,238 71,000 70,000 69,000 2003 2006

Year

Note: * CCP verified data includes energy use for buildings, vehicle fleet, streetlighting, waste/sewage and waste. Inventory completed as part of CCP Milestone 5 process. Fresh reinventory proposed 2009/10 as part of CCP Plus

22



Planning Documents Out for Consultation/Approval this Quarter


Consolidated LEP

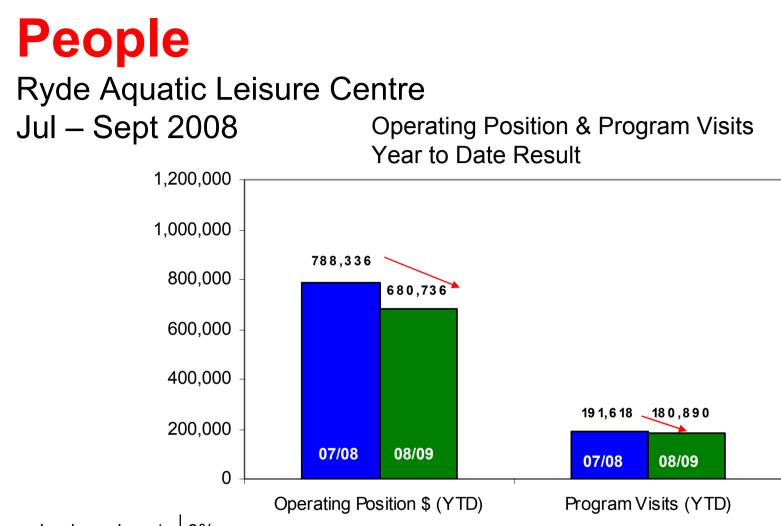
•Gladesville LEP

City of Ryde

Economic Development Strategy

Macquarie Park DCP

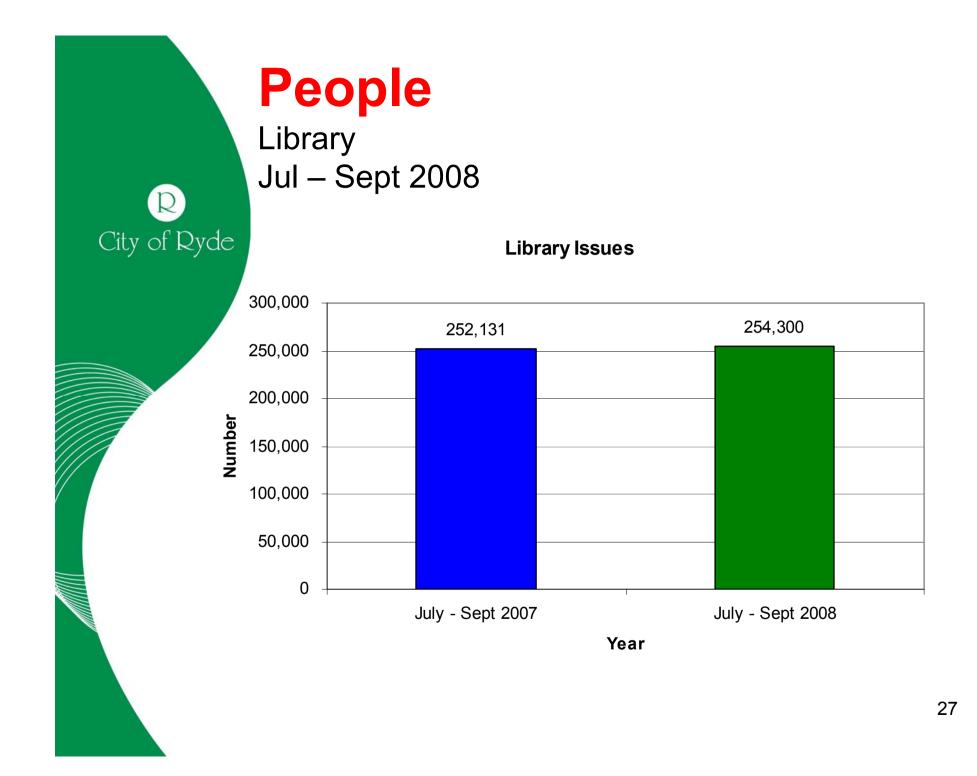


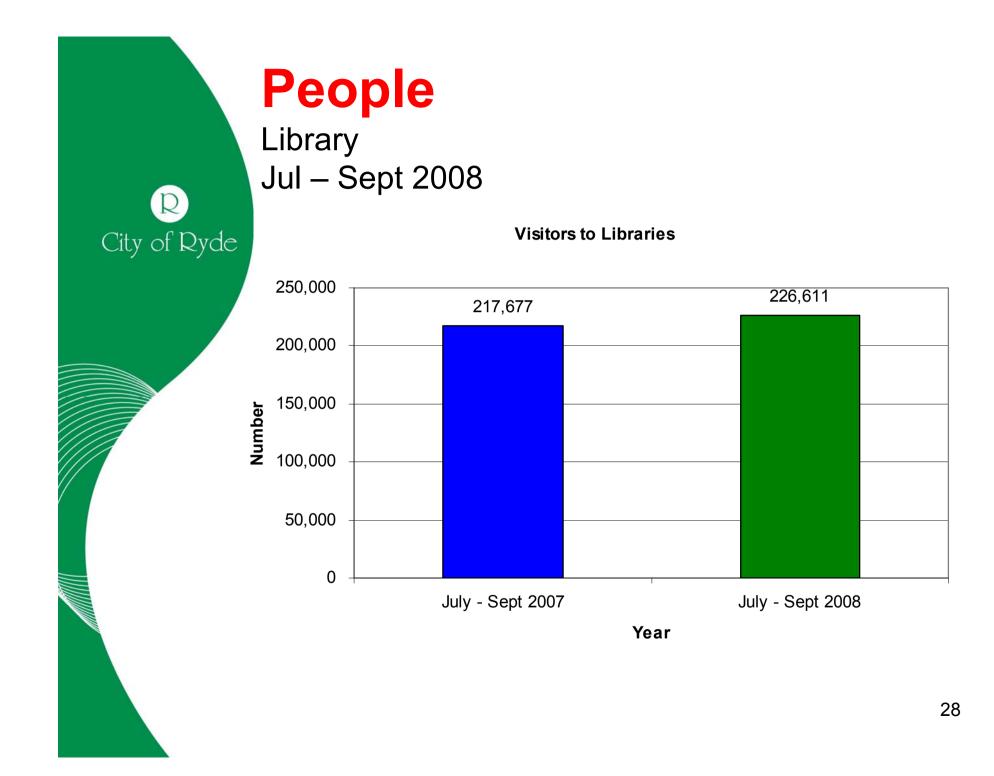


Swim school enrolments $\ddagger 3\%$

Attendance numbers approx 5.5% lower than same time last year.

It is to early to ascertain whether this trend will continue for the year, however the weather has been colder this year in comparison to last year and we have had new facilities open up that would be providing competition. eg. Ian Thorpe Aquatic Centre and Macquarie Uni Aquatic Centre.





Assets

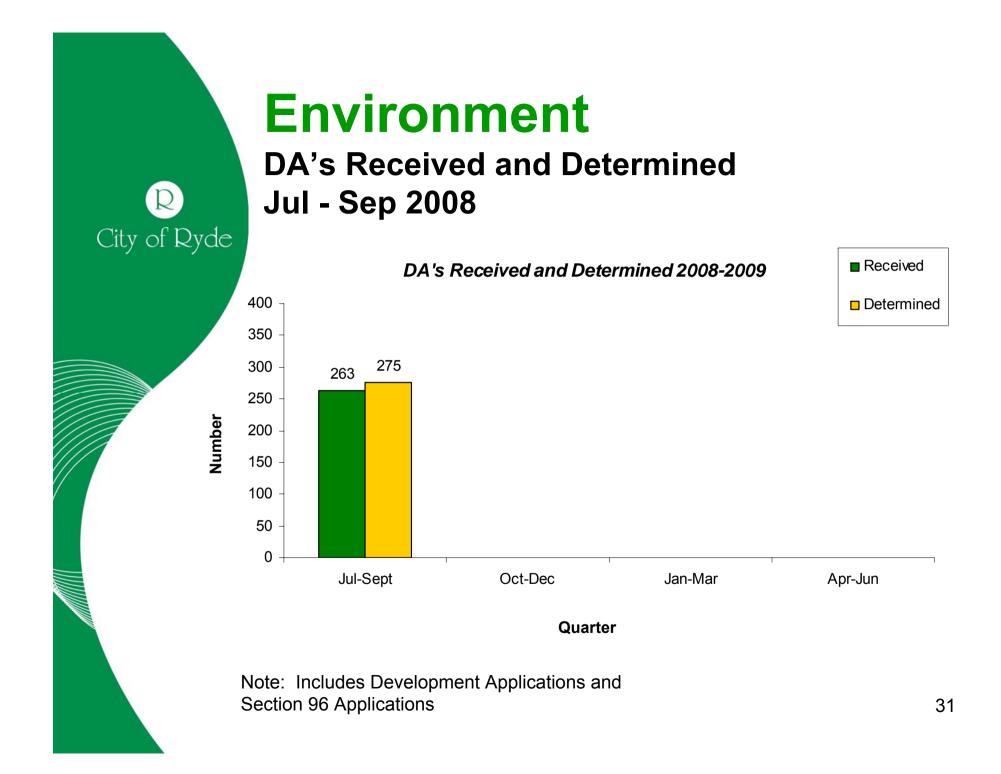
Capital Works Program Jul – Sept 2008

	Target 2008/09	1st Qtr	2nd Qtr	3rd Qtr	4th Qtr
% of Capital Works Program commenced	100%	63%			
% of works completed by value	90%	18%			

R City of Ryde

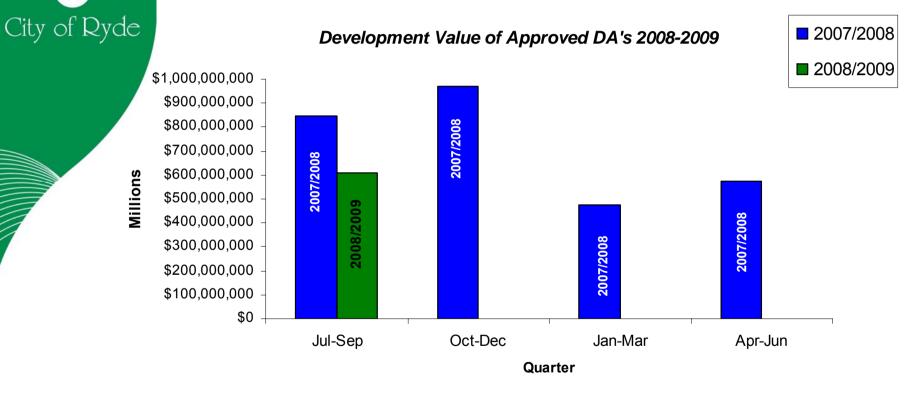
Capital Expenditure

		September			
	Approved	Revised	YTD	YTD	YTD
	Budget	Budget	Budget	Actuals	Variance
Access	14,378,821	14,766,821	2,855,649	1,610,367	(1,245,282)
Buildings & Property	15,264,600	5,955,450	770,000	640,924	(129,076)
Catchments & Assets	6,865,480	6,607,300	1,052,577	701,847	(350,730)
Daular			0.007.000	0.40 707	(4.450.005)
Parks	13,358,855	13,258,855	2,007,822	849,797	(1,158,025)
Ryde Aquatic Leisure Centre	1,497,586	1,497,586	75,486	5,651	(69,835)
Ryde Aqualic Leisure Centre	1,497,500	1,497,500	75,400	5,051	(09,035)
Total Infrastructure Assets	51,365,342	42,086,012	6,761,534	3,808,586	(2,952,948)
			, , , , , , , , , , , , , , , , , , ,	,,,,,,,,,,,,,,,,,,,,,,,,,,,,,,,,,,,,,,,	
Fleet	4,078,000	4,278,000	1,274,000	1,248,475	(25,525)
			, ,		
Information Management	1,774,800	2,274,800	511,099	324,454	(186,645)
Library Services	406,500	406,500	61,500	45,902	(15,598)
Community Relations & Events	20,000	0	0	5,340	5,340
	00.000	00.000	0.070		(0.070)
Environment & Planning	33,000	33,000	8,250	0	(8,250)
	EZ 077 040	40.070.240	0.040.000	E 400 7E7	
TOTAL CAPITAL EXPENDITURE	57,677,642	49,078,312	8,616,383	5,432,757	(3,183,626)

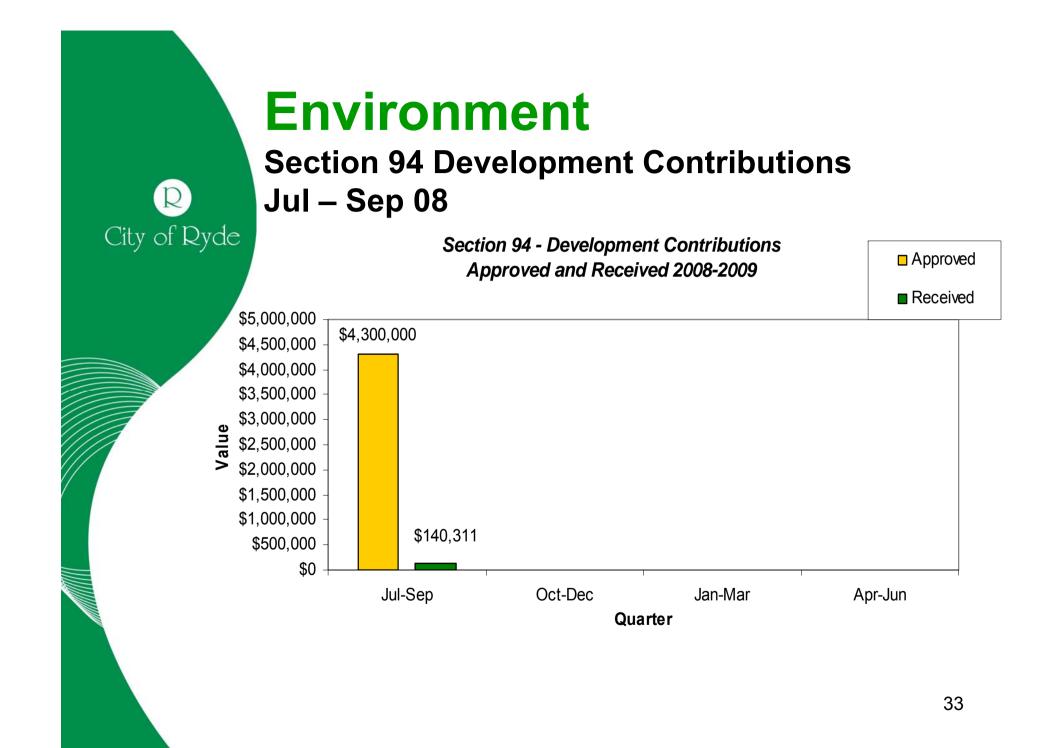


Environment

Development Value of Approved DA's



Note: Includes Development Applications and Section 96 Applications

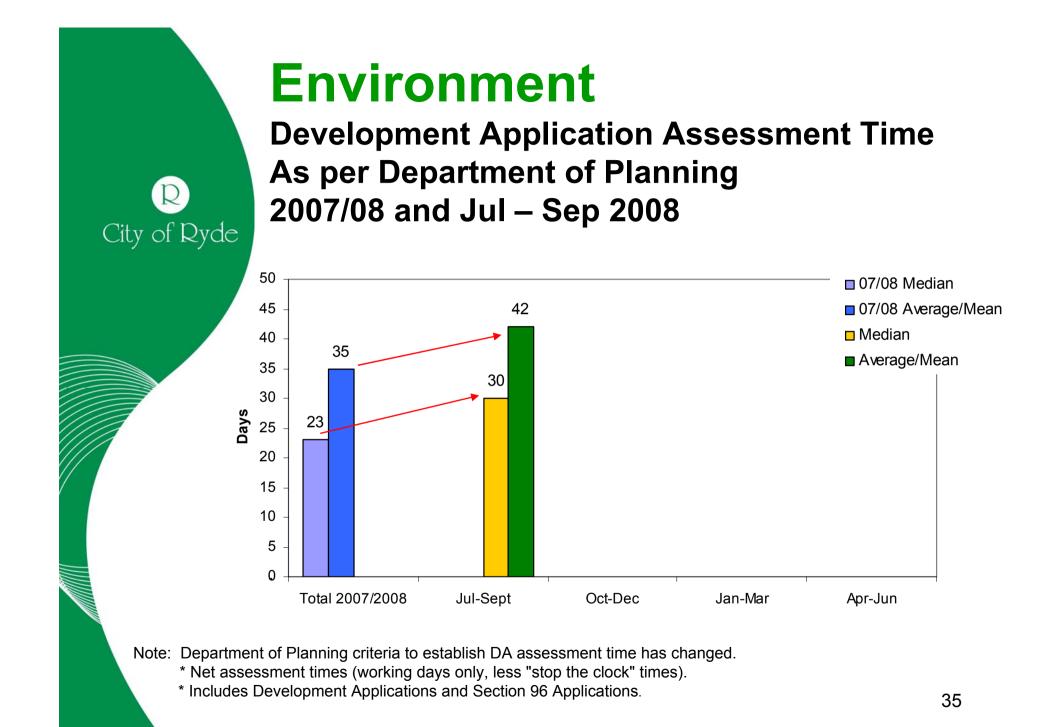


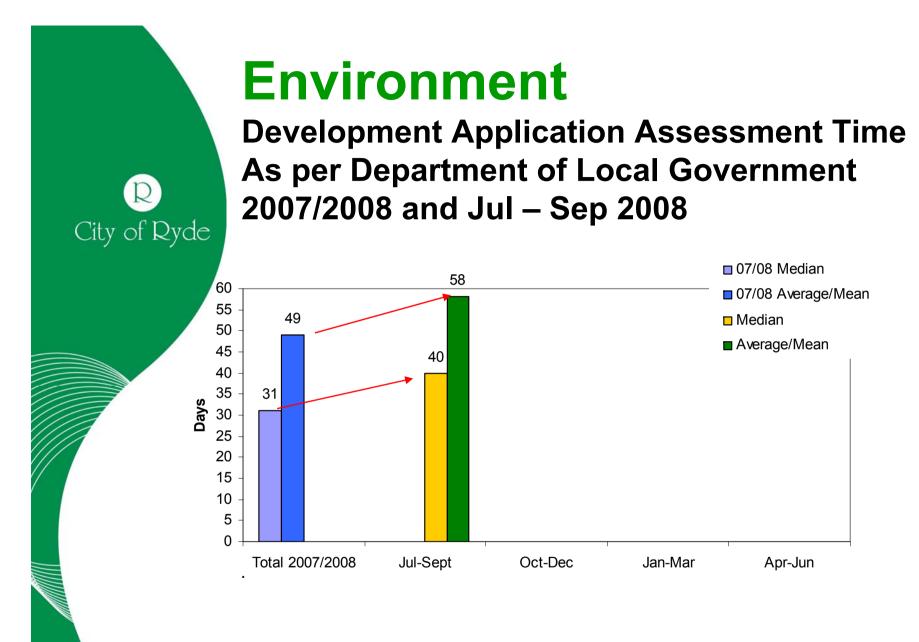
Environment

City of Ryde

Development Application Assessment Time

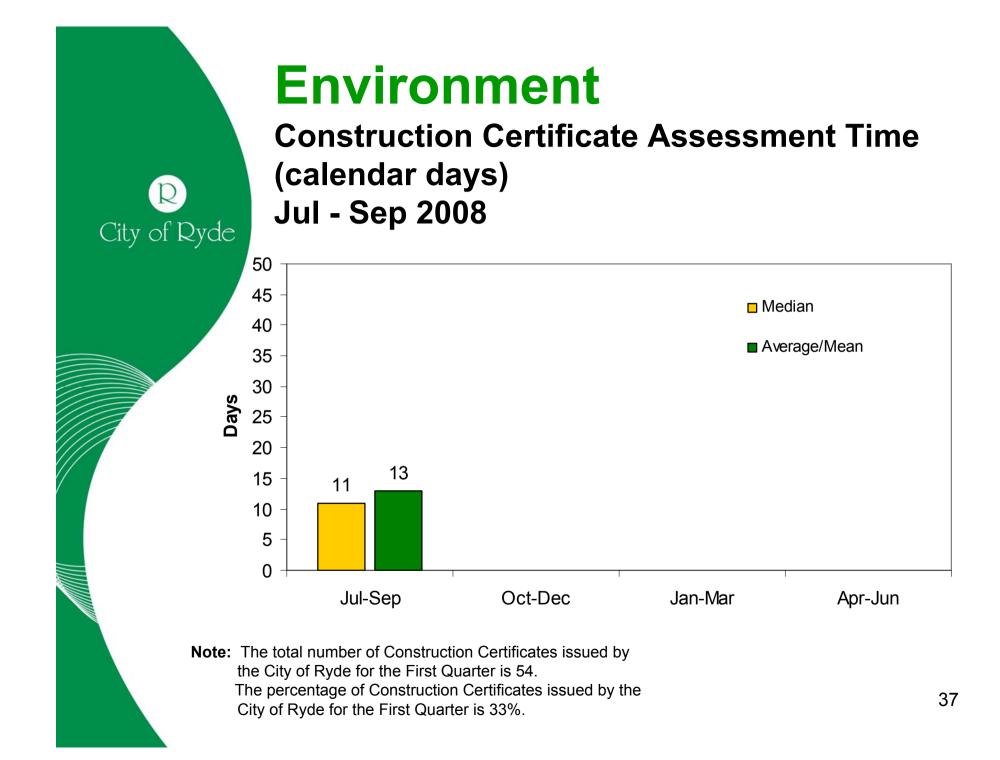
	No. of DA's	Assessment Time (Median)
Jul - Sep 08	275	30
Jul - Sep 07	350	22
Total 2006/2007	1265	35

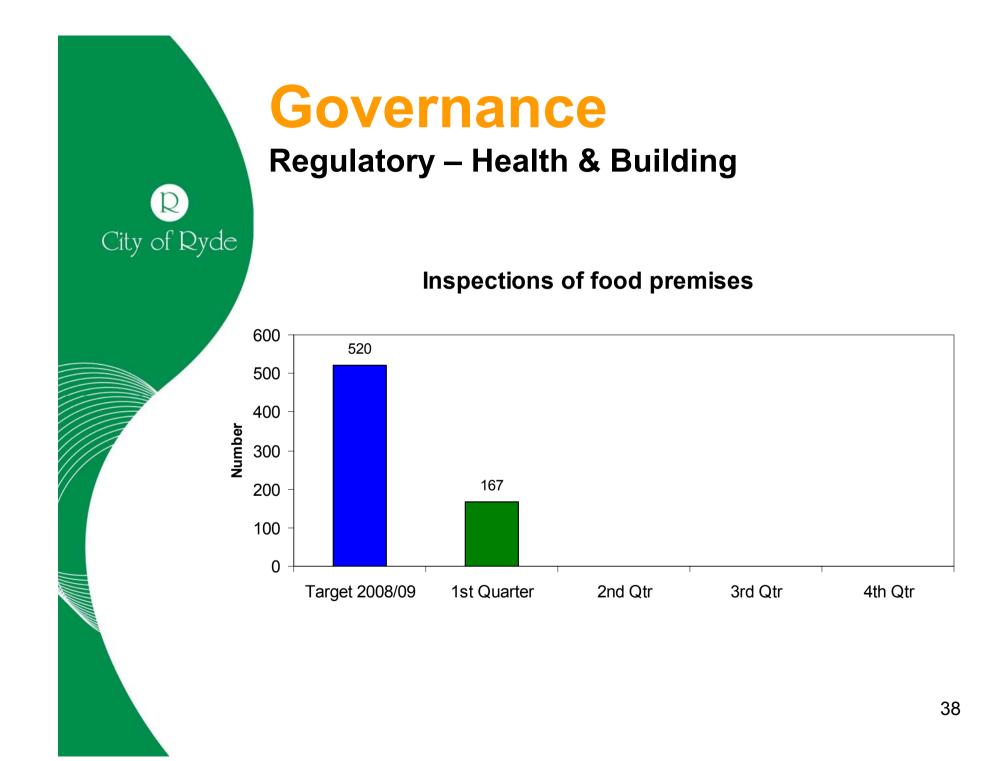


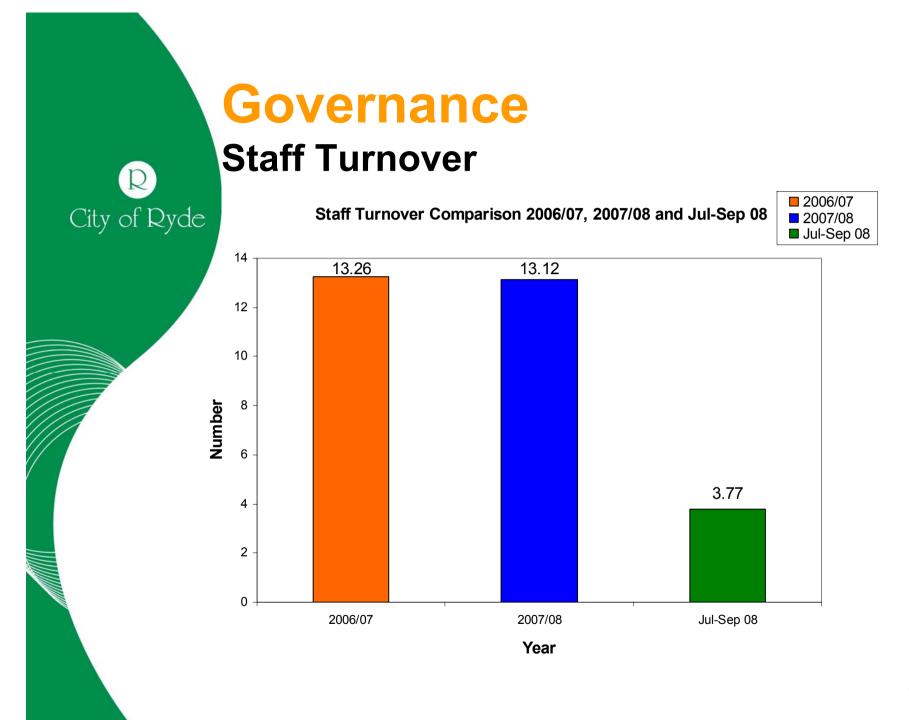


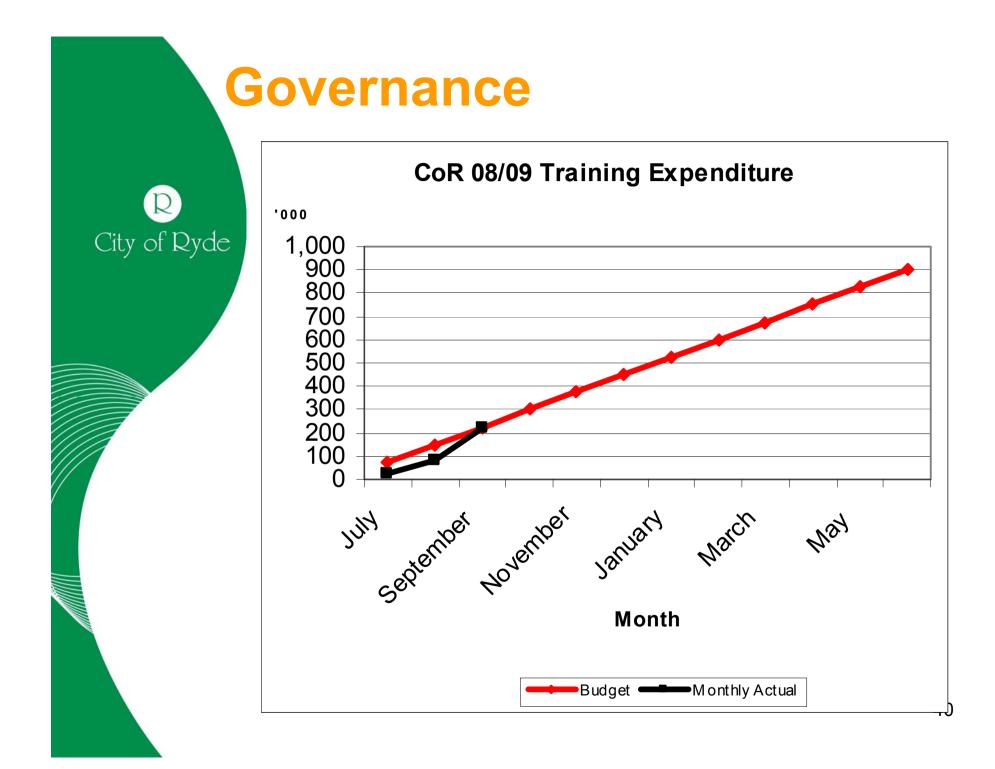
Note: Department of Local Government reporting framework has changed.

- * Net assessment times (working days only, less "stop the clock" times).
- * Includes Development Applications and Section 96 Applications.

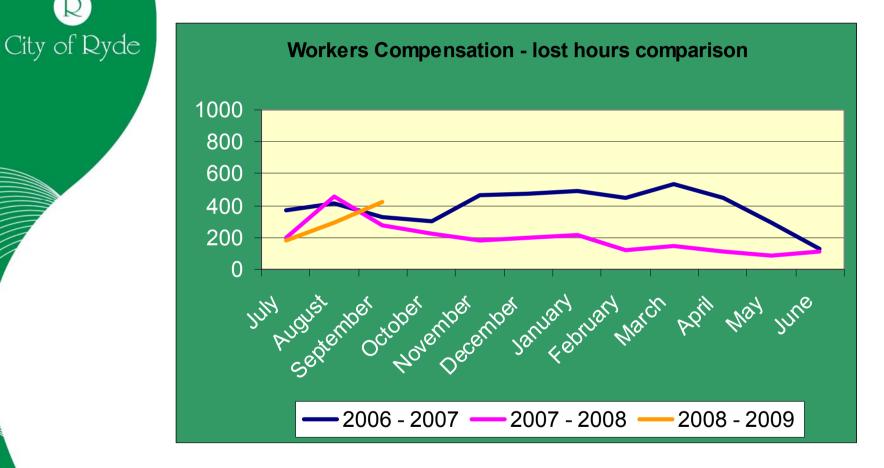




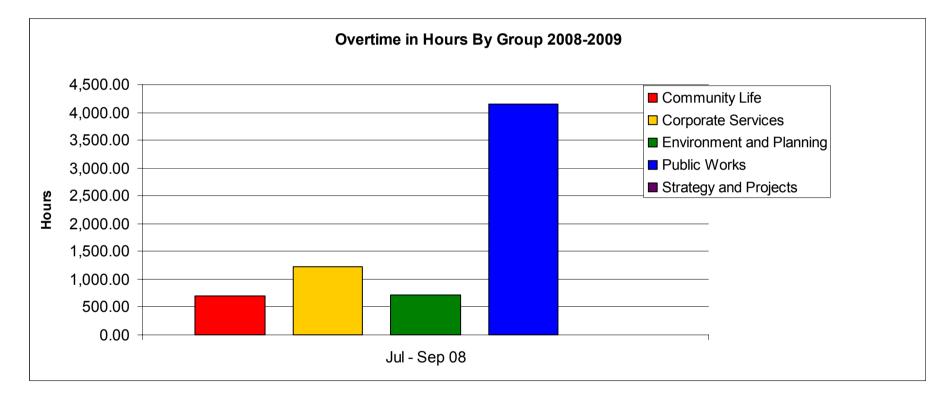




Workers Compensation Lost Hours Comparison







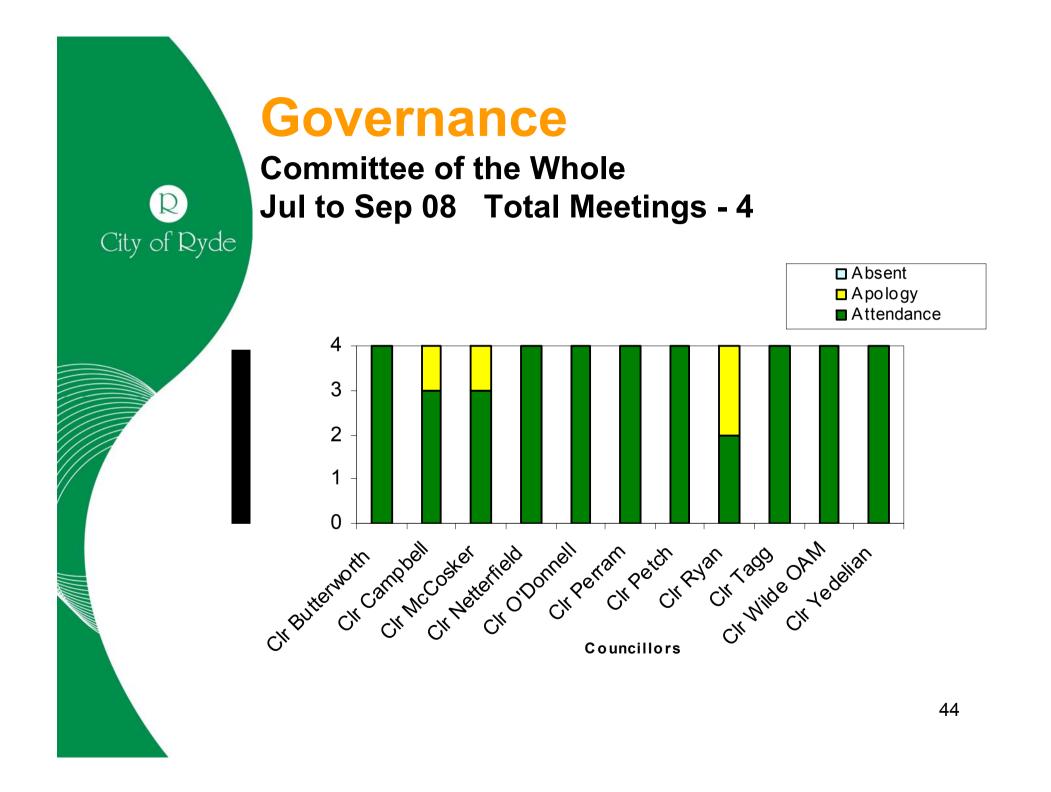
Note: Public Works increase was due to the onset of the busy parks maintenance season and also a number of capital works projects requiring work outside normal hours.

Customer Service

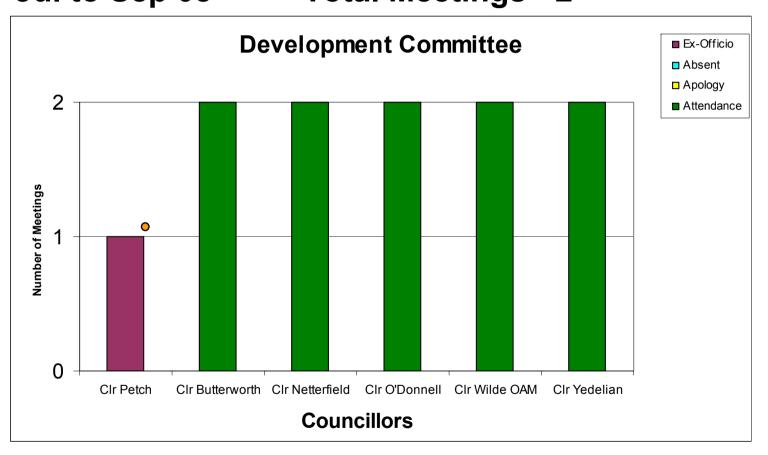
R

City of Ryde

MEASURE	Target 2008/09	1st Quarter
% of telephone calls resolved at first point of contact	85%	84%
All applications, certificates and payments processed on day of receipt		
	100%	100%



Development Committee Jul to Sep 08 Total Meetings - 2



Rotation between Committees

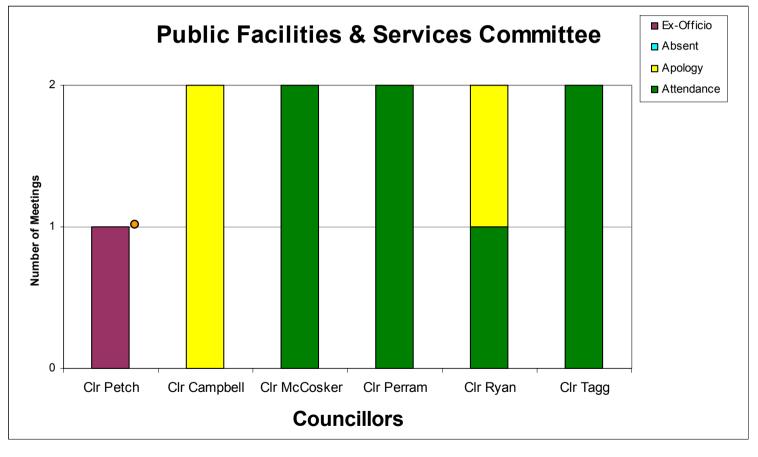
- Attended one meeting but not for

whole duration

City of Ryde

City of Ryde

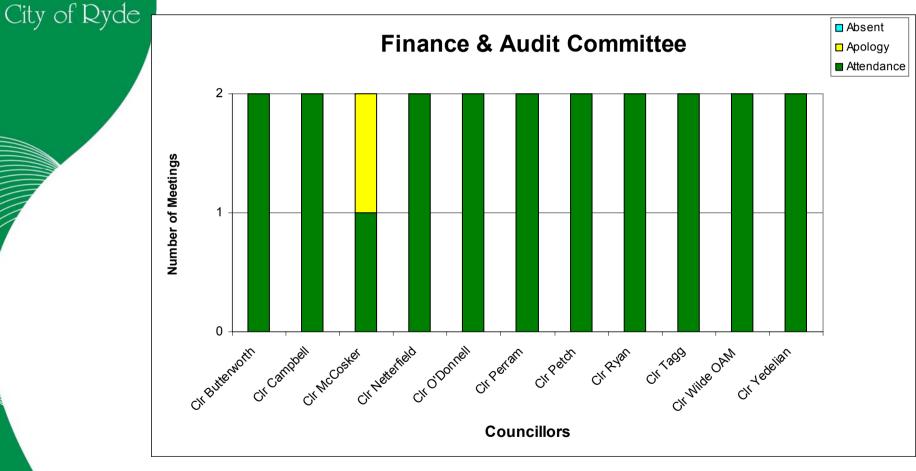
Public Facilities & Services Committee Jul to Sep 08 Total Meetings - 2

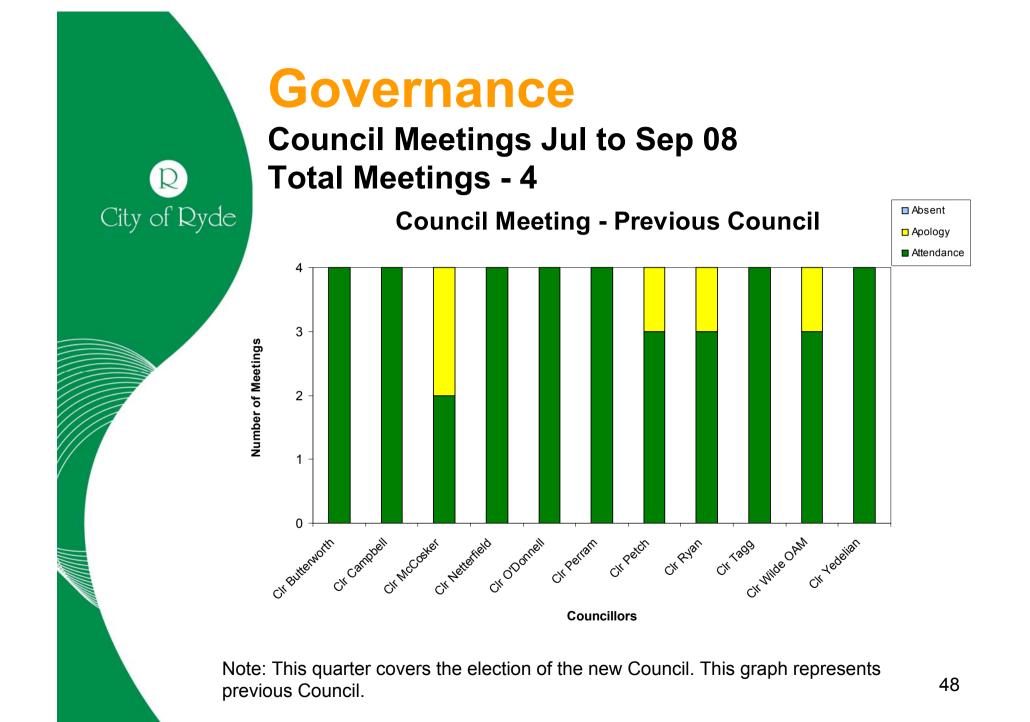


Rotation between Committees
Attended all meetings but not for

whole duration

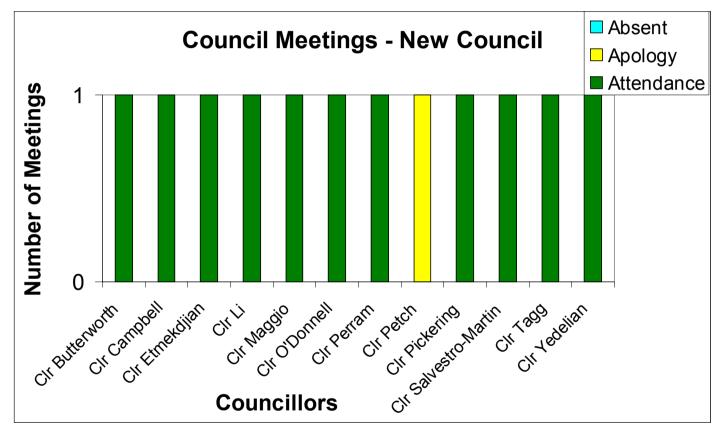
Finance & Audit Committee Jul to Sep 08 Total - 2





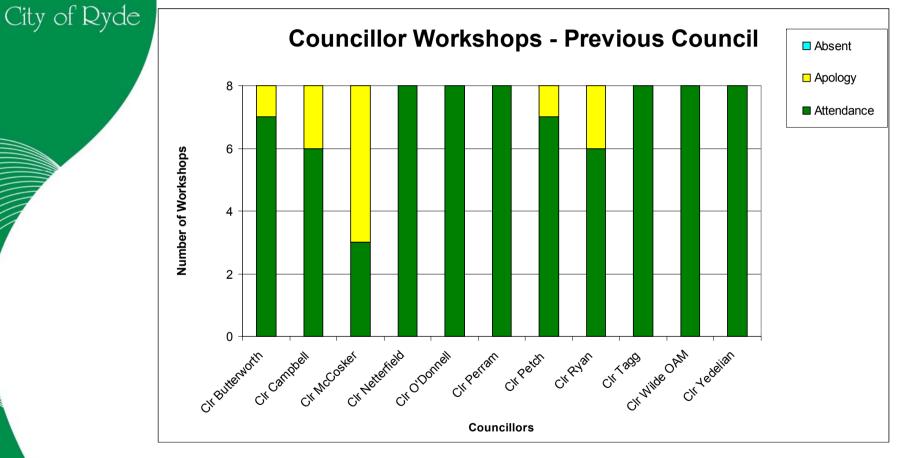
City of Ryde

Council Meetings Jul to Sep 08 Total Meetings - 1



Note: This quarter covers the election of the new Council. This graph represents new Council from 13 September 2008. 49

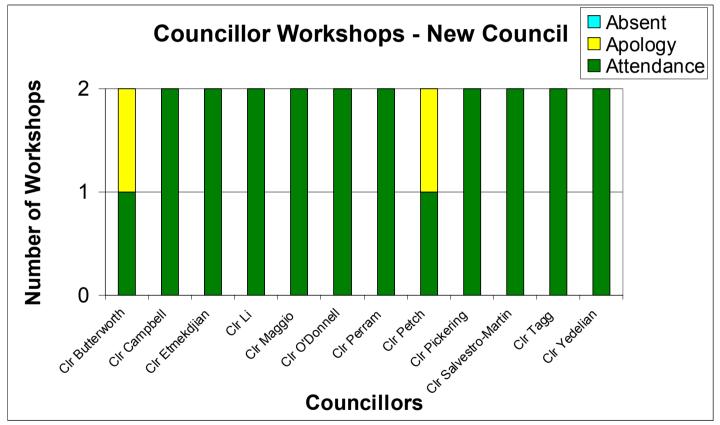
Councillor Workshops Jul to Sep 08 Total Workshops - 8



Note: This quarter covers the election of the new Council. This graphs represents the previous Council.

City of Ryde

Councillor Workshops Jul to Sep 08 Total Workshops - 2



Note: This quarter covers the election of the new Council. This graph represents new Council from 13 September 2008.