

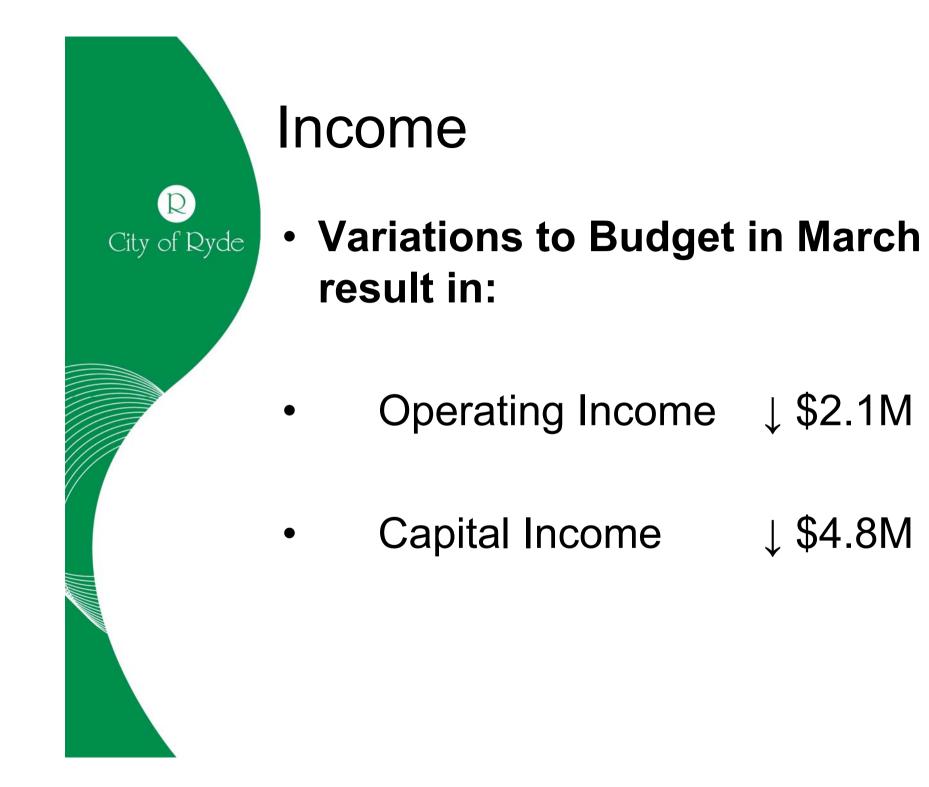
## Management Plan 08-12 Quarterly Report

## 3rd Quarter January - March 2009

Presentation 12 May 2009

# Summary

- Comprehensive Budget Review
  undertaken in the March Quarter
- Projected Operating Surplus \$2.8M
- Projected Closing Working Capital \$4.1M, Increase \$905K
- Record Capital Works Program \$36.2M as part of Council's action in the Global Financial crisis



### Income

- Major Variations Operating
- Ryde Aquatic Leisure Centre ↓ \$397K
  - Learn to Swim  $\downarrow$  \$223K
  - Facility Hire ↓ \$133K
    - (Economic downturn, weather conditions and market competition)
- Flood Plain Risk Management Grant Income  $\downarrow$  \$200K
  - Buffalo & Kitty's Creek
  - Parramatta River Catchments
    (DECC approval not received included in 2009/2010 Draft Budget)

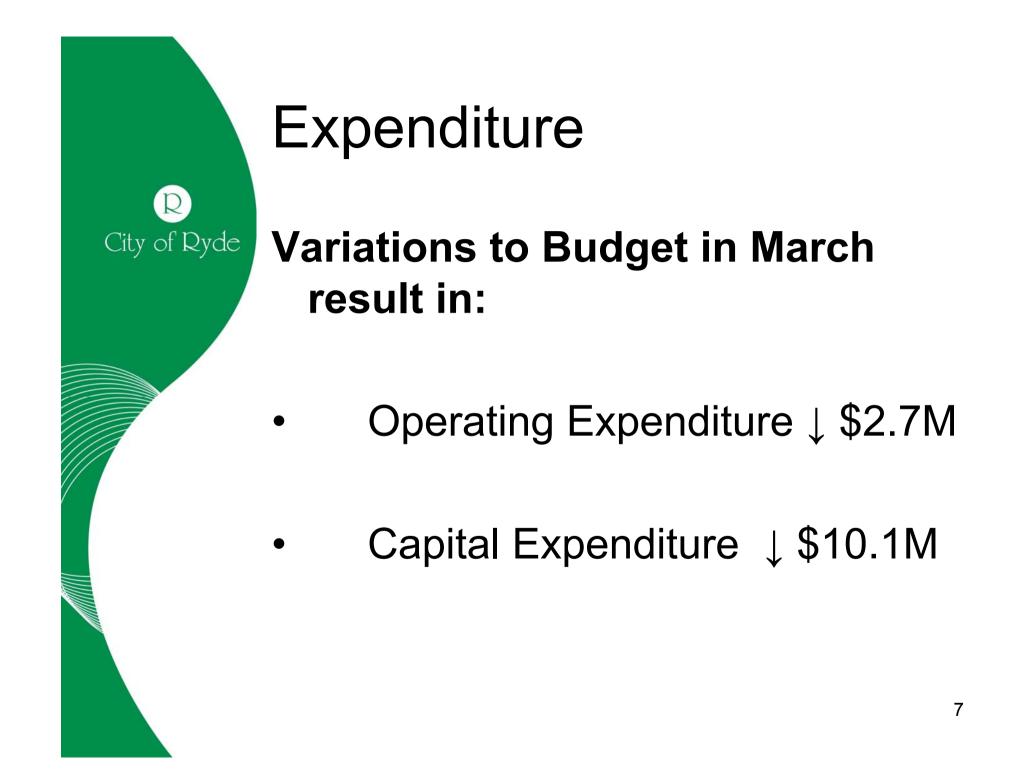
### Income

City of Ryde

- Environment & Planning Income ↓ \$734K
  - Development Application income  $\downarrow$  \$467K
  - Certificate Income ↓ \$60K
  - Enforcement Levy  $\downarrow$  \$70K
  - Principal Certifier  $\downarrow$  \$45K
- Interest on Investments ↓ \$910K
  - Official interest rates reduced by 4% since Sept 2008

### Income

- Major Variations Capital
- Section 94 Income ↓ \$5M to \$2.5M
  - Reflective of current economic conditions
  - \$474K received to 31 March 2009
  - Further review to be undertaken 30 June 2009



City of Ryde

- Ryde Aquatic Leisure Centre ↓ \$243K
- Parks ↓ \$305K
  - Building Maintenance ↓ \$100K
  - Works Brush Farm Park (\$45K) and Field of Mars (\$52K) deferred, pending approval of Plans of Management
- Roads Maintenance  $\downarrow$  \$150K

City of Ryde

- Flood Plain Risk Management ↓ \$300K
  - Buffalo & Kitty's Creek
  - Parramatta River Catchments
    - (DECC approval not received included in 2009/2010 Draft Budget)
- Waste Budget ↓ \$269K

City of Ryde

- Environment  $\downarrow$  \$226K
- Regulation ↓ \$117K
- Urban Planning  $\downarrow$  \$ 431K
- Insurance Premiums ↓ \$300K

**Major Variations – Capital** 

Parks ↓ \$1M

- Tree Planting ↓ \$123K
- Brush Farm & Lambert Parks (\$74K) and Field of Mars (\$80K) works deferred awaiting approval of Plans of Management
- Eastwood Park will require an additional \$198K this financial year. The 2009/2010 Draft Budget for this project will be reduced down to \$702K.

**Major Variations – Capital** 

• RALC ↓ \$391K

- Community/Function Mezzanine Room (\$300K) not proceeding.
- Buildings & Property  $\downarrow$  \$340K
  - Property Acquisitions Property acquisition
    91 Wharf Road \$961K (Funded by Investment Property Reserve)
  - Integrated Traffic Solution ↓ \$550K. Property acquisition at Blaxland Road \$1.45M (Funded by Investment Property Reserve)
  - Ryde Civic Precinct Design  $\downarrow$  \$200K

**Major Variations – Capital** 

Access ↓ \$428K.

- 4 new bus shelters to be installed at Macquarie Park Railway Stations (\$127K) funded by TIDC
- Net savings across Access Program \$555K (4%)
- Catchments & Assets  $\downarrow$  \$805K
  - Flood prone property acquisitions ↓ \$660K (Funded by S94 Contributions)
- Waste & Fleet ↑ \$195K
  - Waste & Recycling Stations to be installed at Eastwood Town Centre

Parks

Project	Carry Over		
Description		Reserves	Total
North Ryde Oval Rehabilitation, Playground, Amenities & Pass	0	430,000	430,000
Kissing Point & Benelong Parks (POT p.63)	0	700,000	700,000
Buffalo Creek Trail (POT p.59 & 63)	0	581,000	581,000
Shrimptions Creek Trail (POT p.59 & 63)		300,000	300,000
Total Parks	0	2,011,000	2,011,000

RALC

Project	Carry Over	Carry Over	
Description	General	Reserves	Total
RALC Air Handling Units (Leisure Pool)	0	497,000	497,000
RALC Hot Water Units	0	23,636	23,636
RALC Water Treatment Equipment	0	44,000	44,000
Total RALC	0	564,636	564,636

Access

Project	Carry Over		
Description	General	Reserves	Total
Railway Parade (May Street - Rowe Street)	83,200	0	83,200
Railway Road (Constitution Road - Underdale Lane)	95,000	0	95,000
West Parade & Railway Parade Pedestrian Facilities	0	45,000	45,000
West Parade/Hillview Road Roundabout	0	85,000	85,000
Eastwood Town Centre	0	373,900	373,900
Gladesville Town Centre	0	420,000	420,000
Macquarie Park - Public Domain	0	538,000	538,000
Meadowbank Public Domain & Intersection (Railway Parade)	0	700,000	700,000
Bowden Street Lighting - Multifunction Poles	0	339,500	339,500
New Gateway Signage (at 8 City Entries)	0	290,000	290,000
Darvall Road Slippage	200,000	0	200,000
Total Access	378,200	2,791,400	3,169,600

#### Catchments & Assets

Project	Carry Over	Carry Over	
Description	General	Reserves	Total
Buffalo Creek - Restoration/Remediation	160,000	40,000	200,000
Santa Rosa Park - Shrimptons Creek Remedition	0	175,000	175,000
Water Reuse in Meadowbank Park (Meadowbank Park Upgrade)	0	300,000	300,000
Buffalo Creek (SQID)	0	320,000	320,000
Looking Glass Bay (SQID)	0	135,000	135,000
Total Catchments & Assets	160,000	970,000	1,130,000

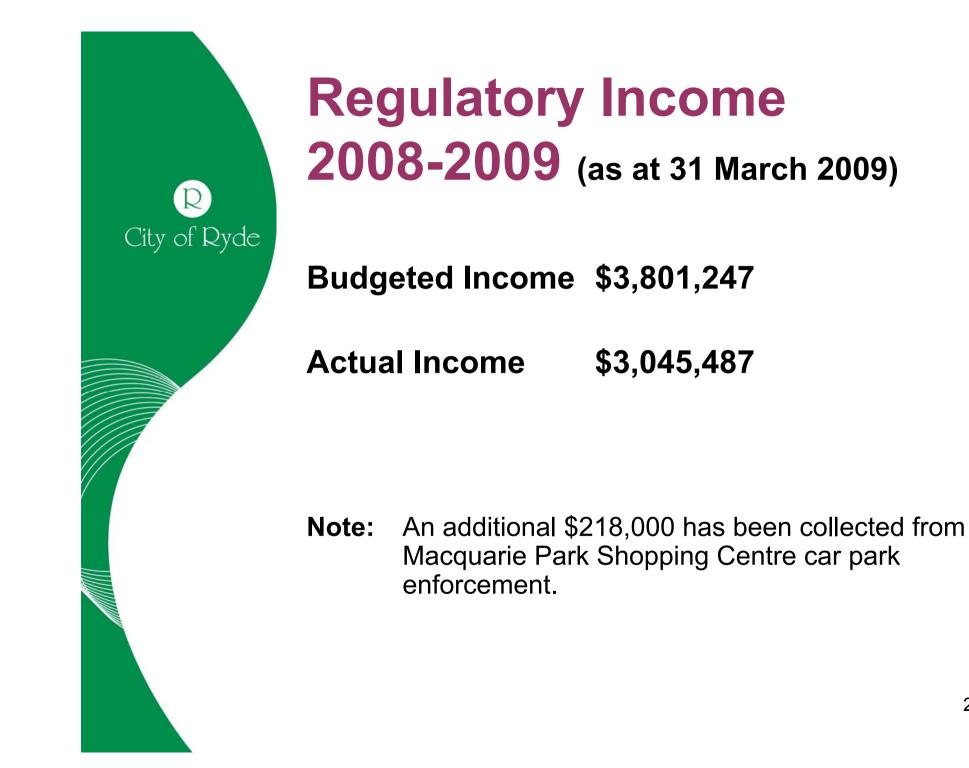
City of Ryde

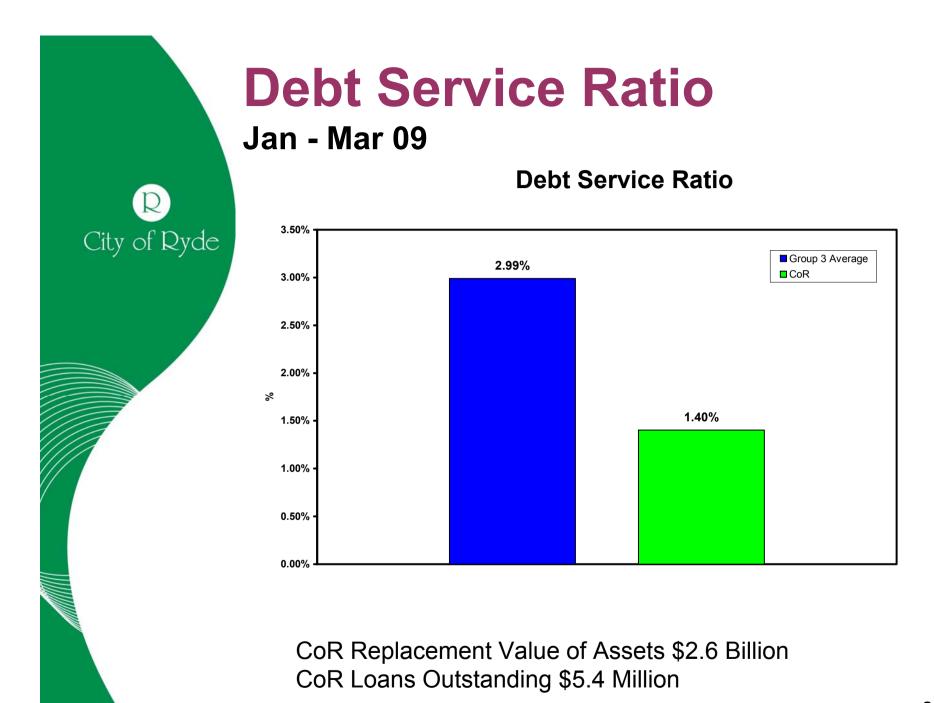
#### Federal Government Community Infrastructure Funding Program

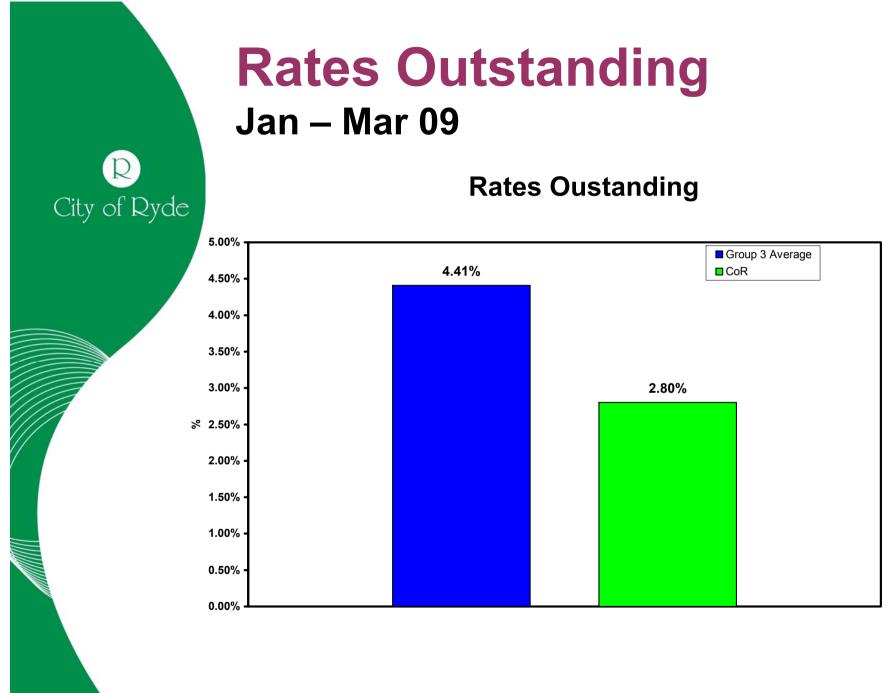
Council has been informed of the approval of \$3.5M grant for a new sporting facility a ELS Park.



# KEY FINANCIAL INDICATORS

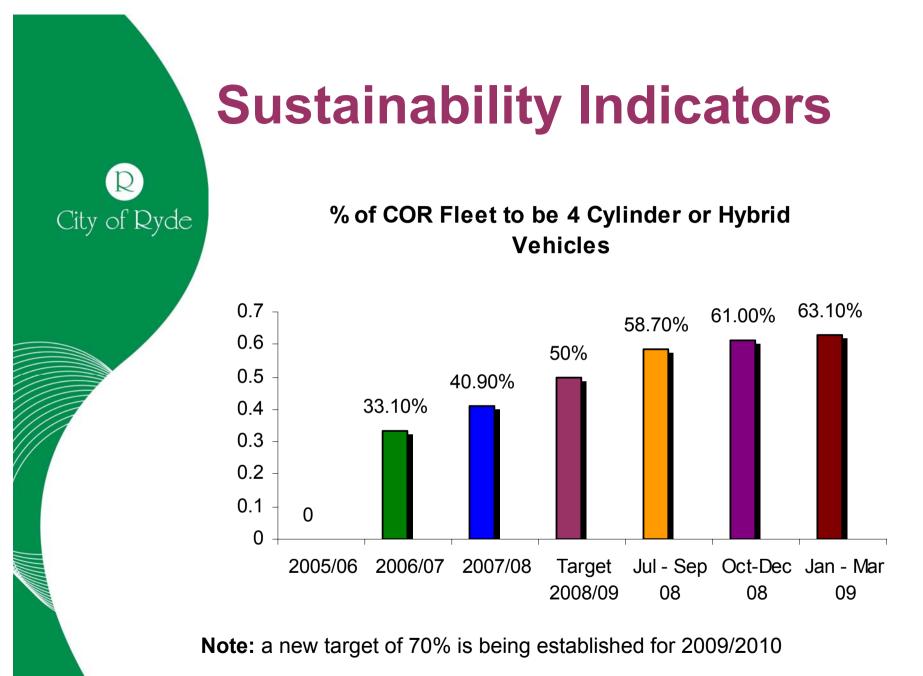






### **Capital Expenditure**

	Approved	March Revised	YTD	YTD	YTD
	Budget	Budget	Budget	Actuals	Variance
Access	14,869,821	11,122,449	9,044,087	5,857,081	(3,187,006)
Buildings & Property	6,044,450	5,704,700	4,729,700	4,073,751	(655,949)
Catchments & Assets	5,706,000	3,633,550	2,743,940	2,542,324	(201,616)
Parks	11,204,855	7,996,000	6,018,694	5,467,132	(551,562)
Ryde Aquatic Leisure Centre	1,497,586	541,642	254,892	79,901	(174,991)
Total Infrastructure Assets	39,322,712	28,998,341	22,791,313	18,020,189	(4,771,124)
Waste & Fleet	4,278,000	4,473,000	3,188,935	3,276,720	87,785
Information Management	2,274,800	2,274,800	2,018,299	1,796,155	(222,144)
Finance	0	0	0	4,272	4,272
Library Services	406,500	406,500	271,500	260,914	(10,586)
Community Relations & Events	0	0	0	5,675	5,675
Environment & Planning	33,000	27,000	17,441	17,441	(0)
TOTAL CAPITAL EXPENDITURE	46,315,012	36,179,641	28,287,488	23,381,367	(4,906,121) 23

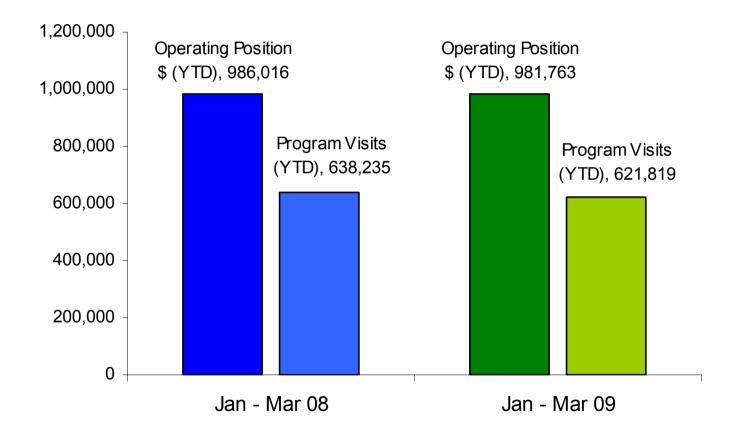


### **Planning Documents** Out for Consultation/Approval this Quarter

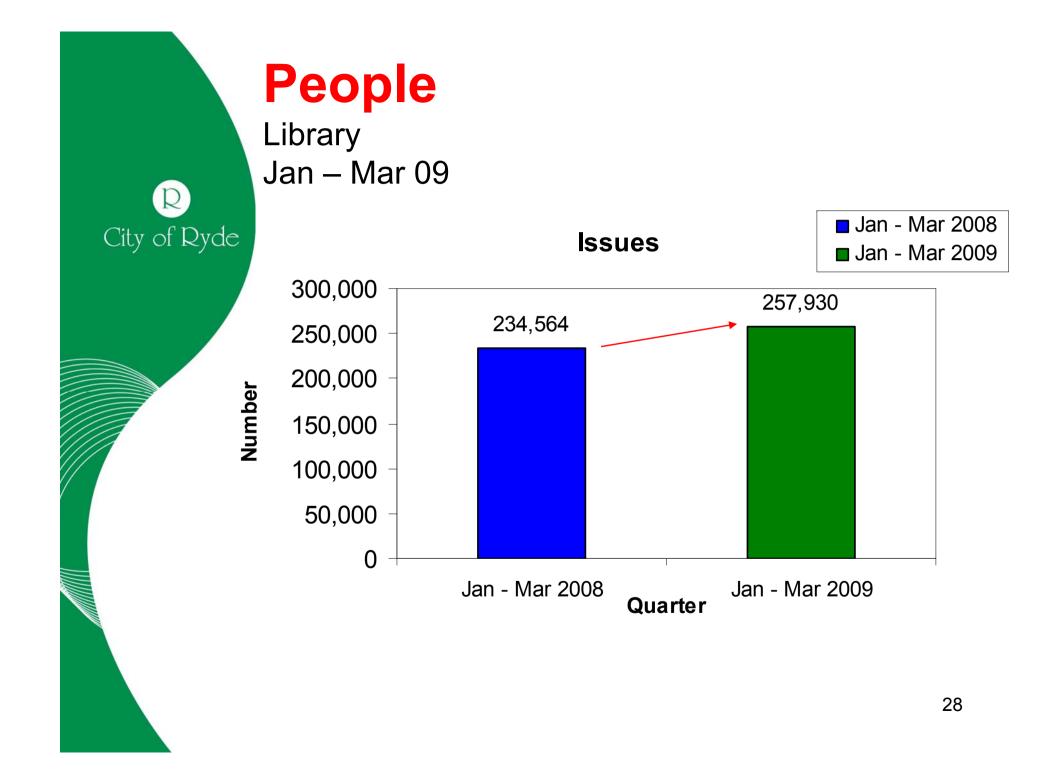
- Draft Local Environmental Plan 2008 City Wide LEP
- Draft Development Control Plan 2008 City Wide DCP
- Draft Local Environmental Plan 2008 Gladesville Town Centre and Victoria Road Corridor
- Draft Development Control Plan 2008 Gladesville Town Centre and Victoria Road Corridor

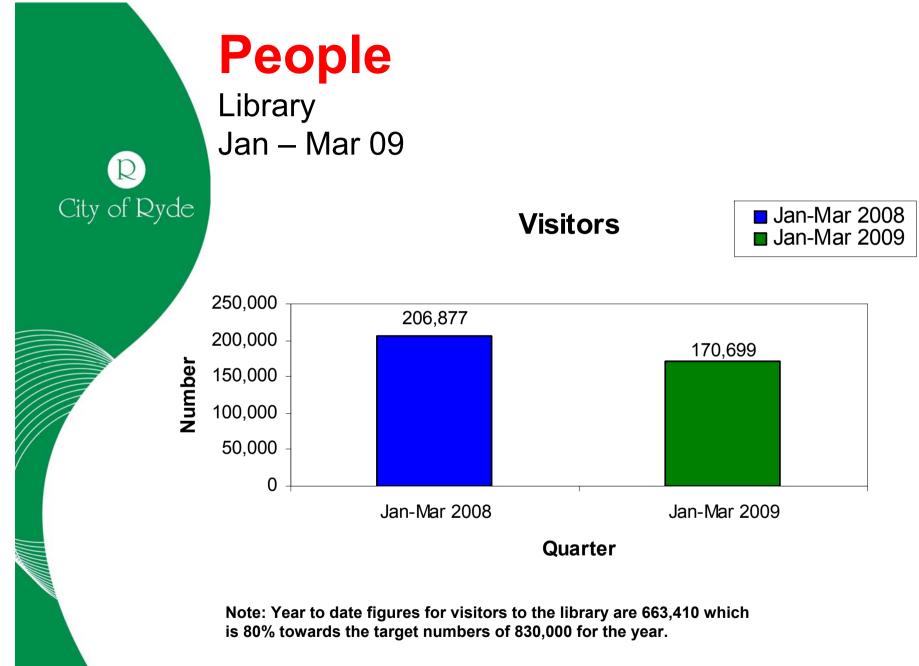


### **People** Ryde Aquatic Leisure Centre Jan – Mar 09



Swim school enrolments 5% lower than same time last year Attendance numbers approx 3% lower than same time last year





### Assets

City of Ryde

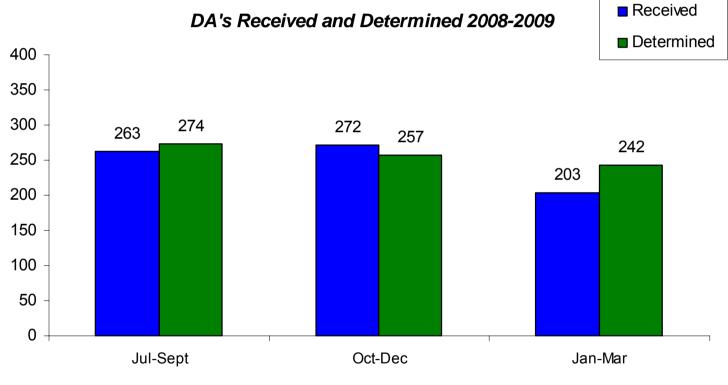
**Capital Works Program** Jan – Mar 09

	Target 2008/09	1st Qtr	2nd Qtr	3rd Qtr
% of Capital Works Program commenced	100%	63%	92%	100%
% of works completed by value	90%	18%	42.5%	74%



City of Ryde

Number

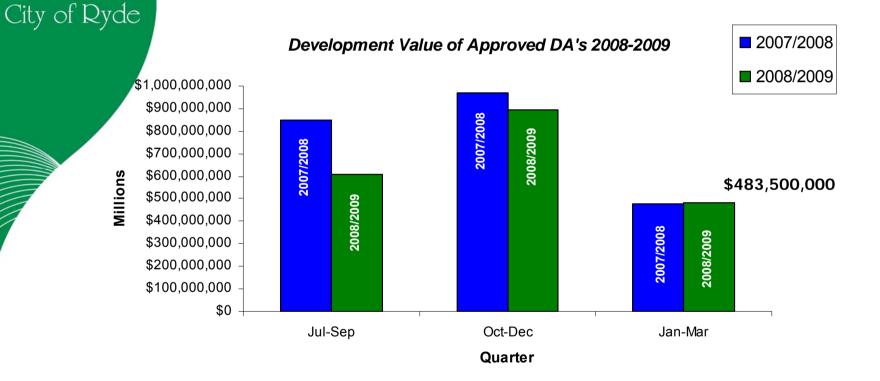


Quarter

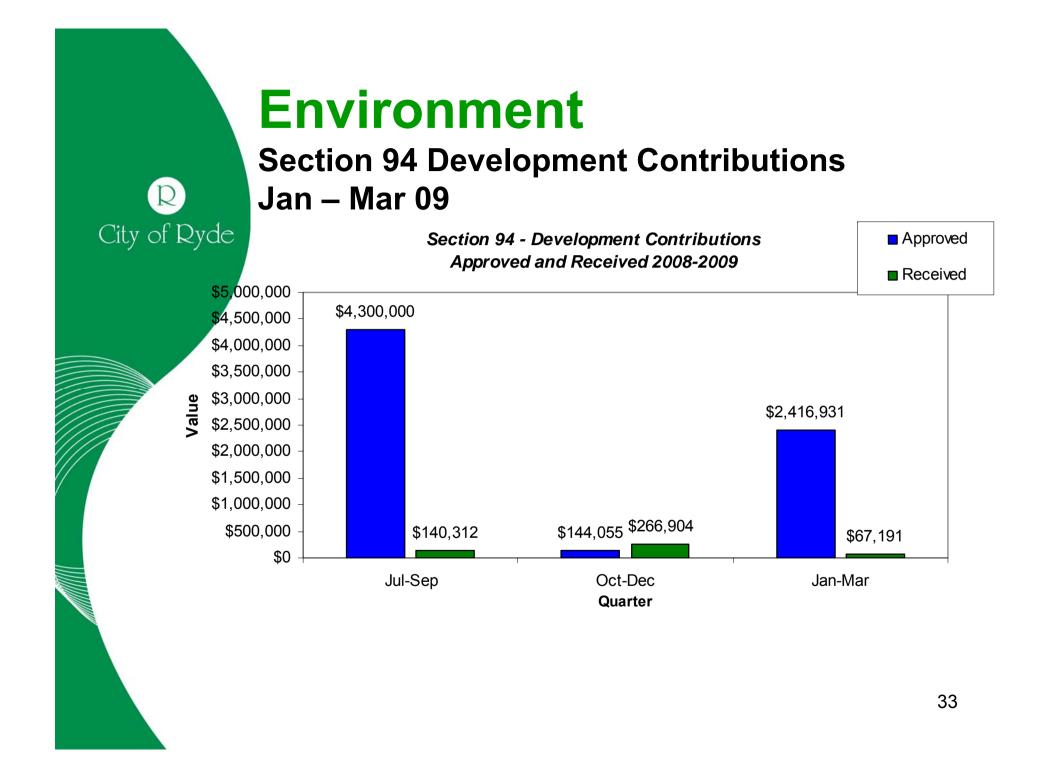
Note: Includes Development Applications and Section 96 Applications

## Environment

#### **Development Value of Approved DA's**



Note: Includes Development Applications and Section 96 Applications



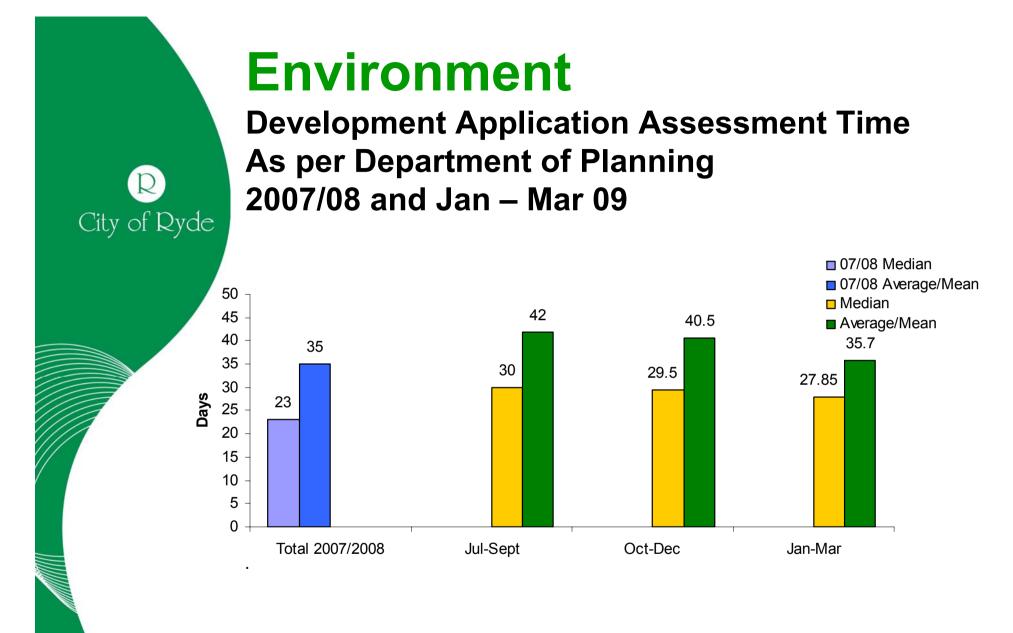
### Environment

City of Ryde

**Development Application Assessment Time** 

	No. of DA's	Assessment Time (Median)
Jan – Mar 09	242	27
Jan – Mar 08	287	25
Total 2007/2008	1218	23
Total 2006/2007	1265	35

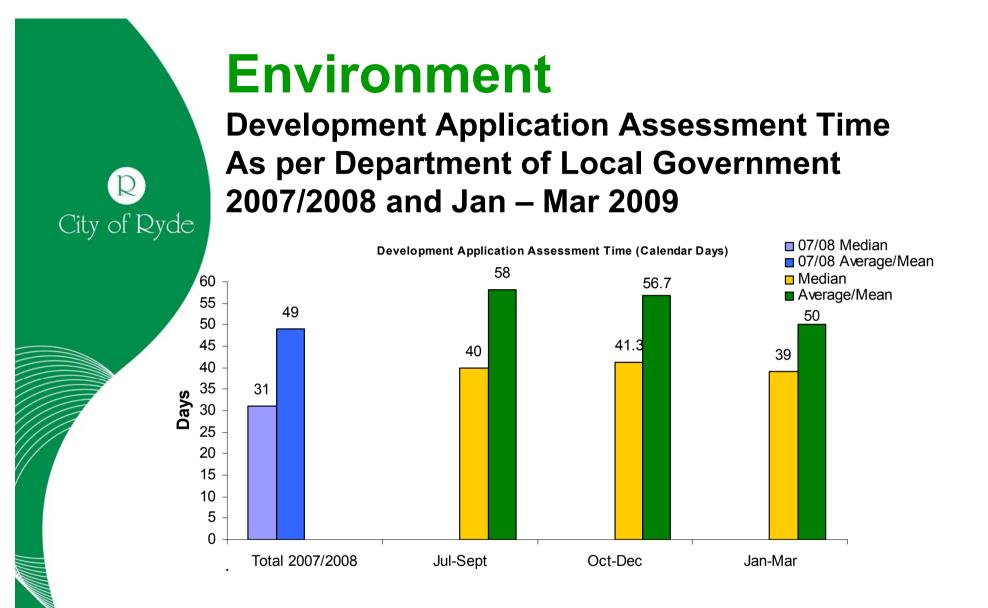
34



Note: Department of Planning criteria to establish DA assessment time has changed.

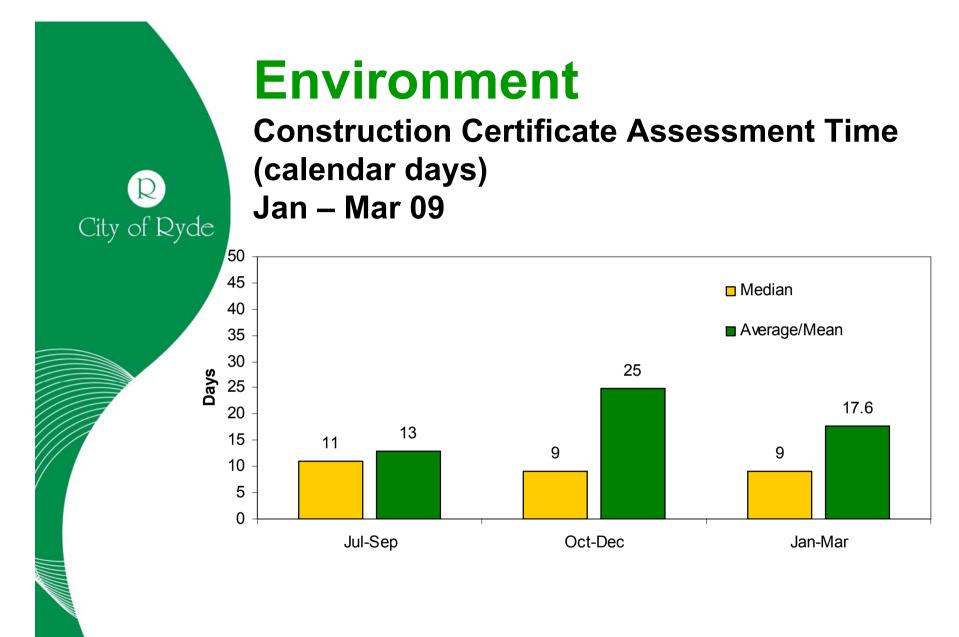
\* Net assessment times (working days only, less "stop the clock" times).

\* Includes Development Applications and Section 96 Applications.

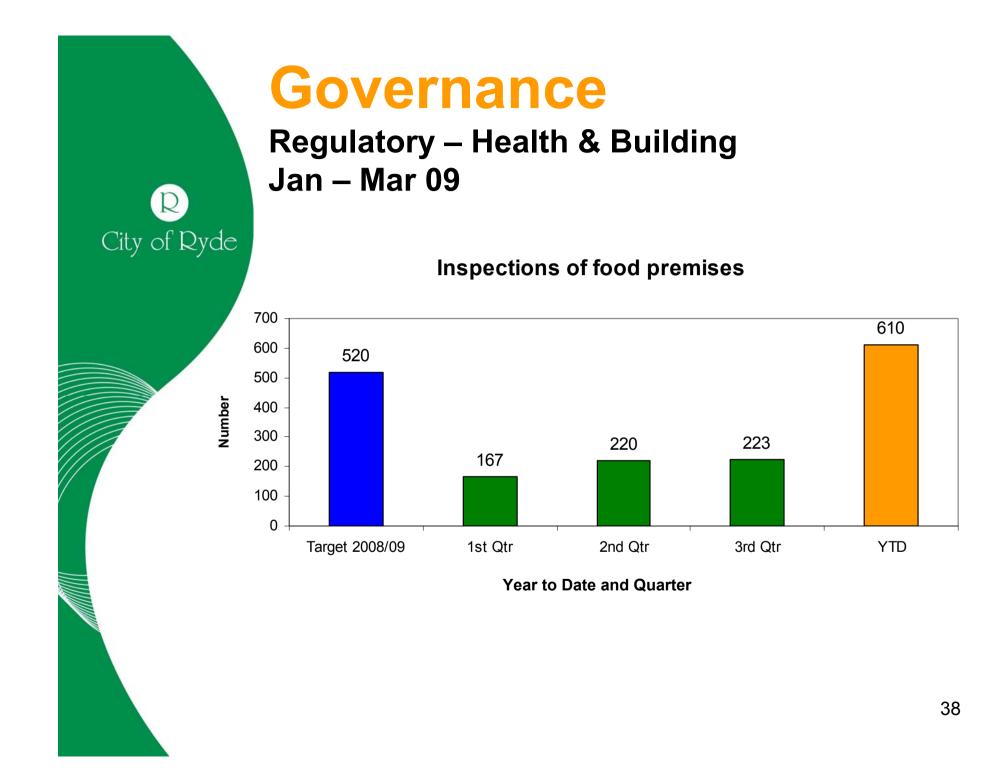


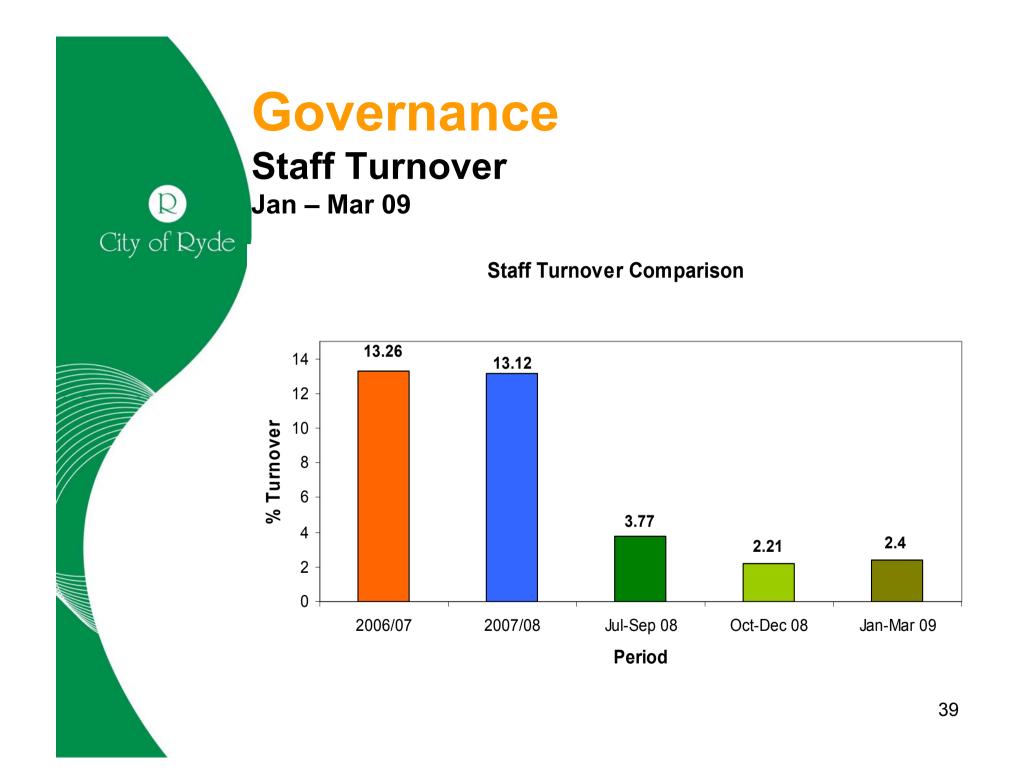
Note: Department of Local Government reporting framework has changed.

- \* Net assessment times (working days only, less "stop the clock" times).
- \* Includes Development Applications and Section 96 Applications.



**Note:** The total number of Construction Certificates issued by the City of Ryde for the Third Quarter is 21. The percentage of Construction Certificates issued by the City of Ryde for the Third Quarter is 26%.

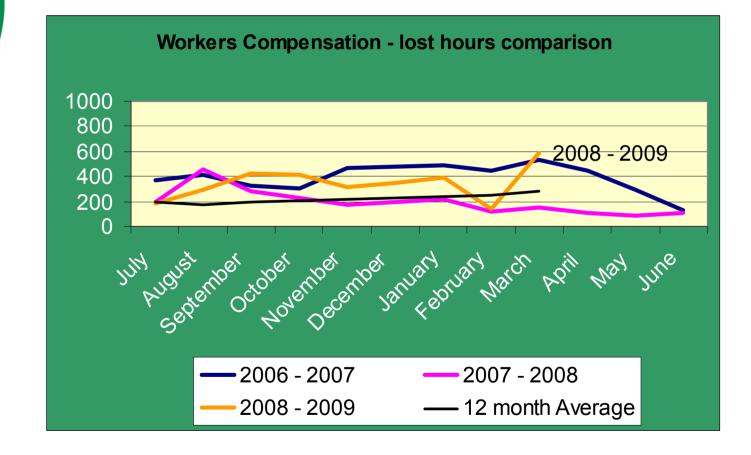






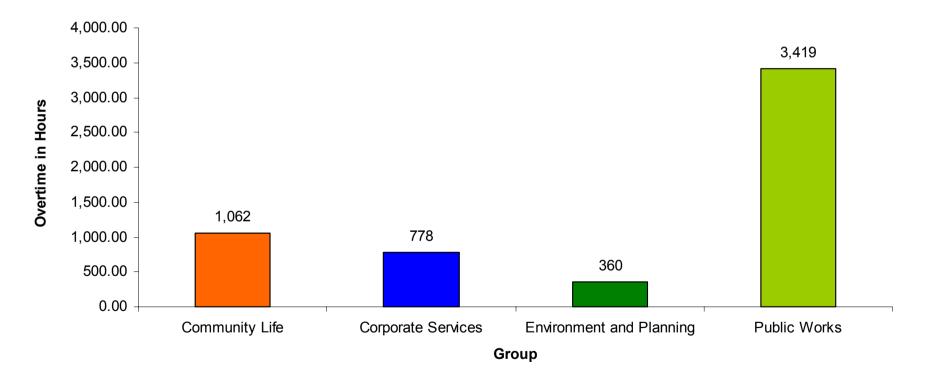
City of Ryde

#### **Workers Compensation Lost Hours Comparison**



### **Governance** Overtime

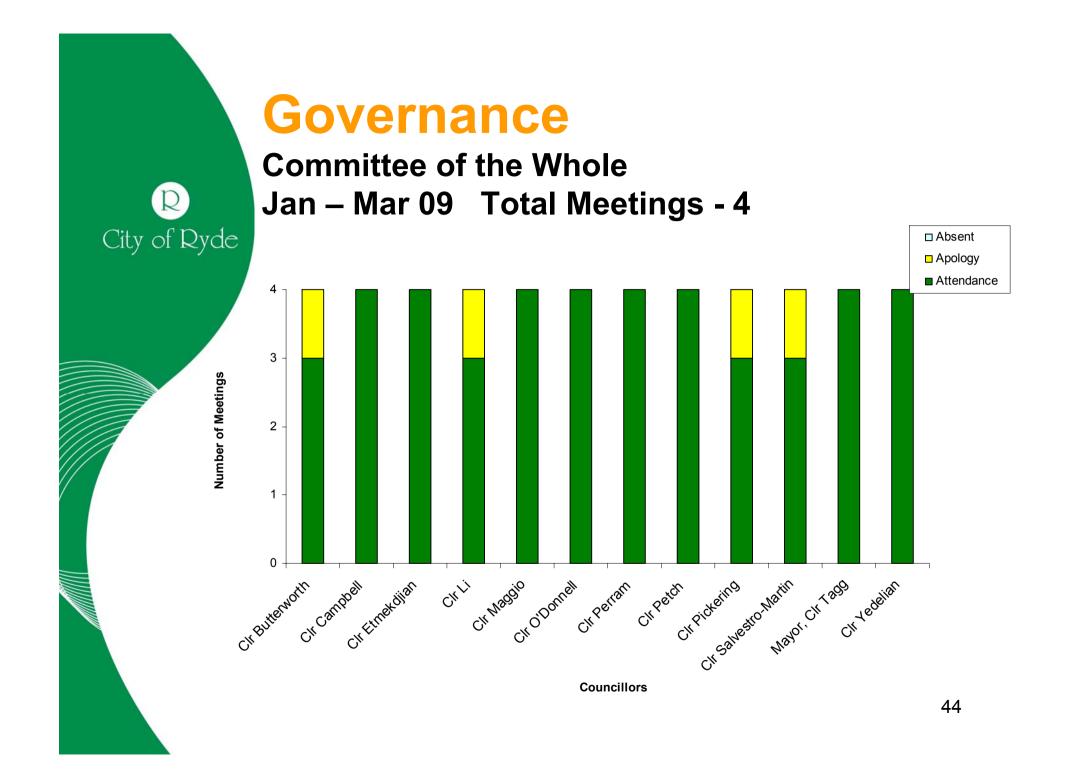
Overtime in Hours By Group Jan-Mar 09

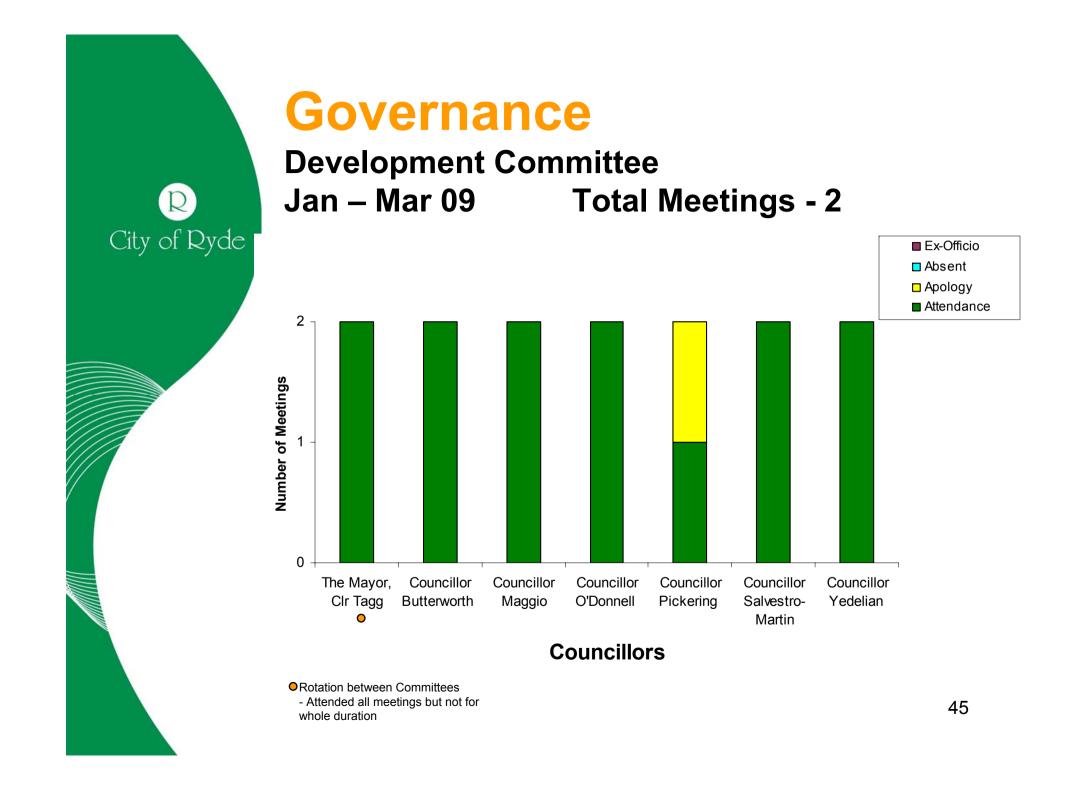


### **Customer Service**



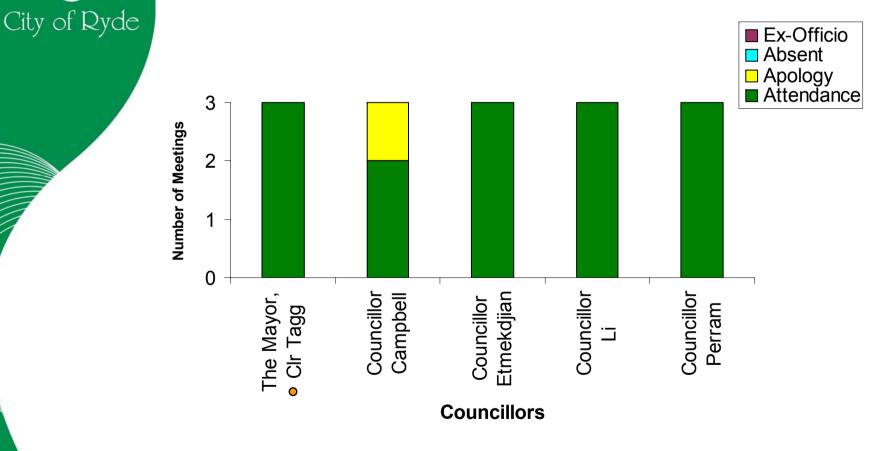
MEASURE	Target 2008/09	1 <sup>st</sup> Quarter	2 <sup>nd</sup> Quarter	3rd Quarter
% of telephone calls resolved at first point of contact	85%	84%	81%	83%
All applications, certificates and payments processed on day of receipt	100%	100%	100%	100%







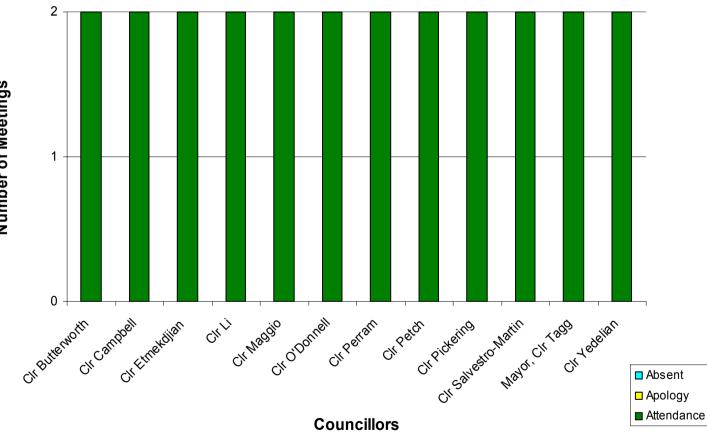
Public Facilities & Services Committee Jan – Mar 09 Total Meetings - 3



 Rotation between Committees
 Attended all meetings but not for whole duration

46

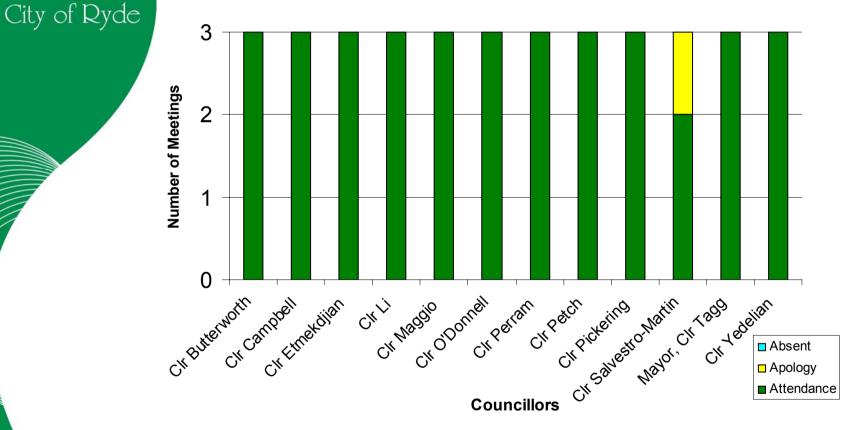
Finance & Audit Committee Jan – Mar 09 Total - 2



Number of Meetings

City of Ryde

Council Meetings Jan – Mar 09 Total Meetings - 3



City of Ryde

Councillor Workshops Jan – Mar 09 Total Workshops - 7

