

Management Plan 08-12 Quarterly Report

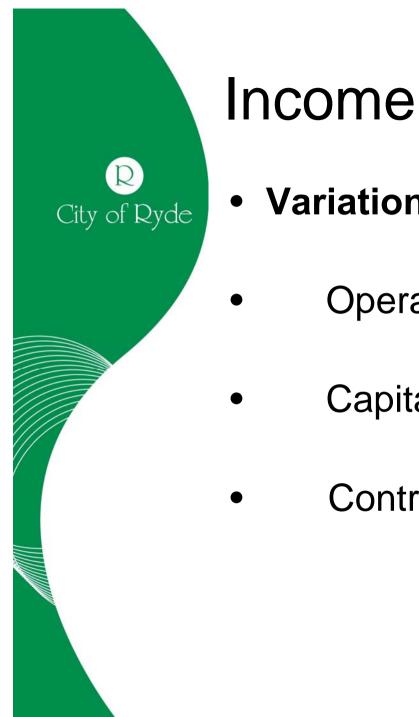
4th Quarter April - June 2009

Presentation 25 August 2009

Summary

City of Ryde

- Projected Operating Surplus \$58M
- Projected Closing Working Capital \$4.1M
- Record Capital Expenditure Program \$35.6M



• Variations in Budget to June result in:

- Contributed Assets 1 \$57.9M

Income

City of Ryde

• Major Variations – Operating

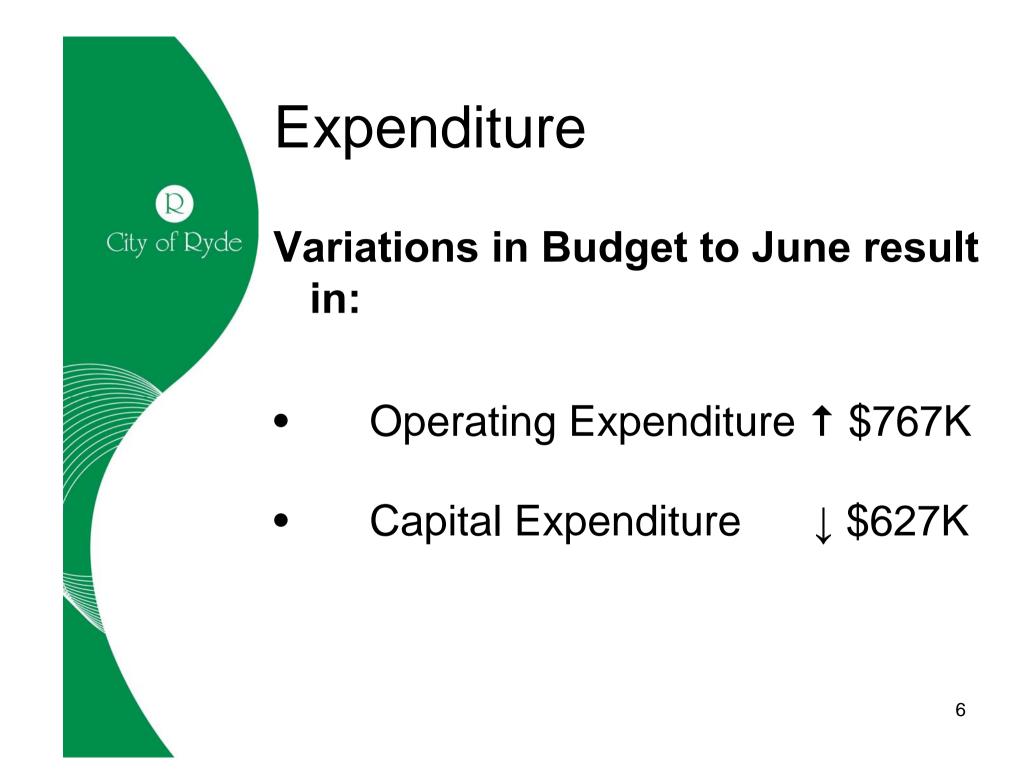
- Ryde Aquatic Leisure Centre ↓\$220K
- Development related fees
 ↓ \$194K
- Additional Grants & Contributions
 1 \$75K
 - \$20K Tussock Paspalum project
 - \$25K Booth Reserve
 - \$26K NSW Rural Fire Service Upgrade of gates on firetrails
 - \$14K Dept of Lands 50% contribution to Plan of Management Ryde Riverside Reserve

Income

City of Ryde

Major Variations – Capital

- Section 94 & VPA Income ↓ \$1.79M
 - Reflective of current economic conditions
- Capital Grants & Contributions
 1.86M
 - ELS Hall sporting facility
 - RTA roads to recovery grants
 - Ryde Parramatta River Walk
 - Buffalo Creek Restoration (DECC)
 - Ryde Park



Expenditure

City of Ryde

Major Variations – Operating

† \$767K

- State Government Charges
 (lighting, power, water, waste tax)
- Governance Information Systems

 (transition costs to new information and telecommunications
 - (transition costs to new information and telecommunications systems and ongoing requirements for compliance with state Government Planning legislation)
- Assets Increased Service Delivery Costs
 1 \$250K
 - (Additional service delivery costs including Town Centre garbage pick –up and street cleaning, road maintenance, graffiti removal, toilet block cleaning, and additional cleaning / unblocking of pipes and pits following wet weather / storms February/March 2009.)

Proposed Capital Expenditure Carry Overs of \$464K

Parks

City of Ryde

Project Description	Carry Over General	Carry Over Reserves	Total
951 - Parks			
Passive/Unstructured Open Space			
Eastwood Park	0	(22,106)	(22,106)
Ryde Park	0	101,347	101,347
Total - Parks	0	79,241	79,241

Proposed Capital Expenditure Carry Overs

Access

City of Ryde	Project Description	Carry Over General	Carry Over Reserves	Total
	943 - Access			
	Road Rehabilitation/Reconstruction			
	Ida Street (Walker Street - Mitchell Street)	149,729	0	149,729
	Town Centre Upgrades			
	Eastwood Town Centre	0	(71,131)	(71,131)
	Gladesville Town Centre	0	(29,021)	(29,021)
	Macquarie Park - Public Domain	0	46,234	46,234
	Mid-Way Shopping Centre	0	173,173	173,173
	Meadowbank Public Domain & Intersection (Railway Parade)	0	(144,164)	(144,164)
	Traffic Facilities Construction		、 · · /	、 · · /
	Thompson Street (Higginbotham Road/Monash Road) Roundabout	0	92,810	92,810
	Total - Access	149,729	67,902	217,631

Proposed Capital Expenditure Carry Overs

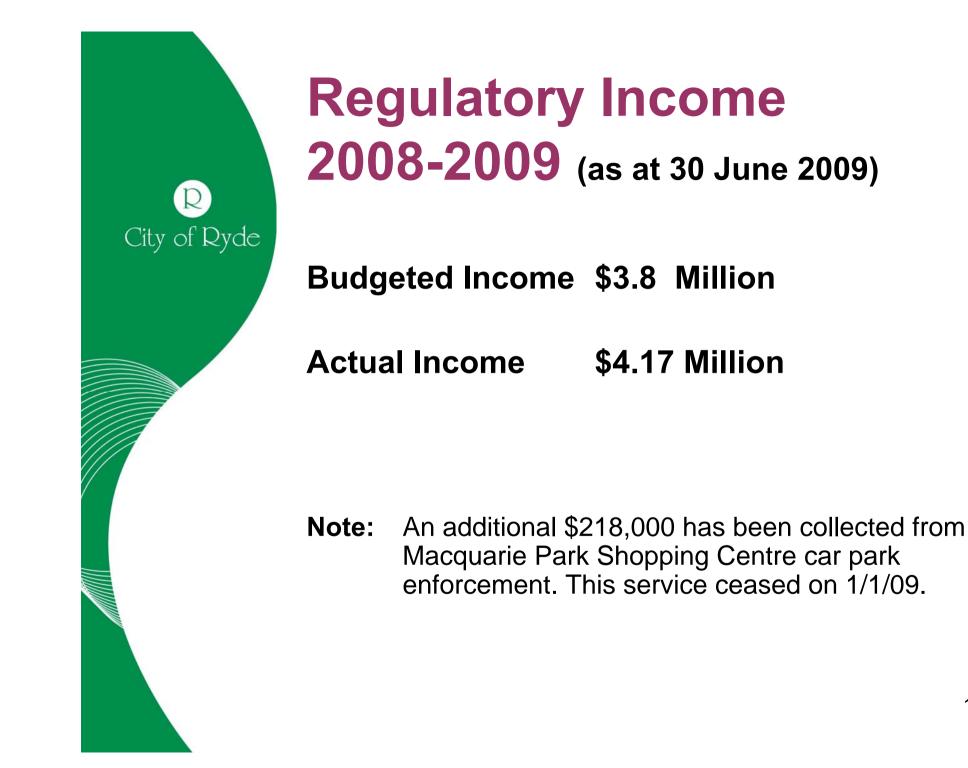
Catchments & Assets

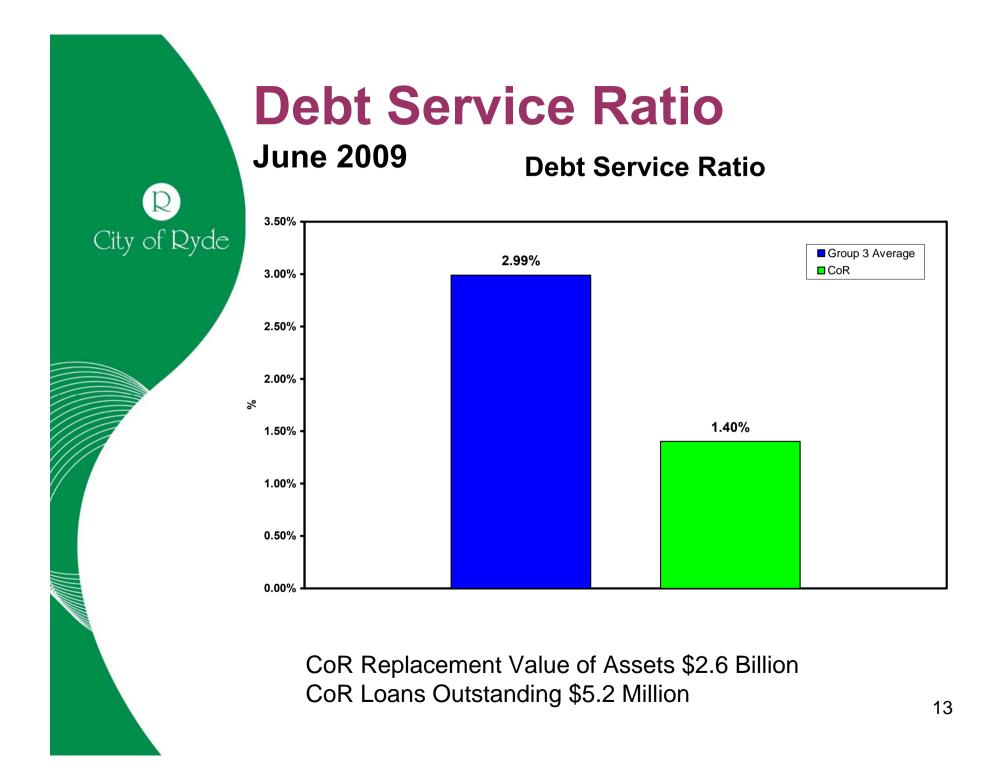
City of Ryde

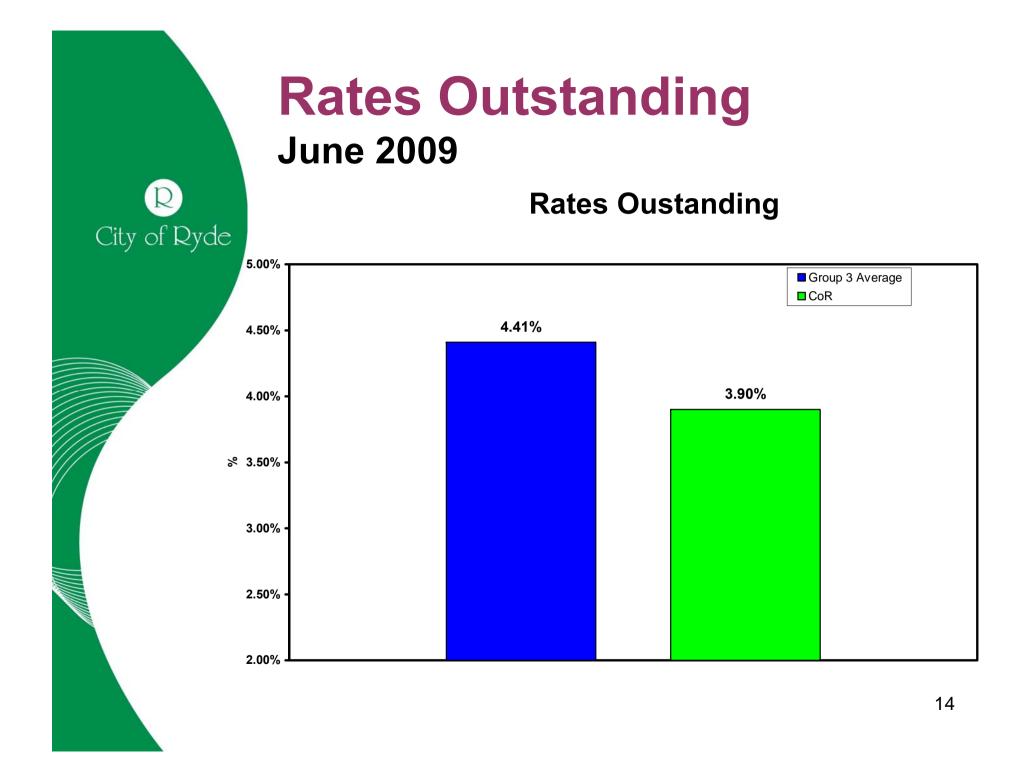
Project	Carry Over	Carry Over	
Description	General	Reserves	Total
944 - Catchments & Assets			
Asset Replacement			
Charles Street - Acacia Avenue (Stage 1)	0	100,000	100,000
Water Quality Improvement			
Water Reuse in Meadowbank Park (Meadowbank Park Upgrade)	0	66,823	66,823
Total - Catchments & Assets	0	166,823	166,823



KEY FINANCIAL INDICATORS







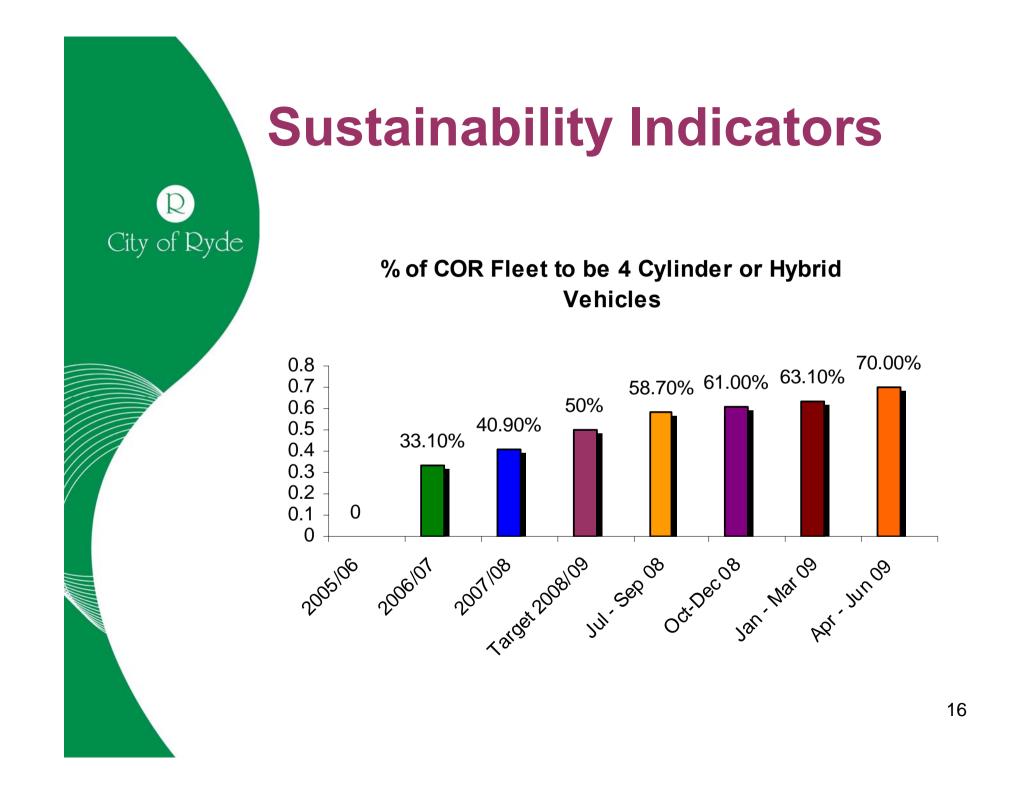
Capital Expenditure

R City of Ryde

	08/09	June	08/09	
	Current	Revised	YTD	YTD
	Budget	Budget	Actual	Variance
Buildings & Property	5,704,700	5,704,700	5,853,456	148,756
Access	11,122,449	11,122,449	11,048,392	(74,057)
Catchments & Assets	3,633,550	3,633,550	3,667,812	34,262
Parks	7,996,000	7,996,000	7,873,408	(122,592)
RALC	541,642	541,642	363,740	(177,902)
Total Infrastructure Assets	28,998,341	28,998,341	28,806,808	(191,533)
Financial Services	0	0	4,272	4,272
Information Management	2,274,800	2,274,800	2,256,206	(18,594)
Regulation	27,000	27,000	17,441	(9,559)
Waste & Fleet	4,473,000	4,473,000	4,050,772	(422,228)
Library Services	406,500	406,500	411,952	5,452
Community Relations	0	0	5,675	5,675
TOTAL CAPITAL EXPENDITURE	36,179,641	36,179,641	35,553,126	(626,515)

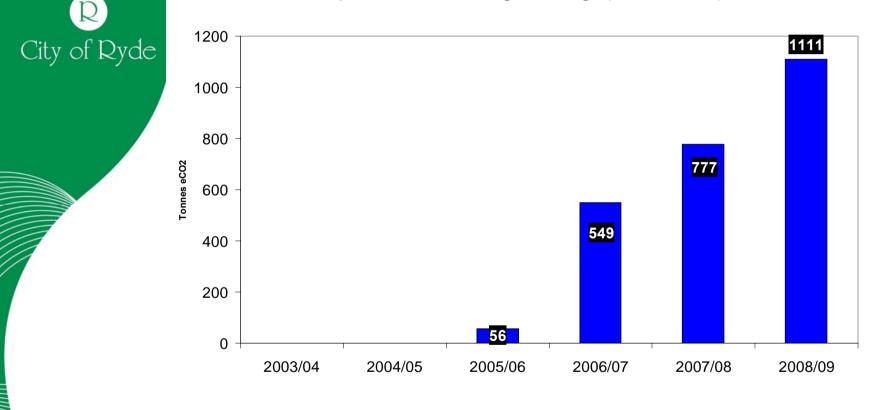
00/0

10/00



Sustainability Indicators

Corporate Greenhouse gas savings (tonnes eCO2)



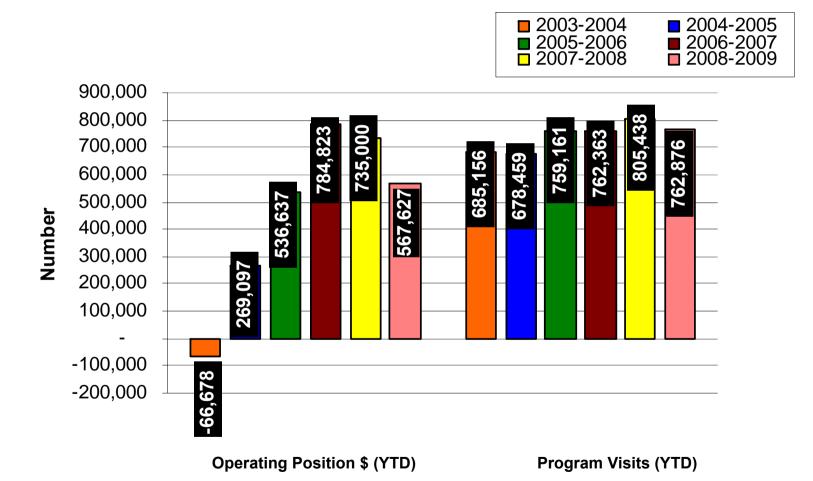
Planning Documents Out for Consultation/Approval this Quarter

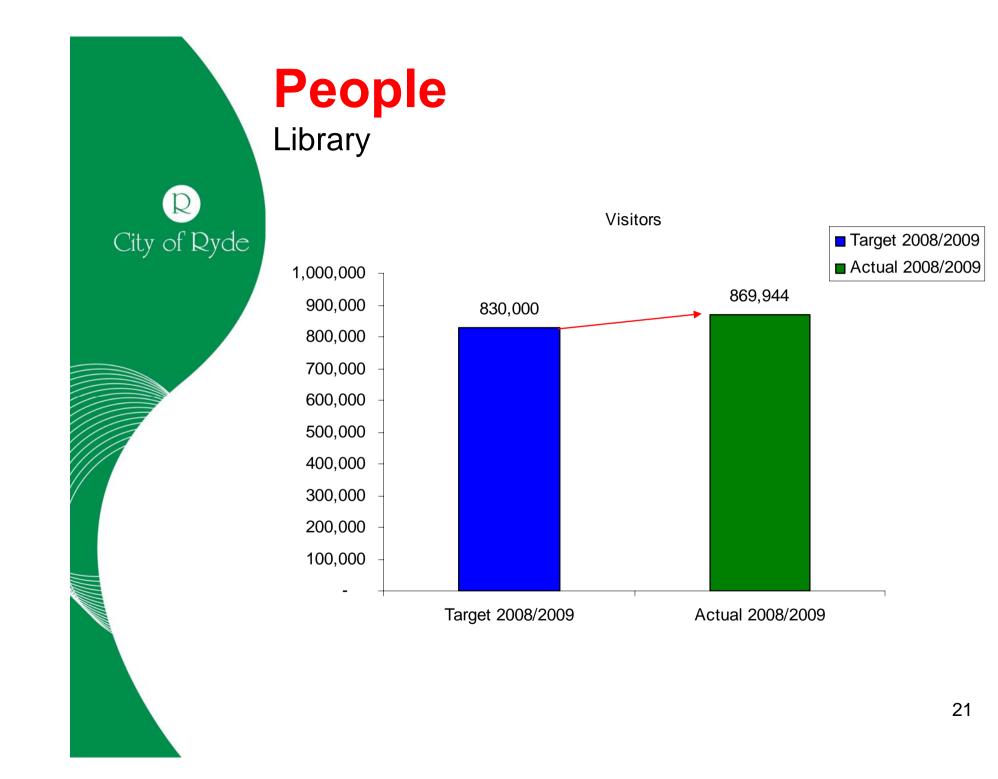
- Draft Development Control Plan 2008 City Wide DCP
- City of Ryde DLEP 2008
- Gladesville DLEP 2008

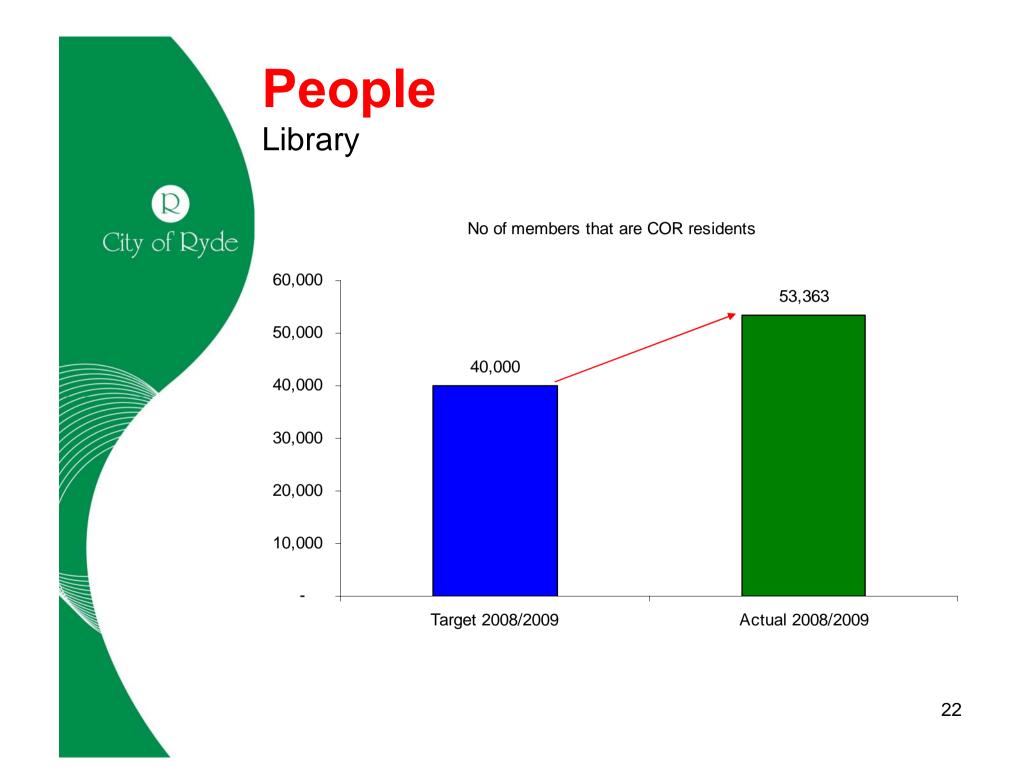
City of Ryde

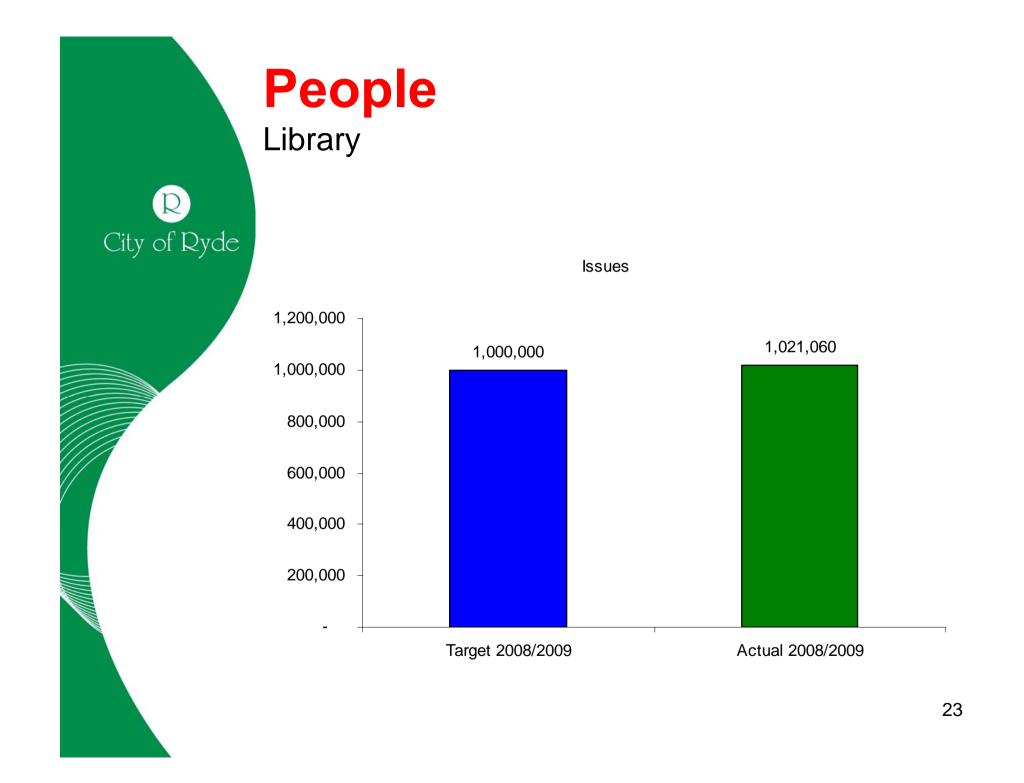












Assets Capital Wor

City of Ryde

Capital Works Program Apr - Jun 09

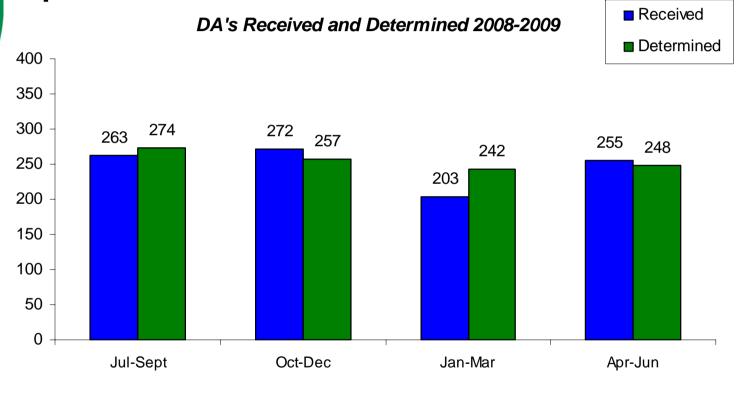
	Target 2008/09	1st Qtr	2nd Qtr	3rd Qtr	4th Qtr
% of Capital Works Program commenced	100%	63%	92%	100%	100%
% of works completed by value	90%	18%	42.5%	74%	98.2%

Environment DA's Received and Determined

Apr-Jun 09

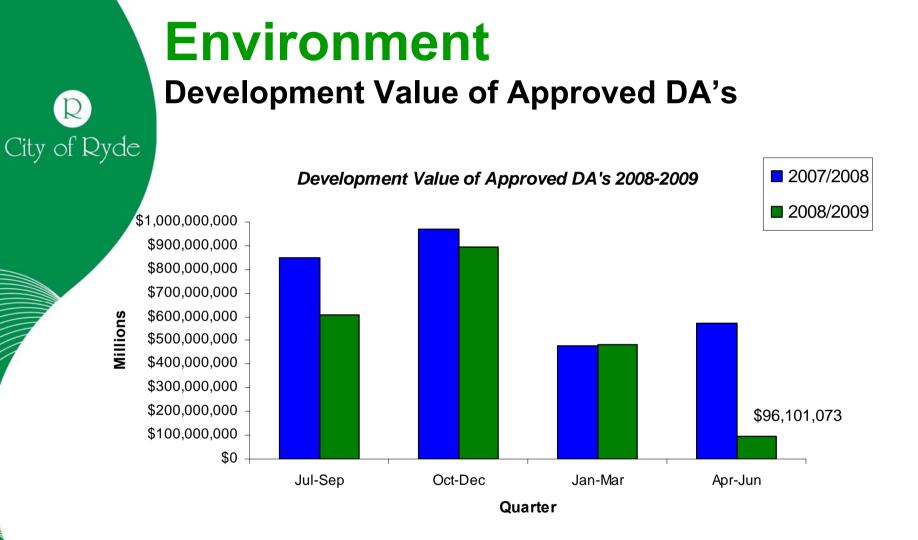
City of Ryde

Number



Quarter

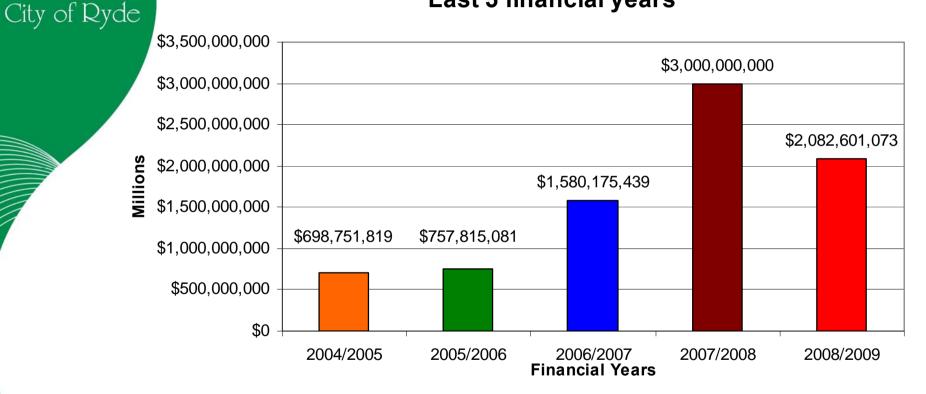
Note: Includes Development Applications and Section 96 Applications



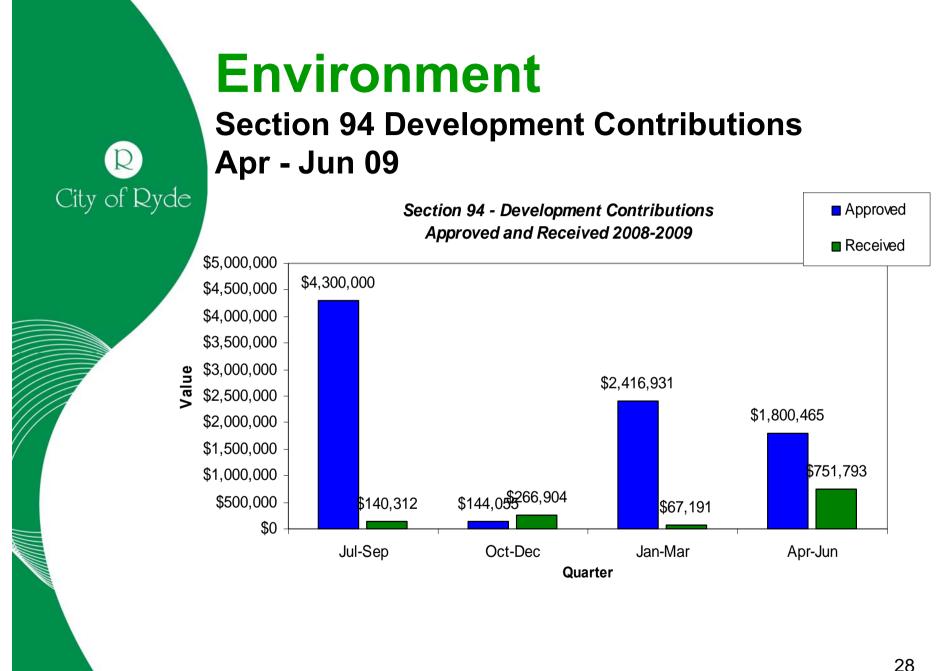
Note: Includes Development Applications and Section 96 Applications

Total Development Value of Approved DA's

Last 5 financial years



Note: Includes Development Applications and Section 96 Applications



City of Ryde

Development Application Assessment Time

	No. of DA's	Assessment Time (Median)
Apr - Jun 09	248	21.5
Apr - Jun 08	258	26
Total 2008/2009	1021	27
Total 2007/2008	1222	23

29

City of Ryde

Development Application Assessment Time

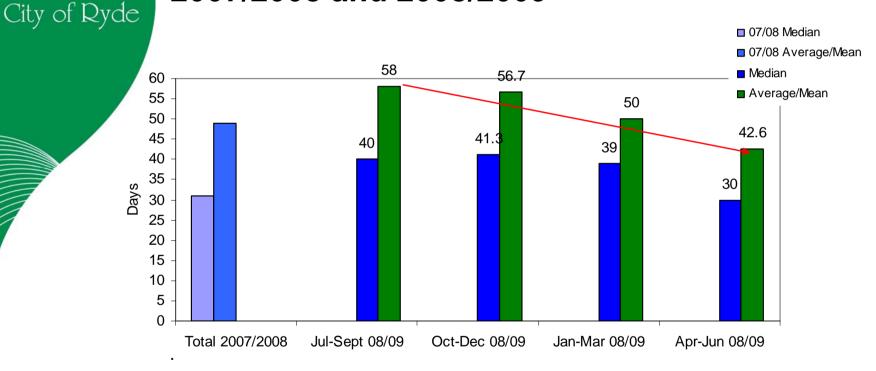
	No. of DA's	Assessment Time (Median)
Total 2008/2009	1021	27
Total 2007/2008	1222	23
Total 2006/2007	1265	35
Total 2005/2006	1195	38
Total 2004/2005	1375	44

Environment **Development Application Assessment Time** As per Department of Planning 2007/08 and 2008/09 City of Ryde 07/08 Median 07/08 Average/Mean Median 42 45 40.5 Average/Mean 40 35.7 35 30.4 30 29.5 27.85 30 Days 25 21.5 20 15 10 5 0 Total 2007/2008 Jul-Sept 08/09 Oct-Dec 08/09 Jan-Mar 08/09 Apr-Jun 08/09

Note: Department of Planning criteria to establish DA assessment time has changed.

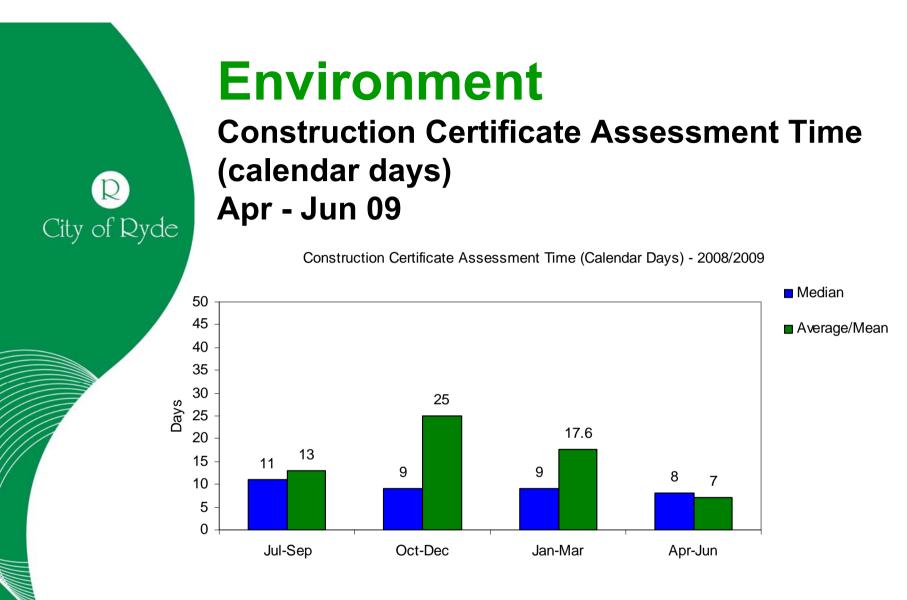
- * Net assessment times (working days only, less "stop the clock" times).
- * Includes Development Applications and Section 96 Applications.

Development Application Assessment Time As per Department of Local Government 2007/2008 and 2008/2009



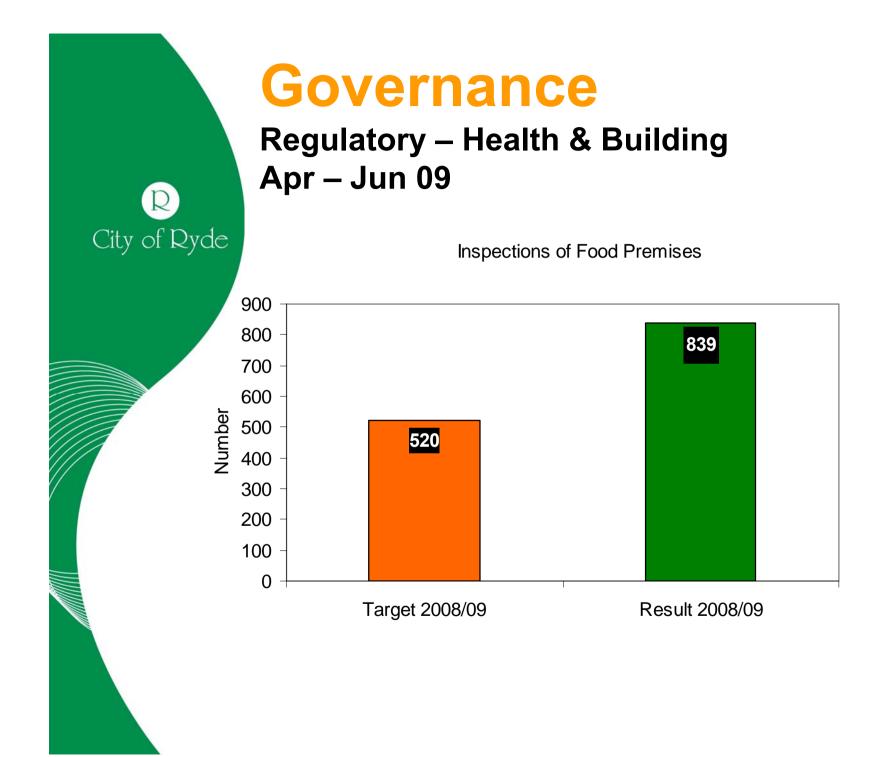
Note: Department of Local Government reporting framework has changed.

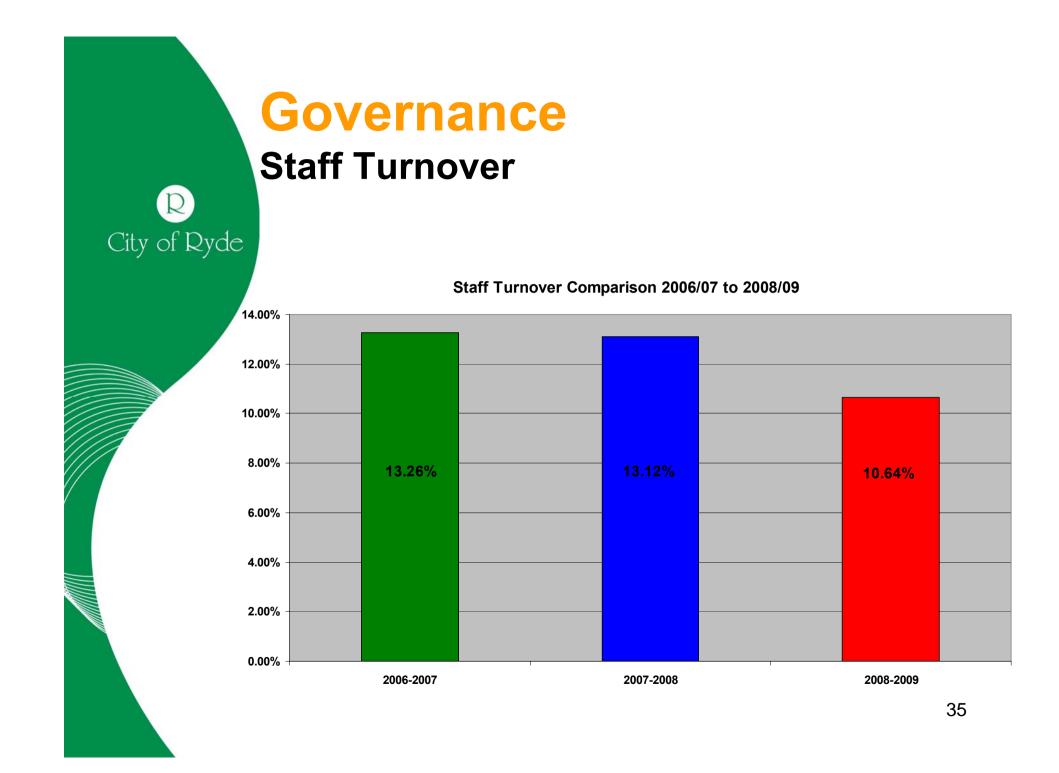
- * Net assessment times (calendar days, less "stop the clock" times).
- * Includes Development Applications and Section 96 Applications.



Note: The total number of Construction Certificates issued by the City of Ryde for the Fourth Quarter is 42. The percentage of Construction Certificates issued by the City of Ryde for the Fourth Quarter is 27%.

33

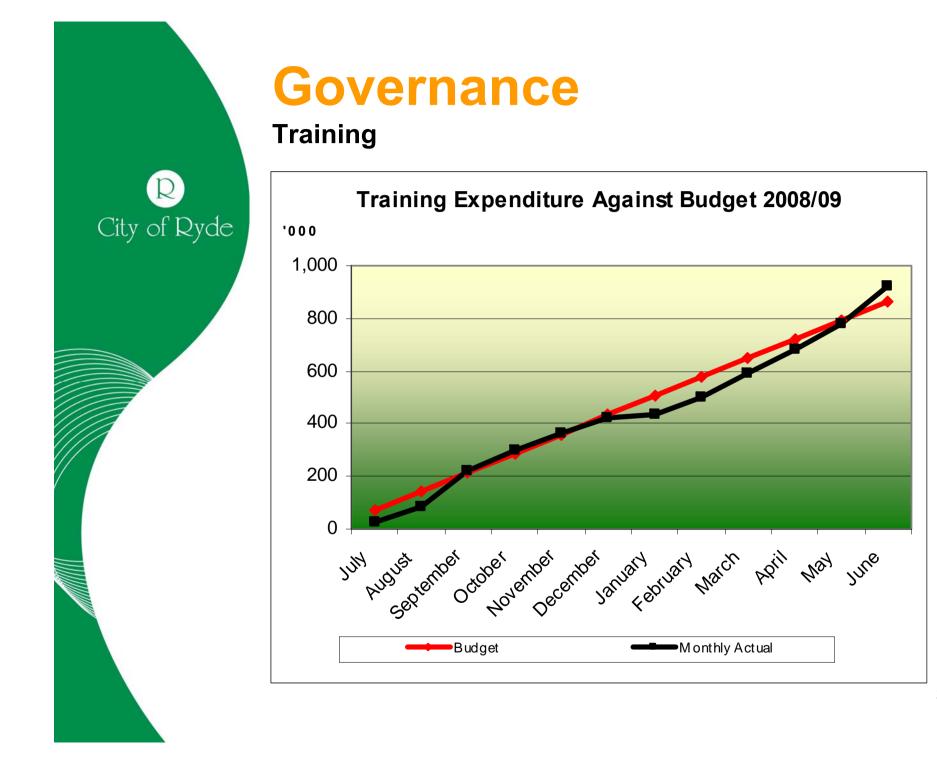


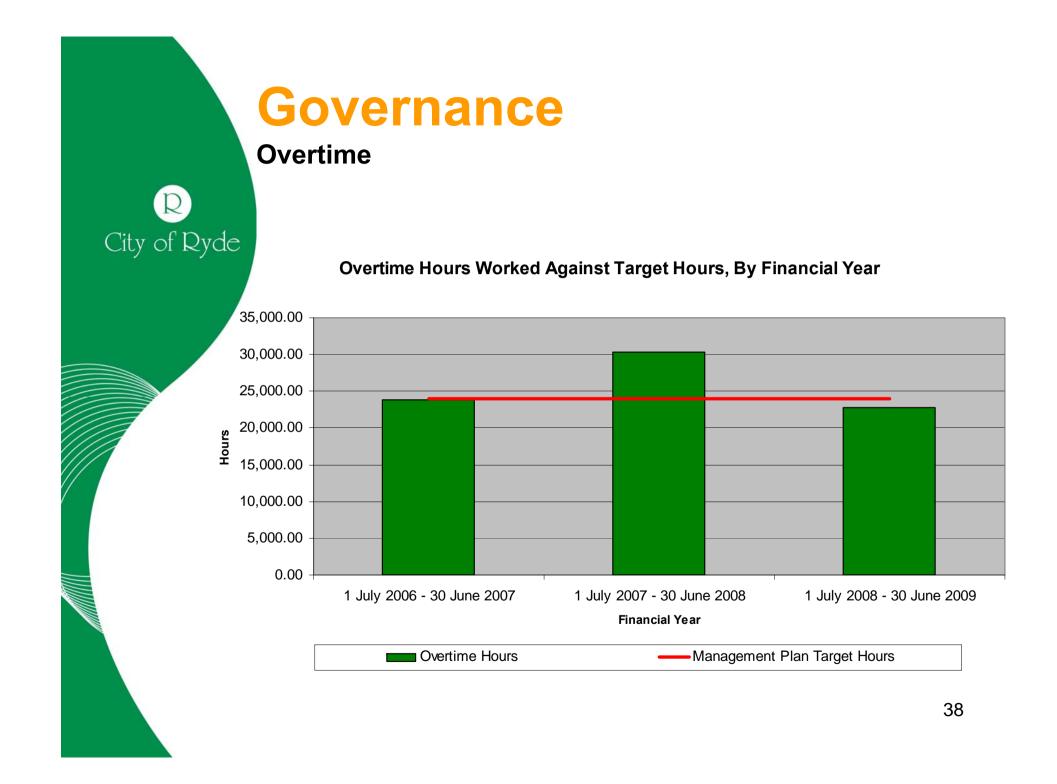


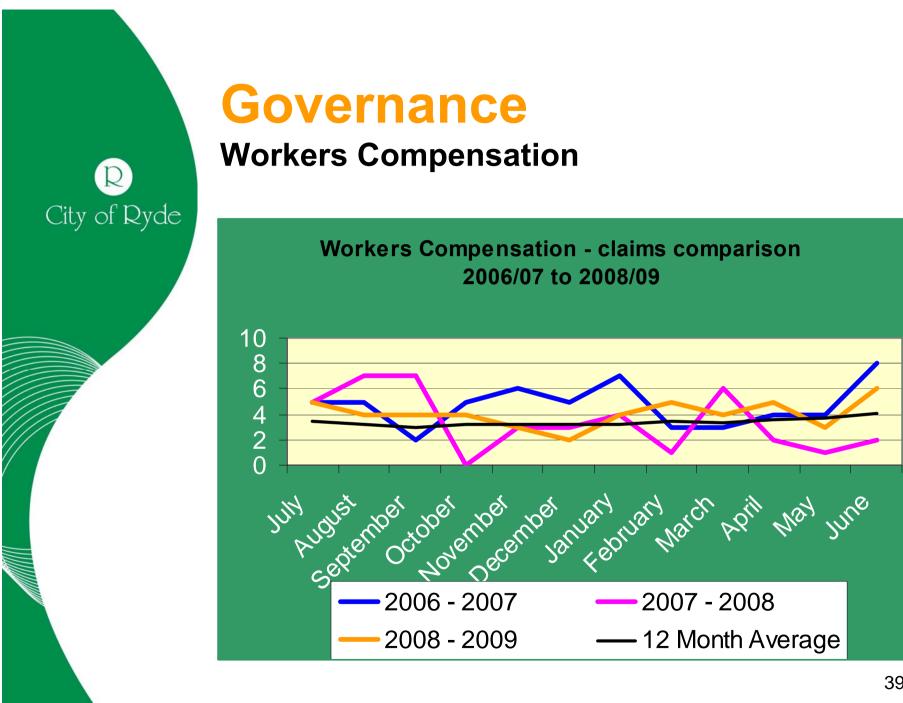
Governance Staff Turnover

City of Ryde 20.00% 18% 18.00% 17.12% 16.90% 15.96% 16.00% 14.00% 12.00% 10.64% 9.70% 10.00% 8.00% 6.00% 4.00% 2.00% 0.00% North Sydney City of Ryde Lane Cove Hunters Hill Kur-ring-gai Willoughby 36

Staff Turnover for NSROC Councils 2007/08







Customer Service

R

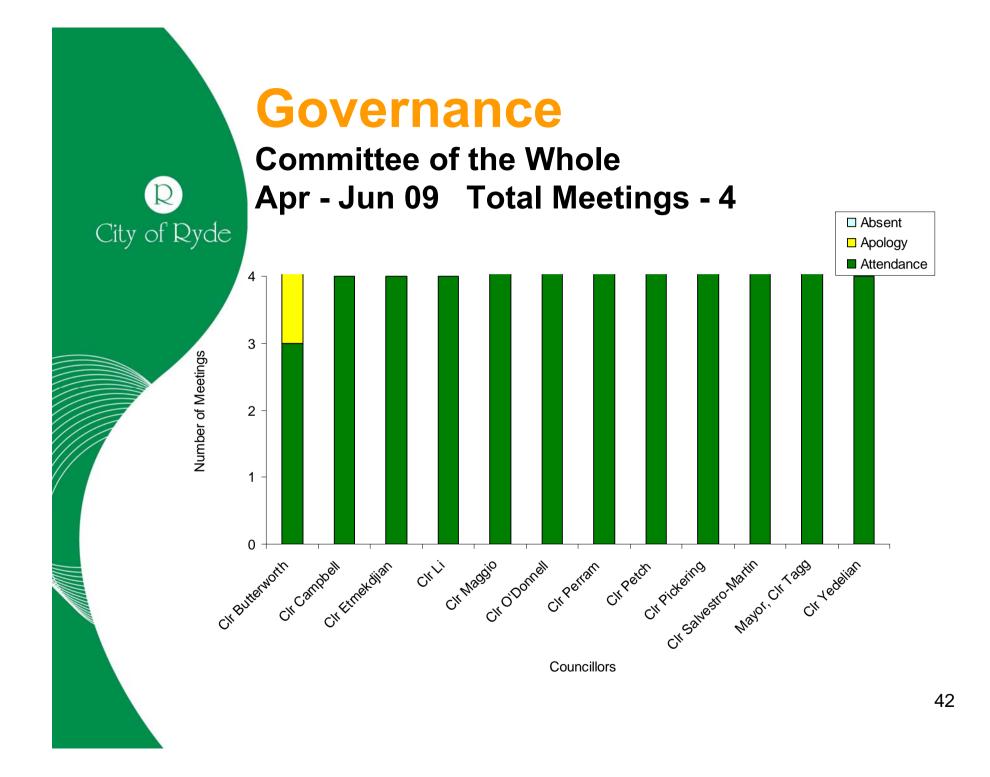
City of Ryde

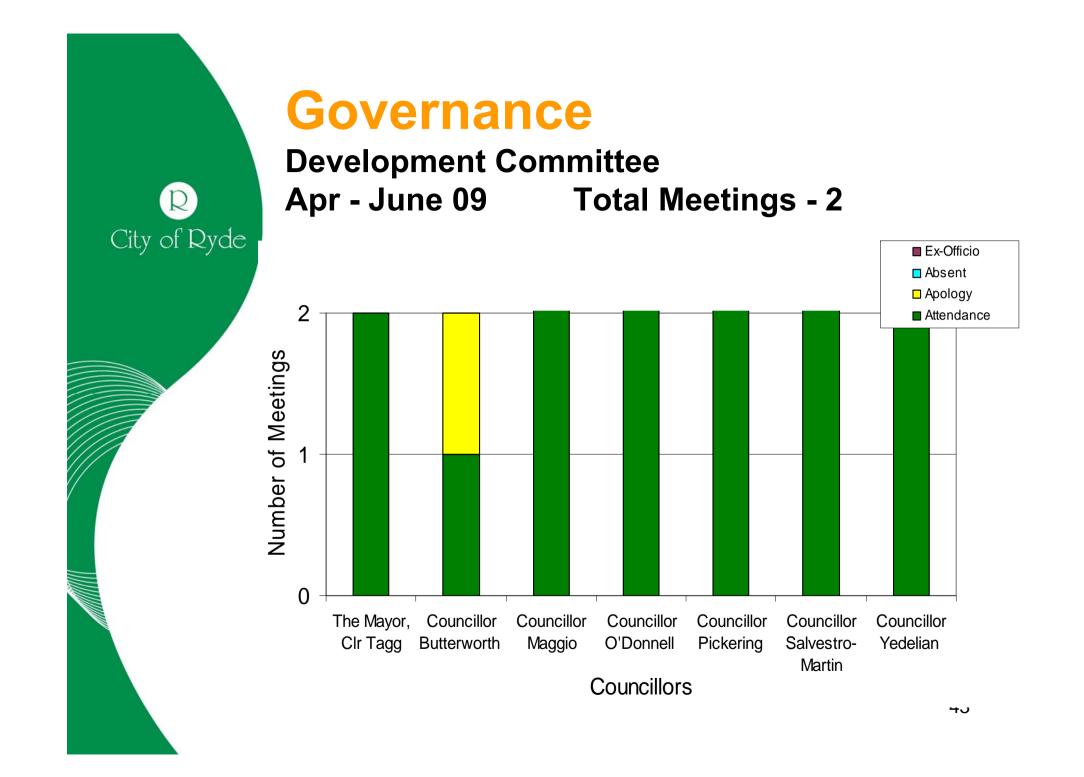
MEASURE	Target 2008/09	Result 2008/09
% of telephone calls resolved at first point of contact	85%	84%
% level of customer satisfaction	80%	85%
All applications, certificates and payments processed on day of receipt	100%	100%

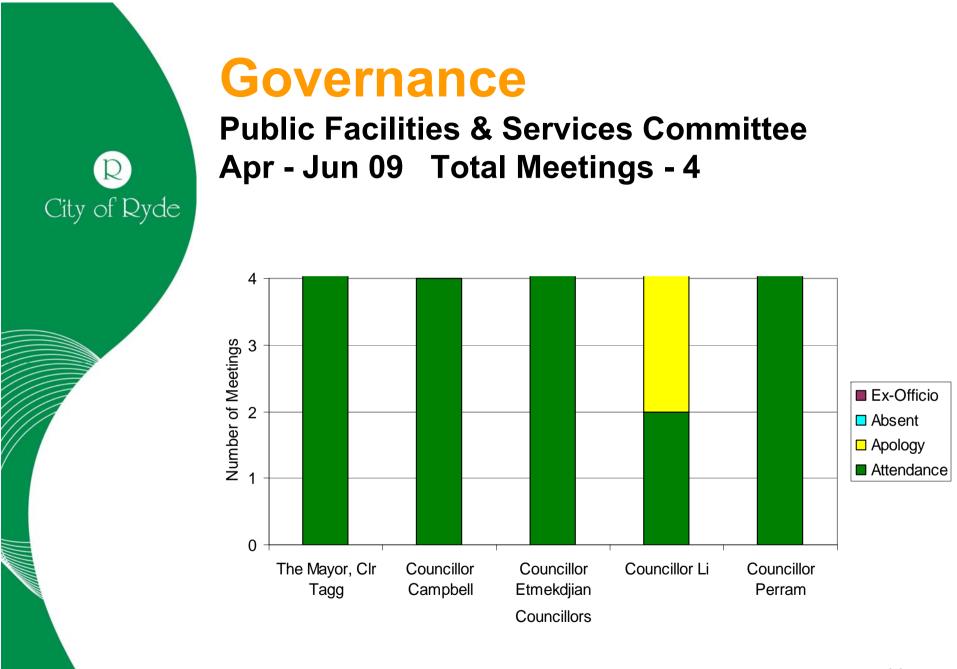
R City of Ryde

Summary

- Fiscalstar Rating Sustainable (5 Star)
- Record Capital Expenditure Program 98.2% completed
- Anticipated Working Capital \$4.1 Million
- Maintained Lowest Residential Rates for Category 3 Councils and 55% of Fees and Charges frozen
- Completed 90% of Management Plan Actions
- Customer Satisfaction up to 81% (2008) from 76% (2004)
- Staff turnover down to 10.6%
- 12 Awards given to Council
- Usage of Parks and Libraries has increased
- 70% of Council Vehicle Fleet is 4 Cylinder/Hybrid
- Ryde 2030 launched
- City Wide and Gladesville LEP's adopted.

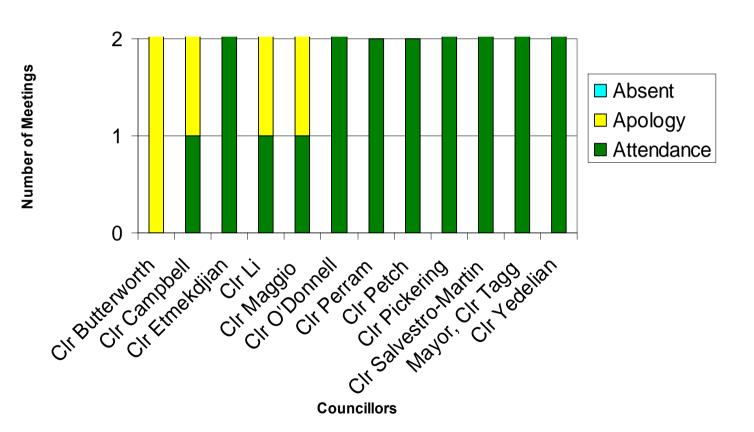






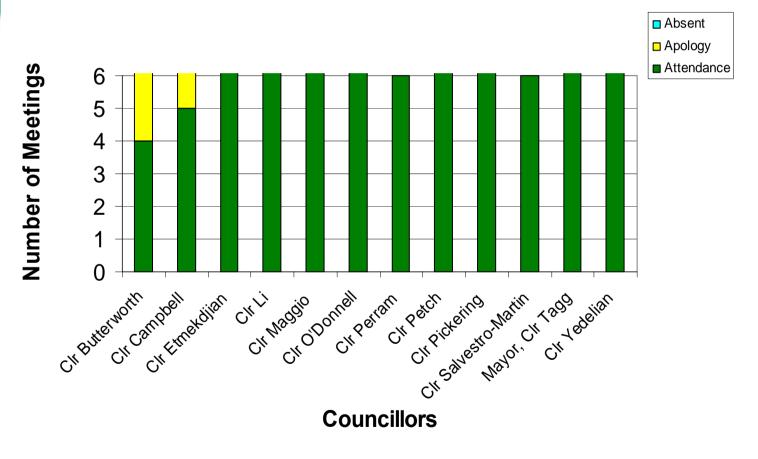
City of Ryde

Finance & Audit Committee Apr - Jun 09 Total - 2



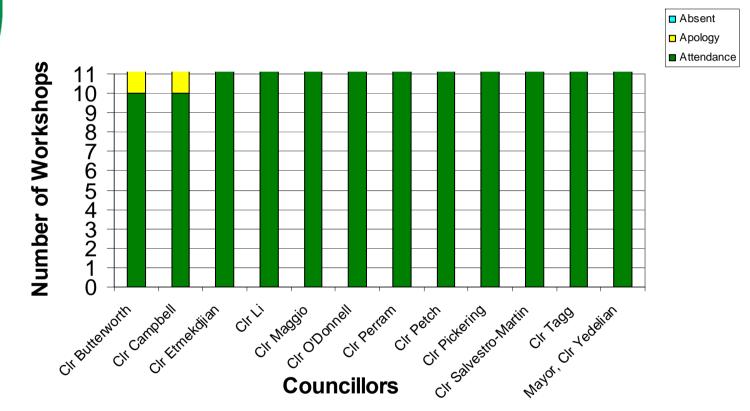
City of Ryde

Council Meetings Apr - Jun 09 Total Meetings - 6



City of Ryde

Councillor Workshops Apr - Jun 09 Total Workshops - 11



47