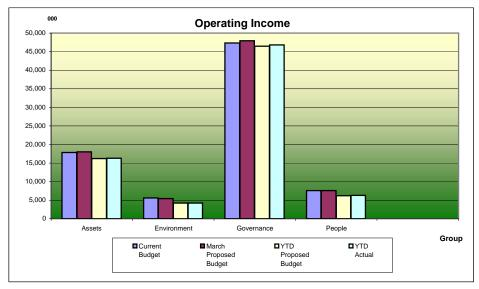
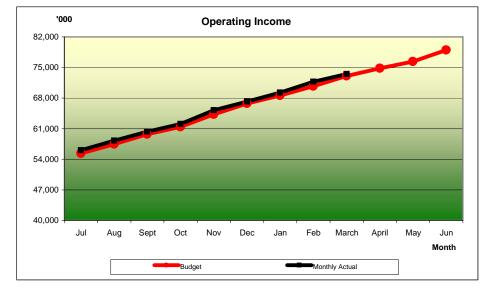
City of Ryde 2009/2010 Financial Management Summary Report Total Operating Income for the Period ended - March 2010

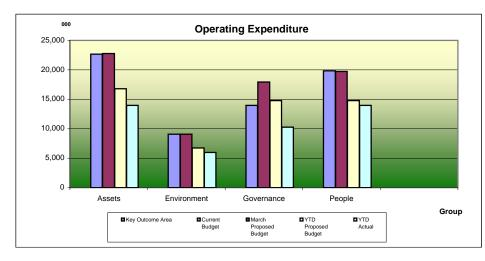
Key Outcome Area	Current Budget	March Proposed Budget	YTD Proposed Budget	YTD Actual	YTD Variance	YTD %Var
l. .	47.007.000	47.000.000	40.007.007	10.055.574	00.474	00/
Assets	17,867,286	17,996,286	16,227,397	16,255,571	28,174	0%
Environment	5,587,705	5,441,822	4,208,811	4,216,056	7,245	0%
Governance	47,310,357	47,922,772	46,433,376	46,776,012	342,636	1%
People	7,614,553	7,623,659	6,210,876	6,286,237	75,362	1%
Total CoR - Operating Income	78,379,901	78,984,539	73,080,460	73,533,875	453,416	1%

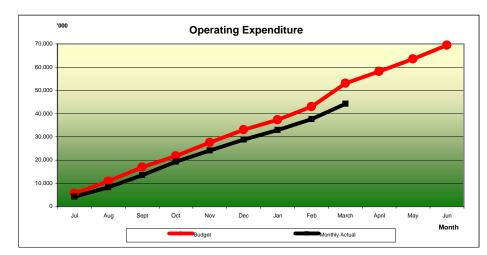




City of Ryde 2009/2010 Financial Management Summary Report Total Operating Expenditure for the Period ended - March 2010

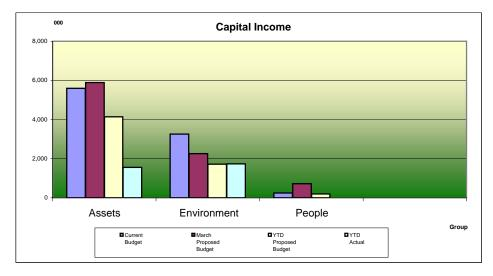
Key Outcome Area	Current Budget	March Proposed Budget	YTD Proposed Budget	YTD Actual	YTD Variance	YTD %Var
Assets	22,645,926	22,770,558	16,786,248	13,962,313	(2,823,935)	(17%)
Environment	9,087,274	9,067,391	6,717,105	5,972,603	(744,502)	(11%)
Governance	13,955,293	17,921,793	14,771,876	10,281,167	(4,490,709)	(30%)
People	19,814,384	19,739,363	14,755,898	13,991,350	(764,548)	(5%)
Total CoR - Operating Expenditure	65,502,877	69,499,105	53,031,127	44,207,434	(8,823,693)	(17%)

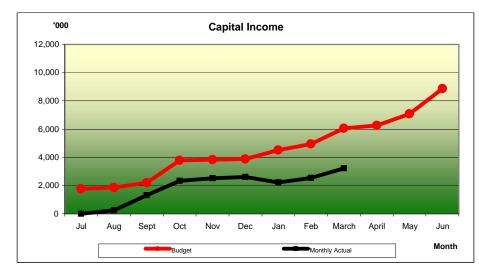




City of Ryde 2009/2010 Financial Management Summary Report Total Capital Income for the Period ended - March 2010

Key Outcome Area	Current Budget	March Proposed Budget	YTD Proposed Budget	YTD Actual	YTD Variance	YTD %Var
Assets Environment People	5,603,193 3,250,000 249,167	5,889,420 2,250,000 726,042	4,141,880 1,714,753 198,081	1,560,052 1,742,052 (91,465)	(2,581,828) 27,299 (289,546)	(62%) 2% (146%)
Total CoR - Operating Income	9,102,360	8,865,462	6,054,714	3,210,639	(2,844,075)	(47%)





City of Ryde 2009/2010 Financial Management Summary Report Total Capital Expenditure for the Period ended - March 2010

Key Outcome Area	Current Budget	March Proposed Budget	YTD Proposed Budget	YTD Actual	YTD Variance	YTD %Var
Assets Governance People	24,402,790 410,000 5,719,308	24,655,794 410,000 5,976,041	17,318,254 410,000 5,062,311	13,444,821 177,916 3,993,272	(3,873,433) (232,084) (1,069,039)	(22%) (57%) (21%)
Total CoR - Operating Expenditure	30,532,098	31,041,835	22,790,565	17,616,009	(5,174,556)	(23%)

