

### **General Manager**

This December Quarterly Review reports on the progress towards the achievement of the City of Ryde's Delivery Plan 2018-2022 including the 2018/19 One Year Operational Plan. Council monitors the progress of the Operational Plan on a quarterly basis, with the report highlighting Council's performance against key indicators and the planned projects.

Council remains in a sound financial position. As a result of the December Quarterly Review, Council's available Working Capital is projected to be maintained at \$5.01million as at 30 June 2019. This level of working capital is currently adequate.

There were 120 Capital and Non Capital projects planned for 2018/19. The majority of these projects (112) have commenced. Of these projects, 98 are on track to be completed as planned and 10 are complete. The West Ryde Community Centre Solar Project remains "at risk" pending the outcome of a feasibility and Return on Investment review. Two other projects are rated as "requiring attention": Integrated Transport Strategy Implementation and the Information Technology Renewals. The See Street Traffic Facilities Expansion project is was deferred in the Quarter 1 review. For the projects that have not commenced, 7 projects are in forward planning and 1 is not started yet.

All Departments performed well in delivering their Corporate Performance Indicator targets. The majority of corporate indicators are on track and achieved their targets during the quarter. This included responding to almost 17,629 customer requests and items of correspondence. Income and expenditure results are also within target projections. All 5 Audit Recommendations scheduled to be completed during the quarter were completed.

The following financial summary is provided on the key components of Council's Operational Plan 2018/19 and is supported by detailed information in the appendices and a separate financial report.

## **Quarterly Review Report 1 October – 31 December 2018**

## Highlights

### **December Quarterly Review**

- Council's available Working Capital is projected to be maintained at \$5.01million as at 30 June 2019.
- Overall, Council's financial position continues to be sound.

2018/19	Original Budget 2018/19 (\$'000)	Carryover Budget 2018/19 (\$'000)	Previously Approved Changes (\$'000)	Revised Budget (\$'000)	Proposed Changes (\$'000)	Projected Budget (\$'000)	Actual YTD (\$'000)	Budget YTD (\$'000)	% Variance
Base									
Income	-130,074		1,293	-128,781	-1,864	-130,646	-110,408	-106,222	3.9%
Expenditure	98,933		447	99,379	687	100,066	43,727	49,052	-10.9%
Total Base	-31,142		1,740	-29,402	-1,178	-30,580	-66,681	-57,170	16.6%
Non-Capital									
Income	-259	-35	-15	-309	-195	-503	-266	-172	54.7%
Expenditure	3,676	981	-11	4,646	276	4,922	1,188	2,744	-56.7%
Total Non-capital	3,417	947	-26	4,337	82	4,419	922	2,572	-64.1%
Capital									
Income	(20,780)	(55)	(4,191)	(25,026)	(8,480)	(33,505)	(23,638)	(13,251)	78.4%
Expenditure	44,639	15,178	4,121	63,938	434	64,372	19,912	39,372	-49.4%
Total Capital	23,859	15,123	-70	38,913	-8,046	30,867	-3,726	26,122	-114.3%
Transfers from reserves	-72,469	-16,042	-3,552	-92,063	-888	-92,951	-50	-16,374	-99.7%
Transfers to Reserves	77,284	-28	1,908	79,164	10,030	89,194		222	-100.0%
<b>Total Reserve Movements</b>	4,815	-16,070	-1,644	-12,899	9,142	-3,757	-50	-16,152	-99.7%
Net Result Excluding Reserves	-3,866	16,070	1,644	13,848	-9,142	4,706	-69,485	-28,477	144.0%
Book Value of Assets	-1,200			-1,200		-1,200	-817	-600	_
Advances									
Loan Proceeds	-700			-700		-700		-350	-100.0%
Loan Repayments	951			951		951	456	476	-4.2%
Total Other Items	-949			-949		-949	-361	-474	-23.8%
Net Result	0	0	0	0	0	0	-69,896	-45,103	55%

#### **Quarterly Review Report 1 October – 31 December 2018**

#### Financial Position – December Quarterly Review

Following this quarter's budget review as stated, Council's financial position has improved with a net increase of \$9.58 million in Council's Operating Surplus. A majority of this increase relates to Section 7.11 contribution (\$8.46 million), additional Domestic Waste income (\$1.20 million), additional income for Porter Creek Construction Recycling disposal (\$0.40 million) and additional grant received from NSW Government in relation to LEP review project.

Council's available Working Capital has maintained at \$5.01 million.

The Capital Works Program, YTD, is at approximately 30.93% net financially, excluding contributed assets.

Operating expenses, YTD, are within 13.28% (favourable) of the budgeted amounts, which is a good result.

Operating Income (Base Budget and Non-Capital & Capital Income) is projected to increase by \$10.54 million (6.84%) and Operating Expenses are projected to increase by \$0.96 million (0.68%), a net increase in Operating Surplus of \$9.58 million to \$59.67 million. This is an excellent result given the tight revenue base from which we are operating.

Council had budgeted to undertake \$63.94 million of capital works. This is projected to increase by \$0.43 million, resulting in a revised total capital works budget of \$64.37 million.

#### **Base Budget**

Base Budget Income is projected to increase by \$1.86 million to \$130.65 million, while Base Budget Expenses are projected to increase by \$0.69 million to \$100.07 million, giving a net projected increase in the Base Budget Surplus of \$1.18million (4.01%).

#### **Non-Capital Budget**

Non-Capital Expenses are projected to increase by \$0.28 million to \$4.92 million, giving a net projected increase in net Non-Capital Expenditure of \$0.08 million (1.88%).

#### **Capital Budget**

Capital Income is projected to increase by \$8.48 million to \$33.51 million, while Capital Expenses are projected to increase by \$0.43 million to \$64.37 million, giving a net projected decrease in net Capital Expenditure of \$8.05 million (- 20.68%).

#### **Reserve Movements**

The net movement of Reserves was budgeted to be a net transfer from reserves of \$12.90 million for works carried over plus funding other works. This is projected to have a net decrease of \$9.14 million from reserves to a total of \$3.76 million transfer from reserves.

## **Quarterly Review Report 1 October – 31 December 2018**

## **Summary by Program – Net Financial Result**

Period ended September 2018	Original Budget 2018/19 (\$'000)	Revised Budget (\$'000)	Proposed Changes (\$'000)	Projected Budget (\$'000)	Actual YTD (\$'000)	Budget YTD (\$'000)	% Variance
Strategic City program	173	187		187	200	175	15%
Organisational Development program	323	327		327	180	234	-23%
Risk Management program	3,192	3,258	246	3,505	1,833	1,876	-2%
Community and Cultural program	3,195	3,167	114	3,281	1,417	1,938	-27%
Customer and Community Relations program	3,783	3,663	-42	3,622	1,624	1,796	-10%
Open Space, Sport & Recreation program	9,083	9,139	-88	9,052	5,743	7,681	-25%
Centres and Neighbourhood program	3,082	3,249		3,249	2,012	3,470	-42%
Library program	4,759	4,733	-155	4,578	2,528	3,122	-19%
Internal Corporate Services program	-35,721	-35,606	242	-35,364	-69,402	-66,604	4%
Governance and Civic program	4,272	4,290	-10	4,280	2,160	1,998	8%
Land Use Planning program	1,371	1,391		1,391	-19,529	-9,113	114%
Regulatory program	-1,544	-1,649	-156	-1,806	-994	-531	87%
Economic Development program	189	189		189	139	137	2%
Catchment program	2,295	2,498	190	2,688	3,319	3,799	-13%
Environmental program	635	653	-16	637	446	406	10%
Traffic & Transport program	1,312	1,252	39	1,291	1,520	2,037	-25%
Waste and Recycling program	-965	-965	-100	-1,065	-13,950	-9,428	48%
Property Portfolio program	1,381	1,156		1,156	1,846	2,558	-28%
Roads program	476	359	-20	339	6,136	7,141	-14%
Foreshore program	82	82	-48	34	859	267	222%
Paths and Cycleways program	-1,372	-1,372	-196	-1,568	2,015	1,937	4%
GRAND TOTAL NET RESULT	0	0	0	0	-69,896	-45,103	55%

### **Corporate Indicator Results - Quarter 2 2018-19**

**Customer Satisfaction** 

Annual Indicator







## **Insights**

#### Customer

90% of almost 10,501 customer requests and 88% of 7,128 correspondence actions were actioned within required timeframes. **Compliments and Complaints – 46** Compliments and 3 complaints were received during the Quarter.







## **Financials and Projects**

**Income and Expenditure** – Consistent with last year's Q1 result.

Projects - Total of 120 projects. The West Ryde Community Centre Solar Project is risk due to factors that could potentially significantly alter the cost and payback for the project. See Street Traffic Facilities Expansion is deferred pending announcement by the NSW government of creation of an education precinct which will result in significant changes in the area.

**Lost Time Injuries** 

Lost time Injury days during the Quarter

Dec-18

**Staff with Excess Leave** 

Staff with greater than 8 weeks annual leave balance

Dec-18



## **Organisation**

Staff with Excess Annual Leave -Plans have been put in place for staff with excess leave to reduce their balances below levels required by their respective awards.

**Audit Recommendations – All 5** recommendations due in the quarter were completed on time.



#### **Great places, vibrant neighbourhoods**

Centres are the focus of vibrant communities Places are designed for people

### Summary

All projects are progressing as planned.

The value of approved development dropped significantly during the Quarter when compared to Q2 2017.

Mean determination times have increased during the quarter due to staff resignations.

#### **Collaborative development**

People are at the heart of planning and influence how the city grows and changes

#### Sustainable design

Neighbourhoods support sustainable growth. Developments add to the character of their neighbourhoods

2018/19 (\$'000)	Revised Budget	Proposed Changes	Projected Budget	Actual YTD	Budget YTD	% Variance
Base						
Income	-5,269	15	-5,255	-2,917	-2,655	9.9%
Expenditure	10,274	60	10,334	4,900	5,260	-6.9%
Total Base	5,004	75	5,079	1,983	2,606	-23.9%
Non-Capital						
Income		-250	-250	-250		
Expenditure	994		994	91	657	-86.1%
Total Non-Capital	994	-250	744	-159	657	-124.2%
Capital						
Income	-282		-282	-439	-282	55.6%
Expenditure	1,125	-10	1,115	173	605	-71.3%
Total Capital	843	-10	833	-265	323	-182.2%
Transfers from reserves	-2,068	50	-2,018	-14	-404	-96.6%
Transfers to Reserves	312	70	382			
<b>Total Reserve Movements</b>	-1,756	120	-1,636	-14	-404	-96.6%
Book Value of Assets						
Advances						
Loan Proceeds						
Loan Repayments						
Total Loan Proceeds						
Net Result for Outcome	5,086	-65	5,021	1,545	3,181	-51.4%

## **Outcome: Our Vibrant and Liveable City**

## Performance Indicators 2018/19

Measure	Program	Target	Result	Status	Comments
Mean gross assessment time (in days)	Regulatory Program	<= 95	101	Off Track	This figure has increased from Q1. The quarter saw the
					resignation of two staff members.
Mean gross determination time – commercial, retail, office	Regulatory Program	<= 91	129	Off Track	Only dealing with a small number of DA's (13 for the quarter)
Mean gross determination time – residential alts and adds	Regulatory Program	<= 77	65	On Track	
Mean gross determination time – single new dwellings	Regulatory Program	<= 105	111	Off Track	
Total approved development value (in millions)	Regulatory Program	>= 0	87	On Track	This figure represents the second quarter where the value of
					approved development has dropped significantly from Q2 2017.

Centres and Neighbourhoods Program	Time	Cost	Scope	Delivery date	Status	Approved budget	YTD Actual Comments
Neighbourhood Centre Renewal	On Track	On Track	On Track		On Track	\$1,034,909	\$159,894 Avon completed. Pittwater underway.
Night Time Economy Implementation (Stage 1)	On Track	On Track	On Track		On Track	\$285,346	Lighting design for West Ryde finalised and tender completed. Works to be undertaken in conjunction with the West Ryde Plaza Upgrade. \$20,197 Design for Pittwater Road also completed, with lighting to enhance potential for night time trade be delivered in conjunction with the Neighbourhood Centre upgrade works.
Land Use Planning program							
Ryde Heritage Study Update	On Track	On Track	On Track		On Track	\$80,000	\$5,340 Consultant engaged and commenced research in Q2.
LEP Review Project	On Track	On Track	On Track	30/06/2020	On Track	\$270,000	LEP Project Plan and Health Check submitted to DPE and preliminary \$31,790 feedback has been positive. Drafting of Local Strategic Planning Statements on track.
Purchase Aerial Photography for LGA	On Track	On Track	On Track		On Track	\$25,000	Quotations received and evaluated, provider to be selected in Q3 and data to be uploaded and rolled out in Q3-4.
Open Space, Sport & Recreation program							
Denistone East Bowling Club - Future Use	On Track	On Track	On Track	24/06/2019	Forward Planning	\$13,900	Report to Council in Q2 to endorse design, followed by detailed design in Q3 $\&$ Q4
Integrated Open Space Plan	On Track	On Track	On Track	28/06/2019	On Track	\$50,000	Review commenced and scheduled to be completed Q4.
Open Space Master Plans	On Track	On Track	On Track	28/06/2019	On Track	\$200,000	Gannan Park subject to further community consultation to be \$33,941 completed in Q4. ELS tracking to be completed in Q3. Meadowbank
Open Space Master Flans	OII ITACK	On Hack	On Track	20,00,2013	On Hack	7200,000	Park Q4, Blenheim Park Q4.
Street Tree Planting Program	On Track	On Track	On Track	28/06/2019	On Track	\$90,000	\$13,527 Planting scheduled to occur in Q3 & Q4.



#### **Enhanced Recreational Spaces**

Providing opportunities and choice for recreation and active learning and living

### Summary

All projects are progressing as planned.

Development of Parks Plans of Management project is recommended to be consolidated into as part of quarterly adjustment with Plans of Management for Parks.

### **Well Targeted Services**

Strengthening community life, connectedness and wellbeing

2018/19 (\$'000)	Revised Budget	Proposed Changes	Projected Budget	Actual YTD	Budget YTD	% Variance
Base						
Income	-8,710	10	-8,700	-4,723	-4,934	-4.3%
Expenditure	17,408	-34	17,374	8,053	8,861	-9.1%
Total Base	8,698	-24	8,674	3,329	3,928	-15.2%
Non-Capital						
Income		-30	-30			
Expenditure	352	30	382	100	172	-41.5%
Total Non-Capital	352		352	100	172	-41.5%
Capital						
Income	-2,948	-15	-2,963	-2,513	-2,722	-7.7%
Expenditure	21,491	15	21,506	4,875	14,970	-67.4%
Total Capital	18,543		18,543	2,362	12,248	-80.7%
Transfers from reserves	-24,473	-50	-24,523		-8,306	-100.0%
Transfers to Reserves	6,261	50	6,311			
<b>Total Reserve Movements</b>	-18,213		-18,213		-8,306	-100.0%
Book Value of Assets						
Advances						
Loan Proceeds						
Loan Repayments	289		289	143	144	-1.2%
<b>Total Loan Proceeds</b>	289		289	143	144	-1.2%
Net Result for Outcome	9,669	-24	9,645	5,935	8,186	-27.5%

## Outcome: Our healthy and active city

## Performance Indicators 2018/19

Measure	Program	Target	Result	Status	Comments
Number of visits to the libraries	Library Program	>= 970,000	216,834	Annual Measure	Lower Q2 result due to closure of Eastwood Library for renovations and North Ryde Library due to storm damage
Number of participants in organised sport on Council's active Open space areas	Open space, sport and recreation program	> 500,000	117,535	On Track	
Number of visitors to RALC	Open space, sport and recreation program	>= 750,000	373,021	On Track	On Track to meet yearly target.

Community and Cultural program	Time	Cost	Scope	Delivery date	Status	Approved budget	YTD Actual	Comments
Community Buildings Renewal	On Track	On Track	On Track	30/06/2019	On Track	\$407,620	\$78,253	Planning for remaining projects completed in Q1 &Q2 and delivery scheduled for Q3 & Q4.
Library program								
Community Buildings Renewals - Libraries	On Track	On Track	On Track	29/03/2019	On Track	\$277,649	\$188,209	Sub-projects: Multi-media lab at West Ryde - works commenced; Upgrade Eastwood libraries - complete; Eastwood Library carpet - installed; NR Library (AC for stack area)- works commenced.
Digital enhancement for Libraries	On Track	On Track	On Track	21/06/2019	On Track	\$25,000		Awaiting vendor work on integration to existing library management system before proceeding with procurement of additional EFTPoS kiosk.
Open Space, Sport & Recreation program								
Synthetic Playing Surfaces Expansion	Complete	Complete	Complete	23/11/2018	Complete	\$106,692	\$80,055	
Sportsground Amenities Upgrades Renewal	On Track	On Track	On Track	28/06/2019	On Track	\$1,352,910	\$200,825	Construction commenced and expected to be completed in Q4.
Playground Renewal & Upgrade	On Track	On Track	On Track	28/06/2019	On Track	\$1,380,804	\$799,036	Kotara Park construction to occur in Q3, Anzac Park construction to commence in Q4.
RALC Asset Renewal					On Track	\$1,285,000	\$15,765	Two (2) child projects completed. One project now marked as complete as work conducted last financial year means it is not required this year.
Construction of Skate Facilities within City of Ryde	On Track	On Track	On Track	09/04/2019	On Track	\$3,042,727	\$1,762,282	Completion date early Q4.
Sportsfield Upgrade & Renewal	On Track	On Track	On Track	28/06/2019	On Track	\$1,000,000	\$372,833	Meadowbank Field 10 Resurfacing Project completed, Monash Park Irrigation Project Completed, Pell Park Resurfacing Completed, Works Scheduled in Q3 for Peel Park Car Park resurfacing, Works Scheduled in Q4 for Meadowbank Irrigation Project and ELS Hall Park Baseball Upgrade Project.
	Time	Cost	Scope	Delivery date	Status	Approved budget	YTD Actual	Comments

Shrimptons Creek Corridor Embellishment	On Track	On Track	On Track	28/06/2019	On Track	\$3,320,197	\$594,947	Tender awarded in Q2 and construction commenced. Works scheduled for completion in Q4.
Development of Parks Plans of Management	On Track	On Track	On Track	28/06/2019	On Track	\$241,873	\$69,080	Parramatta River Parklands PoM completed in Q2. GPoM Parks and General Community Use & GPoM Sportsground scheduled for Council reporting in Q3.
Sportsfield Floodlighting Expansion	On Track	On Track	On Track	29/03/2019	On Track	\$404,583	\$195,004	Meadowbank Park Field 10 scheduled for completion Q3.
Passive Parks Expansion and Improvement	Action Required	On Track	On Track	28/06/2019	On Track	\$2,742,431	\$561,189	Design completion delayed for ELS Hall Park and Morrison Bay Park projects. Possible impact on construction program.
Plans of Management for Parks					Cancelled	\$0		Budget consolidated into <i>Development of Parks Plans of Management</i> as part of quarterly adjustment, <i>Plans of Management for Parks</i> will become inactive.
Sportsfield Floodlighting Renewal	On Track	On Track	On Track	29/03/2019	On Track	\$145,000	\$26,228	Monash Park construction scheduled for Q3.
Development of the Olympic Park Strategic Plan and Master Pl					On Track	\$50,000	\$31,400	Following review with the Executive Team, the contractor has a clearer understanding of Council's requirements and is back on track.
Macquarie Park, Waterloo Rd	On Track	On Track	On Track	30/11/2020	On Track	\$6,000,000		Negotiations ongoing between Council, Property NSW & John Holland regarding the delivery of the park



#### **Sustainable Planning**

Reducing our environmental footprint and protecting our natural and built environments

### Summary

All projects are progressing as planned, with one exception - The West Ryde Community Centre Solar Project . The Issue with respect to roof anchors, which may adversely impact eventual Return on Investment for the project, remains unresolved.

#### **Collaborative development**

People are at the heart of planning and influence how the city grows and changes

#### **Resilient Infrastructure**

Managing infrastructure to reduce risk and impacts

2018/19 (\$'000)	Revised Budget	Proposed Changes	Projected Budget	Actual YTD	Budget YTD	% Variance
Base						
Income	-21,938	-1,600	-23,538	-21,859	-19,772	10.6%
Expenditure	24,799	535	25,334	9,459	12,434	-23.9%
Total Base	2,860	-1,065	1,795	-12,399	-7,338	69.0%
Non-Capital						
Income	-78		-78	-16	-56	-70.8%
Expenditure	901	80	981	353	557	-36.6%
Total Non-Capital	823	80	903	337	501	-32.7%
Capital						
Income	-159		-159		321	-100.0%
Expenditure	8,432	10	8,442	2,874	4,969	-42.2%
Total Capital	8,273	10	8,283	2,874	5,290	-45.7%
Transfers from reserves	-27,875	-175	-28,050		-2,544	-100.0%
Transfers to Reserves	19,860	1,200	21,060		-28	-100.0%
<b>Total Reserve Movements</b>	-8,016	1,025	-6,991		-2,571	-100.0%
Book Value of Assets						
Advances						
Loan Proceeds						
Loan Repayments						
Total Load Proceeds						
Net Result for Outcome	3,941	50	3,991	-9,188	-4,118	123.1%

## Outcome: Our natural and sustainable city

## Performance Indicators 2018/19

Measure	Program	Target	Result	Status	Comments
% increase in organisation energy usage each year since 2003/04 (shared with CWI)	Environmental Program	<= 5	0	Annual Measure	Tracking at 0%, with street lighting to comfortably achieve target
% increase in organisation potable water usage on 2003/04 usage (shared with CWI)	Environmental Program	<= 0		Annual Measure	Tracking 32% less consumption than same period last year, a good result. The ability to meet this target is impacted upon by the drought and harvested water storage levels.
% community satisfaction with Council services.	Waste and Recycling Program	>= 90%	96.0%	On Track	On Track to meet yearly target.
% tonnes of recycling from all domestic waste services	Waste and Recycling Program	>= 48%	44.0%	Off Track	

Catchment program	Time	Cost	Scope	Delivery date	Status	Approved budget	YTD Actual	Comments
Stormwater Asset Replacement Renewal	On Track	On Track	On Track	10/06/2019	On Track	\$3,207,516	\$984,399	2 of 16 projects have been completed. 8 projects scheduled to commence construction in Q3, and 6 projects n Q4
Ann Thorn Park Catchment Works	On Track	On Track	On Track	22/03/2019	On Track	\$960,571	\$742,508	Stage 1 construction completed.
Stormwater Improvement Works - Renewal	On Track	On Track	On Track	24/06/2019	On Track	\$662,205	\$269,446	Pit investigation and CCTV are on-going programs to be carried out through the year. Remaining projects to be completed in Q3 and Q4, which includes the project at 146 Bowden Street.
Shepherds Bay Outlet	On Track	On Track	On Track	17/06/2019	On Track	\$770,000	\$105,000	Currently in design phase. Construction works are dependent on the 146 Bowden Street Trunk Drainage Works. Works to be done in concurrence.
146 Bowden St Trunk Drainage	On Track	On Track	On Track	18/12/2019	On Track	\$963,400	\$47,767	Currently negotiating Deed of Agreement with VIVA. Design 90% complete.
Environmental program								
West Ryde Community Centre Solar Project	Action Required	On Track	Action Required	28/06/2019	At risk	\$32,000		Issue with respect to roof anchors remains unresolved. Separately RFQ has been sent out to market and site meetings held with prospective providers. Size of array system will likely be substantially reduced due to the location of existing anchors. Alternative to requirement for roof anchor points being explored.
Waste - to - Art	On Track	On Track	On Track	28/06/2019	On Track	\$34,000	\$22,612	Completed 2018 program to schedule. Delayed start to 2019 program. This project normally bridges financial years with scoping, curator engagement and workshops conducted in the first year and the competition and exhibition in the following year.
RALC Multi-Purpose Centre - Solar	Complete	Complete	Complete	21/01/2019	Complete	\$174,838	\$116,019	

Foreshore program	Time	Cost	Scope	Delivery date	Status	Approved budget	YTD Actual	Comments
Bennelong Park Groyne and Foreshore Improvement	On Track	On Track	On Track	28/06/2019	On Track	\$19,864	\$16,850	Scoping and feasibility studies complete. Stakeholder engagement with Concord Sailing Club has been finalised to confirm design and location. Detailed design is underway.
Open Space, Sport & Recreation program								
Terrys Creek Walking Trail	On Track	On Track	On Track	28/06/2019	On Track	\$459,791	\$161,055	This is the 3rd year of a 4 year project. Year 3 deliverables are on track. RFT completed and tender awarded. On-ground works to commence in Q3 for 2nd section of boardwalk upgrades.
Park & Open Space Tree Planting Program	Complete	Complete	Complete	05/11/2018	Complete	\$52,000	\$51,295	
Ryde Biodiversity Plan - Implementation	On Track	On Track	On Track	28/06/2019	On Track	\$161,510	\$26,919	Biodiversity Awareness Training completed for staff, bushland signage production underway, corridor planting sites selected, delineation sites selected, planting guide finalised, feral animals control request for fee proposal received, flora and fauna studies and reports completed.
Field of Mars Visitor Centre Road and Stormwater Disposal Works	On Track	On Track	On Track	28/06/2019	On Track	\$50,000	\$7,500	Stakeholder engagement with FOM Education Centre and RHHFFS completed. On-site meeting held. Program of works and remediation solutions determined and devised. Works to commence in March 2019
Waste and Recycling program								
Eastwood Litter Prevention Campaign	On Track	On Track	On Track	30/06/2019	On Track	\$152,654	\$45,071	
Community Problem Waste Recycling Centre	On Track	On Track	On Track	30/06/2019	On Track	\$205,125	\$205,125	Community Recycling Centre expenses are fully allocated for this financial year.
Porters Creek Feasibility Study for CRC	On Track	On Track	On Track	31/05/2019	On Track	\$50,000	\$11,200	Feasibility Study progressing. Flood study investigations to occur in Q3.
Old Landfill Sites Subsidence Program Renewal	On Track	On Track	On Track	29/03/2019	On Track	\$530,000	\$221,005	Netball Court resurfacing works to occur in Q3.
Porters Creek Precinct	On Track	On Track	On Track	30/06/2019	On Track	\$400,000	\$128,807	
Laurel Park Litter Prevention	On Track	On Track	On Track	31/05/2019	On Track	\$62,639	\$6,753	Further work to occur this FY with local businesses.
Managing Waste Reduction in Multi Unit Dwellings	On Track	On Track	On Track	30/06/2019	On Track	\$85,000	\$35,762	



### **Business opportunity and investment**

Businesses benefit from a prosperous local economy

### Summary

All projects are progressing as planned.

### **Strengthening Business Networks**

Partnerships shape business growth, investment and development

### **Macquarie Park**

Macquarie Park expands its role as a leading commercial centre and innovation district

2018/19 (\$'000)	Revised Budget	Proposed Changes	Projected Budget	Actual YTD	Budget YTD	% Variance
Base						
Income	-17		-17	-7	-8	-11.2%
Expenditure	1,443	50	1,493	790	738	7.2%
Total Base	1,427	50	1,477	783	729	7.4%
Non-Capital						
Income				3		
Expenditure	514		514	235	298	-21.1%
Total Non-Capital	514		514	238	298	-20.2%
Capital						
Income						
Expenditure	4,544	225	4,769	431	3,354	-87.2%
Total Capital	4,544	225	4,769	431	3,354	-87.2%
Transfers from reserves	-5,342	-275	-5,617		-2,238	-100.0%
Transfers to Reserves	-5		-5			
<b>Total Reserve Movements</b>	-5,347	-275	-5,622		-2,238	-100.0%
Book Value of Assets						
Advances						
Loan Proceeds						
Loan Repayments						
<b>Total Loan Proceeds</b>						
Net Result for Outcome	1,138		1,138	1,451	2,143	-32.3%

# Outcome: Our smart and innovative city

Centres and Neighbourhood program	Time	Cost	Scope	Delivery date	Status	Approved budget	YTD Actual	Comments
TMA for Macquarie Park	On Track	On Track	On Track		On Track	\$100,000		Funding for Connect Macquaire Park. Payment scheduled for Q3.
West Ryde Plaza	On Track	Action Required	On Track	31/05/2018	On Track	\$1,565,633	\$43,130	Tender Completed. Budget Adjustment required to ensure full scope is delivered. Paving, planting, street furniture on track for completion prior to Easter. Shade structures to be delivered following Easter.
Place Making Macquarie Park	On Track	On Track	On Track		On Track	\$93,000	\$55,004	Gin Distillery Pop Up events and Macqaurie Shopping Centre Christmas Pop events supported in Q2. Venture Café event scheduled for Q3.
Town Centre Upgrade implementation - Renewal	On Track	On Track	On Track		On Track	\$2,090,907	\$254,353	Tender completed. Site preparations underway. Construction schedule is very tight but currently scheduled to be completed in June.
Footpath Upgrade - Khartoum Road	On Track	On Track	On Track		On Track	\$850,000	\$127,628	Scope finalised. Works anticipated for Q4.
Community and Cultural program								
Macquarie-Ryde Futures-PhDSocial Inclusion and building resi	On Track	On Track	On Track	30/06/2019	On Track	\$15,000	\$15,000	
Economic Development program								
Economic Development Plan Implementation	On Track	On Track	On Track	28/06/2019	On Track	\$40,000	\$8,469	
Implementation of Marketing Plan	On Track	On Track	On Track	28/06/2019	On Track	\$75,000	\$52,212	Consultation for new Marketing Plan to be completed in early Q3 - draft on schedule to be completed and reported to Council in Q4.
Land Use Planning program								
Macquarie-Ryde Futures-PhD-Urban Planning	On Track	On Track	On Track		On Track	\$15,000	\$15,000	Candidate has commenced research.
Strategic City program								
Lachlan's Line - Community Facility	Complete	Complete	Complete		Complete	\$36,018	\$25,295	
Transport and Pedestrian Initiatives - Macquarie Park	On Track	On Track	On Track		On Track	\$135,000	\$59,500	
Public Art Embellishment in Macquarie Park	On Track	On Track	On Track		On Track	\$0	\$0	Project to be delivered with Shrimpton's Creek corridor upgrades.
Planting Embellishment Program - Macquarie Park	On Track	On Track	On Track		On Track	\$37,000	\$5,550	Scope finalised, plantings timed to ensure more favourable conditions.
Wireless Services and Smart Technologies Implementation in M	On Track	On Track	On Track		On Track	\$0	\$0	Project to be delivered with Upgrade to Wilga Pk.



### Summary

The majority of projects are progressing as planned, with the exception of the Integrated Transport Strategy Implementation which is delayed.

2018/19 (\$'000)	Revised Budget	Proposed Changes	Projected Budget	Actual YTD	Budget YTD	% Variance
Base						
Income	-12,533	-150	-12,683	-4,309	-4,293	0.4%
Expenditure	11,400	-177	11,223	5,300	5,736	-7.6%
Total Base	-1,133	-327	-1,460	991	1,443	-31.3%
Non-Capital						
Income	-231	90	-141	-1	-116	-99.3%
Expenditure	528	-40	488	62	289	-78.5%
Total Non-Capital	297	50	347	61	174	-64.7%
Capital						
Income	-21,637	-8,460	-30,097	-20,208	-10,567	91.2%
Expenditure	21,190	250	21,440	8,882	11,430	-22.3%
Total Capital	-448	-8,210	-8,658	-11,326	863	-1412.3%
Transfers from reserves	-20,505	-300	-20,805		-1,812	-100.0%
Transfers to Reserves	20,000	8,610	28,610			
<b>Total Reserve Movements</b>	-505	8,310	7,805		-1,812	-100.0%
Book Value of Assets						
Advances						
Loan Proceeds						
Loan Repayments						
Total Loan Proceeds						
Net Result for Outcome	-1,788	-177	-1,965	-10,274	668	-1638%

## Outcome: Our connected and accessible city

### Performance Indicators 2018/19

Measure	Program	Target	Result	Status	Comments
% community satisfaction with maintaining local roads	Poads Drogram	>= 90%		Annual	
% community satisfaction with maintaining local roads	Roads Program	<i>&gt;</i> - 90%		Measure	
# wassangs and transported by Chair Dudge, annually	Traffic C Transport Dragge	>=	25 607	Annual	11,938 passengers transported this quarter. Tracking ahead of
# passengers transported by Shop Ryder, annually	Traffic & Transport Program	38,000	25,687	Measure	target

Foreshore program	Time	Cost	Scope	Anticipated Delivery	Status	Approved Budget	YTD Actual	Comments
Seawalls/Retaining Walls Refurbishment Renewal	On Track	On Track	On Track	24/09/2019	On Track	\$1,128,044	\$832,297	Design in progress for Banjo Paterson Park and Putney Park. Banjo Paterson construction to commence in Q4, with construction being completed in 2019/20. Morrison Bay Park construction completed in Q1.
Library program								
Libraries Public PC Renewal	On Track	On Track	On Track	21/06/2019	On Track	\$70,000		Research is complete. Testing and configuration of a standard PC image is ongoing. Procurement expected in Q3 with installation in Q4
Library Public Multimedia Lab	On Track	On Track	On Track	29/03/2019	On Track	\$50,000	\$24,298	Hardware and software procurement and configuration is almost complete. Installation is awaiting completion of the multimedia lab works in February 2019.
Paths and Cycleways program								
Footpath Construction Renewal	On Track	On Track	On Track	17/06/2019	On Track	\$850,000	\$328,913	5 of 7 packages given to PDD completed. Additional works have been sent for construction in Q3 and Q4.
Field of Mars Shared Use Path	On Track	On Track	On Track	17/06/2019	On Track	\$30,000	\$13,437	Design nearing completion. Construction scheduled to commence Q4
Footpath Construction Expansion	On Track	On Track	On Track	19/06/2019	On Track	\$930,547	\$209,676	4/12 projects completed end of Q2. 4 projects to be completed in Q3, with remaining to be completed in Q4.
Cycleways Construction Expansion	On Track	On Track	On Track	28/06/2019	On Track	\$2,184,079	\$660,741	Tender completed. Works currently on hold for Herring Rd-Balaclava Rd for tree removal.
Roads program								
Bridge Upgrade / Renewal	On Track	On Track	On Track	18/09/2019	On Track	\$380,000	\$59,348	13 bridge inspections being undertaken as part of program. Currently obtaining quotes for Lucinda Street Bridge refurbishment.
Road Kerb Renewal	On Track	On Track	On Track	10/06/2019	On Track	\$4,724,432	\$1,309,571	1 of 8 roads have been completed. Remainder programmed for Q3 & Q4.
Road Resurfacing Renewal	On Track	On Track	On Track	17/06/2019	On Track	\$6,249,100	\$4,008,924	26/36 AC resurfacing jobs completed, 19/37 micorsurfacing jobs completed. Remainder programmed for construction in Q3 and Q4

Pittwater Road Upgrade (High St - Field of Mars)	On Track	On Track	On Track	28/06/2019	On Track	\$350,000	\$58,672	Multi-year project. Design and Tendering in 2018/19. Ausgrid powerpole relocation.
Flood Mitigation/Constitution Road Upgrade	On Track	On Track	On Track	10/06/2019	On Track	\$500,000	\$184,998	Multi year project. Various design still in progress. Works include signalisation of Bowden St intersection, Angas St bridge and associated developments in the area.
Kerb and Gutter Renewal	Complete	On Track	Complete	16/11/2018	On Track	\$200,000	\$162,153	Scope of works have been completed. Remainder monies to be used as part of kerb replacement where required.
Heavy Patching	On Track	On Track	On Track	10/06/2019	On Track	\$380,800	\$80,206	2/4 major heavy patching jobs have been completed.
Integrated Transport Strategy Implementation	Action Required	Action Required	On Track		Action Required	\$250,000	\$37,500	Appropriate action is being undertaken. Q2 budget adjustment has been put through for budget reduction of \$50K
Regulatory program								
School Zone Parking Officers	On Track	On Track	On Track	30/06/2019	On Track	\$216,000	\$20,900	Recruited one (1) officer in November. Will recruit again January 2019.

Traffic & Transport program	Time	Cost	Scope	Anticipated Delivery	Status	Approved Budget	YTD Actual	Comments
PAMP Implementation Works - Central, East and West Wards	On Track	On Track	On Track	28/06/2019	On Track	\$175,000	\$56,988	2 locations in Meadowbank completed. 1 location delayed due to complaint received. 6 other treatments in progress.
Road Safety Upgrades and Improvement	On Track	On Track	On Track		On Track	\$50,000	\$7,266	On track to meet yearly target
See Street Traffic Facilities Expansion	On Track	On Track	On Track		Deferred	\$25,000	\$3,750	The project has been deferred, following the announcement of an education precinct at Meadowbank TAFE. Traffic study is required
Traffic Calming Devices	On Track	On Track	On Track		On Track	\$699,467	\$417,750	On track to meet yearly target
Bus Stop Seats - new	Complete	Complete	Complete	02/10/2018	Complete	\$36,800	\$36,684	
Bus Stop DDA compliance	On Track	On Track	On Track	30/04/2019	On Track	\$198,200	\$46,070	15 of 26 locations have been completed. Remaining works programmed for Q3 and Q4.
Eastwood Traffic & Parking Study	On Track	On Track	On Track		On Track	\$227,718	\$36,025	Study in progress (Final report and Cycling review to be completed)
Traffic Facilities Renewal	On Track	On Track	On Track		On Track	\$250,000	\$57,001	On track to meet yearly target
Pedestrian Accessibility & Mobility Plan	On Track	On Track	On Track	28/06/2019	On Track	\$50,000		RFP and draft program has been developed with consultant to be engaged to complete a review of 7 town centre completed PAMP's against works completed and proposed in the LGA
Car Park Renewal	On Track	On Track	On Track	28/06/2019	On Track	\$380,000	\$57,000	REF completed. Construction of the East Parade carpark programmed for March 2019.



## An engaged, connected community

People feeling connected within their community

### Summary

All projects are now progressing as planned.

#### **Celebrating culture and heritage**

A distinct local identity built on our city's character and rich cultural heritage

### **Accessible community facilities**

Easy access to diverse cultural spaces, places and opportunities

2018/19 (\$'000)	Revised Budget	Proposed Changes	Projected Budget	Actual YTD	Budget YTD	% Variance
Base		J				
Income	-1,353		-1,353	-780	-488	59.9%
Expenditure	5,966	-44	5,922	2,982	3,087	-3.4%
Total Base	4,613	-44	4,569	2,201	2,599	-15.3%
Non-Capital						
Income		-5	-5	-1		
Expenditure	465	6	471	115	267	-57.1%
Total Non-Capital	465	2	466	113	267	-57.6%
Capital						
Income		-5	-5	-5		
Expenditure	542	6	548	246	293	-16.2%
Total Capital	542	1	543	241	293	-17.8%
Transfers from reserves	-708		-708	-36	-50	-27.6%
Transfers to Reserves	260		260			
<b>Total Reserve Movements</b>	-448		-448	-36	-50	-27.6%
Book Value of Assets						
Advances						
Loan Proceeds						
Loan Repayments						
Total Loan Proceeds						
Net Result for Outcome	5,172	-41	5,131	2,520	3,110	-19.0%

## Outcome: Our diverse and inclusive city

Centres and Neighbourhood program	Time	Cost	Scope	Delivery date	Status	Approved budget	YTD Actual	Comments
Ryde Heritage Information Centre	On Track	On Track	On Track		On Track	\$30,000	\$3,901	Scoping and preparation for next event scheduled in Q3 with event anticipated for Q4.
Community and Cultural program								
South Asian Film, Arts & Literature Festival (SAFAL)	On Track	On Track	On Track	30/06/2019	On Track	\$10,000	\$10,000	
Munch and Music	On Track	On Track	On Track	30/06/2019	Forward Planning	\$20,000		On Track to meet yearly target. Project awaiting the commencement of the new Arts and Culture position in February
Ryde Hunters Hill Symphony Orchestra	Complete	Complete	Complete	31/12/2018	Complete	\$50,000	\$50,000	Grant provided in Q2
Art Project	On Track	Action Required	On Track	30/06/2019	On Track	\$56,034		An EOI for the Mural Artist for Eastwood Walkway will be out shortly
Ryde Youth Theatre Group	On Track	On Track	On Track	30/06/2019	On Track	\$75,000	\$46,593	
Ryde Remembers - ANZAC	On Track	On Track	On Track	25/04/2019	On Track	\$10,000	\$281	Remembrance Day Service completed. ANZAC Day Service 2019 is the last service for the financial year.
Land Use Planning program								
Heritage Grants Scheme	On Track	On Track	On Track	28/06/2019	On Track	\$20,000		Further letterbox drop promoting available funding to be circulated in Q3 with grants to be administered in Q3 and 4.
Macquarie Library and Creativity Hub Design	Complete	Complete	Complete		Complete	\$113,709	\$1,350	Design completed and VPA executed.
Library program								
Library Books	On Track	On Track	On Track	30/06/2019	On Track	\$542,300	\$239,998	On track. \$44000 for the North Ryde Stack cleaning and mould rectification works transferred to the approved budget in the Q1 adjustment from Community Buildings Libraries.
Library Strategic Plan	On Track	On Track	On Track	21/06/2019	On Track	\$20,000	\$2,625	Work to date: Completion of research, presentation to ET and Councillors and first draft of the plan complete



### **Advocacy on key issues**

Achieving the best outcomes for the City of Ryde and its people

### Summary

The majority of projects are progressing well. The community Perception Study and City wide engagement processes are yet to start. Procurement Improvement has been delayed pending recruitment of project resources. Processing of claims will commence shortly now that the claims officer is now in place.

#### An engaged and informed community

Residents trust Council and feel well informed, heard, valued and involved.

### **Well Led, Financially Sustainable**

Transparent, responsible leadership and governance

2018/19 (\$'000)	Revised Budget	Proposed Changes	Projected Budget	Actual YTD	Budget YTD	% Variance
Base						
Income	-78,960	-139	-79,099	-75,812	-74,073	2.3%
Expenditure	29,040	297	29,337	12,698	13,412	-5.3%
Total Base	-49,920	157	-49,762	-63,114	-60,661	4.0%
Non-Capital						
Income				0		
Expenditure	892	200	1,092	231	503	-54.1%
Total Non-Capital	892	200	1,092	231	503	-54.1%
Capital						
Income				-474		
Expenditure	6,615	-62	6,553	2,431	3,751	-35.2%
Total Capital	6,615	-62	6,553	1,957	3,751	-47.8%
Transfers from reserves	-11,092	-138	-11,230		-1,022	-100.0%
Transfers to Reserves	32,476	100	32,576		250	-100.0%
<b>Total Reserve Movements</b>	21,384	-38	21,346		-772	-100.0%
Book Value of Assets	-1,200		-1,200	-817	-600	36.2%
Advances						
Loan Proceeds	-700		-700		-350	-100.0%
Loan Repayments	662		662	313	331	-5.5%
Total Loan Proceeds	-1,238		-1,238	-504	-619	-18.5%
Net Result for Outcome	-22,266	257	-22,008	-61,429	-57,797	6.3%

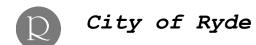
# **Outcome: Our Open and Progressive City**

## Performance Indicators 2018/19

Measure	Program	Target	Result	Status	Comments
% of calls to the Customer Call Centre resolved at the first point of contact	Customer and Community Relations Program	>= 85%		Annual Measure	
Number of known breaches of statutory/council policy requirements	Governance and Civic Program	0	0.0%	On Track	
% returns over benchmark (Bloomberg rate)	Internal Corporate Services Program	>= 0.85%	1.2%	On Track	As per December 2018 Investment Report
Forecasted Project Completion - Baseline vs Actual	Internal Corporate Services Program	>= 85%	91.0%	On Track	The running percentage reduced during the quarter due to production issues with preservex (extends the remaining life of roads). Program still on track to meet end of the year performance indicator of 85%


Community and Cultural program	Time	Cost	Scope	Delivery date	Status	Approved budget	YTD Actual	Comments
White Ribbon Accreditation Project	On Track	On Track	On Track	30/06/2019	On Track	\$18,000		Accreditation fee due in Q3
Customer and Community Relations program								
Community Perception Study	Action Required	Action Required	Action Required	30/06/2019	Forward Planning	\$35,000		Will be used for consultation on the communities perception on communication and engagement.
City Wide Engagements	Action Required	Action Required	Action Required	30/06/2019	Forward Planning	\$30,000		For the engagement of the Communications and Engagement Strategy review
Governance and Civic program								
Provision of Councillor Equipment					Complete	\$11,895		
Procurement Improvement	Action Required	On Track	On Track	30/06/2019	Not Started	\$100,000		Delayed start. Recruiting for project resources now.

Internal Corporate Services program	Time	Cost	Scope	Delivery date	Status	Approved budget	YTD Actual Comments
Information Technology Expansion	On Track	Action Required	On Track	30/06/2019	On Track	\$100,000	Progressing as planned with eLearning and Video Conferencing well advanced. \$17,099 Online Customer Service tool (e-chat) yet to commence. Video Conferencing budget overrun (\$5K = 16%) will be managed within existing budgets
Information Technology Renewals	Action Required	Action Required	On Track	30/06/2019	Action Required	\$1,228,255	\$292,065 Renewal Cluster progress has been affected by resource changes, capacity constraints and unallocated budgets. Re-planning to occur in January.
Fit For The Future Action Plan Implementation	On Track	On Track	On Track	30/06/2019	On Track	\$110,000	Funds being used to undertake Best Value Reviews.
Plant & Fleet Purchases	On Track	On Track	On Track	30/06/2019	On Track	\$3,200,000	\$1,612,853
Office Fitout - North Ryde Office and Top Ryde Office					Complete	\$129,036	\$19,927
Open Space, Sport & Recreation program							
Facility Software Upgrade	On Track	On Track	On Track		On Track	\$106,611	Integration of EFTPOS Terminals still outstanding. Familiarity with reporting \$65,100 features improving - Finance has the capacity to run reports independent of RALC. Integration into Tech1 still requires macro upload from a "csv" file.
Organisational Development program							
Intranet Upgrade	On Track	On Track	On Track	31/12/2019	Forward Planning	\$30,000	All content on the Infonet has been copied over. Discussions occurring with suppliers for a new platform, to be implemented pending the TRIM upgrade.
HR Advisor - Projects	On Track	On Track	On Track		On Track	\$100,000	\$50,004
Property Portfolio program							
Operational Building Renewal	On Track		On Track		On Track	\$52,900	\$7,935 Minor works scheduled
Corporate Buildings Renewals	On Track		On Track		On Track	\$40,000	\$6,000
Commercial Buildings Renewal	On Track		On Track		On Track	\$100,000	\$15,000 Minor works scheduled
741 Victoria Road	On Track		On Track		On Track	\$100,000	
Civic Centre- Essential Renewal	On Track	On Track	On Track		On Track	\$61,754	
Ryde Central	On Track	On Track	On Track	31/03/2019	On Track	\$334,238	\$155,729 Project Development Manager, Architect, Demand Analysis and QS Consultants have all been commissioned with works progressing as planned.
33-35 Blaxland Road	On Track	On Track	On Track		On Track	\$1,300,000	
Regulatory program  Mobile Field Worker App - Health and Building Compliance	On Track	On Track	On Track	28/06/2019	On Track	\$154,787	User acceptance testing is underway. MERIT system integration upgrade close to completion. TRIM integration is testing well. Tech 1 integration in progress. Health Manager expected to go live 1 April 2019 and Building Manager expected to go live 1 May 2019. User training to be scheduled.
Risk Management program							
Additional Safehold Modules	On Track	On Track	On Track	30/06/2019	Forward Planning	\$50,000	Held meeting with Safehold representatives (and IT) and they demonstrated a new mobile application that they have been developing. This looks very promising and will deliver current shortfalls with Safehold (no mobile application). Anticipated delivery by 30 June 2019
Claims Officer	On Track	On Track	On Track	05/11/2018	Forward Planning	\$75,000	Claims officer role has been filled and is undertaking role. Flag that a carryover \$19,380 will be required due to delays in recruitment of this role which resulted in a delayed commencement date



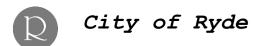
Reserves Listing Report

Natural Account	Description	18/19 Opening Balance	Budget To Reserve	Budget From Reserve	18/19 Budget Result	Review To Reserve	Review From Reserve	18/19 Review Result
93001 - Inte	ernally Restricted Revenues							
8301	Stockland Creche Contribution							
8302	Voluntary Planning Agreement Reserve	9,840,563.56	282,100.00	-2,319,016.00	7,803,647.56			7,803,647.56
8303	Accommodation Reserve	11,183,625.18		-2,414,026.00	8,769,599.18			8,769,599.18
8304	Asset Replacement Reserve	19,156,808.70	6,639,390.00	-9,160,585.00	16,635,613.70		61,754.00	16,697,367.70
8305	Plant Replacement Reserve	3,299,694.84	3,240,540.00	-3,534,714.00	3,005,520.84			3,005,520.84
8306	Ryde Aquatic Leisure Centre Reserve	3,373,772.99	4,361,440.00	-5,499,091.00	2,236,121.99			2,236,121.99
8308	Public Art Reserve	15,279.00			15,279.00			15,279.00
8309	Council Election Reserve	117,005.10	220,000.00		337,005.10			337,005.10
8310	Risk Rebate Reserve	•			•			
8311	Investment Property Reserve	21,564,672.67	120,000.00	-890,800.00	20,793,872.67			20,793,872.67
8312	Ryde Central Reserve	12,765,339.87	4,874,000.00	-353,724.00	17,285,615.87		-250,000.00	17,035,615.87
8313	Community Grants Reserve	258,844.00			258,844.00			258,844.00
8314	Carryover Works Reserve	49,933.53		-49,934.00	-0.47			-0.47
8315	Synthetic Sports Surface Reserve	169,063.02	260,000.00	-60,000.00	369,063.02			369,063.02
8316	Transport & Pedestrian Initiatives MP Reserve	144,536.62		-135,000.00	9,536.62	150,000.00		159,536.62
8317	Merger and Transition Reserve	299,200.53		-150,000.00	149,200.53			149,200.53
8318	Porters Creek Reserve							
8319	Insurance Fluctuation Reserve	650,000.00		-200,000.00	450,000.00	100,000.00		550,000.00
8320	WHS & Injury Management Reserve	194,736.55		-145,000.00	49,736.55			49,736.55
8321	Public Domain Plan Reserve							
8322	Planning Proposal Reserve	243,905.15	30,000.00	-150,000.00	123,905.15	-30,000.00	40,120.00	134,025.15
8323	Macquarie University VPA Reserve	273,053.67			273,053.67			273,053.67
8340	Affordable Housing Reserve		30,000.00	-5,000.00	25,000.00	50,000.00	-50,000.00	25,000.00
8341	Workers Compensation Reserve	500,000.00	949,760.00		1,449,760.00			1,449,760.00
	Total Internally Restricted Revenues	84,100,034.98	21,007,230.00	-25,066,890.00	80,040,374.98	270,000.00	-198,126.00	80,112,248.98
93002 - Inte	ernally Restricted Liabilities							
8327	Employee Leave Entitlements Reserve	4,751,907.00			4,751,907.00			4,751,907.00
8328	Refundable Deposits Reserves	15,156,798.13			15,156,798.13			15,156,798.13
8329	Interest on Refundable Deposits Reserve	377,366.19			377,366.19			377,366.19
	Total Internally Restricted Liabilities	20,286,071.32			20,286,071.32			20,286,071.32



Reserves Listing Report

		Balance	Reserve	Budget From Reserve	Result	Review To Reserve	Review From Reserve	18/19 Review Result
	n 7.11 Contribution Reserves							
8351 Cd	ommunity & Cultural Facilities Reserve	15,491,100.93	5,770,520.00	-742,487.00	20,519,133.93	2,000,000.00		22,519,133.93
8352 Op	pen Space & Recreation Facilities Reserve	57,302,776.14	13,450,630.00	-9,125,434.00	61,627,972.14	5,000,000.00	-165,000.00	66,462,972.14
8353 Rd	oads & Traffic Management Facilities Reserve	-89,466.00	1,874,430.00	-5,662,580.00	-3,877,616.00	800,000.00	-287,500.00	-3,365,116.00
8354 St	formwater Management Facilities Reserve	3,798,600.74	617,750.00	-3,870,820.00	545,530.74	600,000.00		1,145,530.74
8355 Se	ection 7.11 Plan Administration Reserve	29,104.61	90,050.00	-145,960.00	-26,805.39	60,000.00	-50,000.00	-16,805.39
	Total Section 7.11 Contribution Reserves	76,532,116.42	21,803,380.00	-19,547,281.00	78,788,215.42	8,460,000.00	-502,500.00	86,745,715.42
02004 Other I	External Restrictions							
	omestic Waste Management Reserve	12,082,788.98	19,743,600.00	-20,414,614.00	11,411,774.98	1,200,000.00	-85,000.00	12,526,774.98
	acquarie Park Corridor Special Rate Reserve	1,994,357.46	1,461,760.00	-1,969,760.00	1,486,357.46		37,500.00	1,523,857.46
	tormwater Management Service Charge Reserve	1,221,878.83	1,046,990.00	-946,575.00	1,322,293.83			1,322,293.83
	ale of Roads Reserve	259,000.00			259,000.00			259,000.00
	fordable Housing Contribution	138,910.00			138,910.00			138,910.00
	frastructure Special Rate Reserve	974,017.97	12,120,530.00	-12,267,793.00	826,754.97		-60,000.00	766,754.97
8383 14	46 Bowden St Trunk Drainage Court Settlement	963,400.00		-963,400.00				
	Total Other External Restrictions	17,634,353.24	34,372,880.00	-36,562,142.00	15,445,091.24	1,200,000.00	-107,500.00	16,537,591.24
93005 - Unove	ended Grants Reserves							
	Exp Grant - Home Modification & Maintenance	31,234.44	33,120.00		64,354.44			64,354.44
	/Exp Grant - Volunteer Referral Agency	56,395.11	60,830.00	000 000 00	117,225.11			117,225.11
	/Exp Grant - Library Subsidy	4 000 440 00	260,000.00	-260,000.00				
	/Exp Grant - Financial Assistance Grants	1,260,410.00		-1,260,410.00				
	/Exp Grant - Road Services Unit Management	466,179.00		-466,179.00				
	/Exp Grant - Macquarie Park Master Plan	000.00			000.00			200 02
	/Exp Grant - WASIP	220.86			220.86			220.86
	/Exp Grant - Vacation Care Program Grant /Exp Grant - Curzon St/ Smith St Pedestrian (RT	5,253.73			5,253.73			5,253.73
	Exp Grant - Curzon St/ Smith St Pedestrian (R) /Exp Grant - Vimiera Road Traffic Facilities Rene							
	Exp Grant - Virniera Road Tranic Facilities Rene Exp Grant - M2 Advertising Public Benefit (RMS)	36,738.00			36,738.00			36,738.00
	Exp Grant - M2 Advertising Fublic Benefit (King)  (Exp Grant - Rowe St Eastwood Traffic Calming)	30,730.00			30,7 30.00			30,730.00



Reserves Listing Report

Natural Account	Description	18/19 Opening Balance	Budget To Reserve	Budget From Reserve	18/19 Budget Result	Review To Reserve	Review From Reserve	18/19 Review Result
8455	U/Exp Grant - Planning for Ageing Population	4,560.00	71000770	71000770	4,560.00	riocoi vo	riocci vo	4,560.00
8458	U/Exp Grant - Macquarie Park - Property	6,000,000.10		-6,000,000.00	0.10			0.10
8459	U/Exp Grant - Restoring Blue Gum High in Denisto				156.83			156.83
8461	U/Exp Grant - Better Waste & Recycling Fund	63,530.00	143,790.00	-114,654.00	92,666.00		-80,000.00	12,666.00
8462	U/Exp Grant - Agincourt and Balaclava Rd TCS	·					•	
8463	U/Exp Grant - Ivan Hoe Estate Collective Impact	20,000.00			20,000.00			20,000.00
8464	U/Exp Grant - CDAT							
8465	U/Exp Grant - Blaxland Road SUP - Stage 3 (RMS							
8466	U/Exp Loan - LIRS Phase 1							
8467	U/Exp Loan - LIRS Phase 2							
8468	U/Exp Grant - Ryde Remembers (ANZAC)							
8469	U/Exp Grant - NSW Youth Council Conference							
8470	U/Exp Grant - Shrimptons Creek Corridor Embellis	2,774,736.82		-2,774,737.00	-0.18			-0.18
8471	U/Exp Grant - Morrison Rd LATM							
8472	U/Exp Grant - Laurel Park Litter Prevention	27,739.00	-27,739.00					
8473	U/Exp Grant - NSW Small Business	5,000.00	-5,000.00					
8474	U/Exp Grant - OLG		1,450,000.00		1,450,000.00			1,450,000.00
8475	U/Exp Grant - Bennelong Park Groyne and Foresh	10,864.00		-10,864.00				
8476	U/Exp Grant - Pedestrian Accessibility & Mobility F	751.21			751.21			751.21
8477	U/Exp Grant - LEP Accelerated					100,000.00		100,000.00
	Total Unexpended Grants Reserves	10,763,769.10	1,915,001.00	-10,886,844.00	1,791,926.10	100,000.00	-80,000.00	1,811,926.10
Intomolilo								
Internal Loa	ans							
8901	Internal Loan - RALC Reserve	-2,078,337.71	65,450.00		-2,012,887.71			-2,012,887.71
	Total Internal Loans	-2,078,337.71	65,450.00		-2,012,887.71			-2,012,887.71
TOTAL RES	SEDVES	207,238,007.35	79,163,941.00	-92,063,157.00	194,338,791.35	10,030,000.00	-888,126.00	203,480,665.35

		Approved		Proposed	
		Budget 2018/2019	Actual 2018/2019	Changes 2018/2019	Comments
Organisational Development program					
4930769 Best Value Review -Traffic Transport and Development	NCP Exp			50,000	Funding to be transferred from Fit For The Future Action Plan Implementation project to Best Value Review project
4930769 Best Value Review -Traffic Transport and Development	From Res			(50,000)	Neview project: Funding to be transferred from Fit For The Future Action Plan Implementation project to Best Value Review project
Total Organisational Development program					Neview project
Risk Management program					
1611211 Risk Management	Op Inc	(32,210)	(96,874)	(100,000)	Increase the budget to reflect additional Mutual Performance rebate received
1711570 Tenders and Contract Management OPEX	Op Inc	(5,580)	(1,360)		To align the motor vehicle budget
1011511 Legal 1611139 Internal Audit	Op Exp	281,220	341,396 35,007		Increase the budget doe to major court and contract matters pending and contract reviews
611139 Internal Audit 611139 Internal Audit	Op Exp Op Exp	131.360	67,665		Transfer from Consultants Fees to Casual Staff budget Transfer from Consultants Fees to Casual Staff budget
711570 Tenders and Contract Management OPEX	Ор Ехр	11,770	3,900		To align the motor vehicle budget
······· <del>·</del>					Transfer the additional Mutual Performance rebate to reserves
611211 Risk Management	To Res				
1611211 Risk Management  Total Risk Management program  Community and Cultural program	To Res			246,350	Transfer the datational violation reformance results to reserves
Total Risk Management program  Community and Cultural program		(50,000)	(40.730)	246,350	
Cotal Risk Management program  Community and Cultural program  i5030 Income - Affordable Housing	Op Inc	(50,000)	(40,726)	<b>246,350</b> (30,000)	Income is higher than expected income due additional units
Total Risk Management program  Community and Cultural program  5030 Income - Affordable Housing  3030 Oper - Affordable Housing	Op Inc Op Exp	(50,000) 20,000	(40,726) 33,358	(30,000) 30,000	Income is higher than expected income due additional units Increase expenses budget due additional units
Cotal Risk Management program  Community and Cultural program  5030 Income - Affordable Housing 3030 Oper - Affordable Housing 3030 Oper - Affordable Housing	Op Inc Op Exp From Res	20,000		(30,000) 30,000 (50,000)	Income is higher than expected income due additional units Increase expenses budget due additional units Increase expenses budget due additional units
total Risk Management program  Community and Cultural program  5030 Income - Affordable Housing 3030 Oper - Affordable Housing	Op Inc Op Exp			(30,000) 30,000 (50,000) 20,000	Income is higher than expected income due additional units Increase expenses budget due additional units Increase expenses budget due additional units Correction Source Funding
Community and Cultural program  5030 Income - Affordable Housing 3030 Oper - Affordable Housing 3030 Income - Affordable Housing	Op Inc Op Exp From Res To Res	(20,000)		(30,000) 30,000 (50,000) 20,000 30,000	Income is higher than expected income due additional units Increase expenses budget due additional units Increase expenses budget due additional units
Total Risk Management program  Community and Cultural program  5030 Income - Affordable Housing 3030 Oper - Affordable Housing 3030 Oper - Affordable Housing 3030 Oper - Affordable Housing 3030 Income - Affordable Housing 5030 Income - Affordable Housing 811127 Home Modification & Maintenance	Op Inc Op Exp From Res To Res To Res Op Inc Op Exp	20,000 (20,000) 50,000	33,358	(30,000) 30,000 (50,000) 20,000 30,000 40,000	Income is higher than expected income due additional units Increase expenses budget due additional units Increase expenses budget due additional units Correction Source Funding Income is higher than expected income due additional units
Community and Cultural program  Sommunity and Cultural program	Op Inc Op Exp From Res To Res To Res Op Inc Op Exp Op Exp	20,000 (20,000) 50,000 (87,840) 434,850 122,540	(24,383) 236,329 14,361	(30,000) 30,000 (50,000) 20,000 30,000 40,000 106,500 5,000	Income is higher than expected income due additional units Increase expenses budget due additional units Increase expenses budget due additional units Correction Source Funding Income is higher than expected income due additional units Service requests is lower than expected Savings made in community libraries to fund community building Hired. Increase the budget for Skate Park Launch as per Council Resolution
Community and Cultural program  Solution Solutio	Op Inc Op Exp From Res To Res Op Inc Op Exp Op Exp Op Exp	20,000 (20,000) 50,000 (87,840) 434,850	(24,383) 236,329	(30,000) 30,000 (50,000) 20,000 40,000 106,500 5,000 (40,000)	Income is higher than expected income due additional units Increase expenses budget due additional units Increase expenses budget due additional units Correction Source Funding Income is higher than expected income due additional units Service requests is lower than expected Savings made in community libraries to fund community building Hired. Increase the budget for Skate Park Launch as per Council Resolution
Community and Cultural program  Solution Solutio	Op Inc Op Exp From Res To Res To Res Op Inc Op Exp Op Exp	20,000 (20,000) 50,000 (87,840) 434,850 122,540	(24,383) 236,329 14,361	(30,000) 30,000 (50,000) 20,000 40,000 5,000 (40,000) (4,546)	Income is higher than expected income due additional units Increase expenses budget due additional units Increase expenses budget due additional units Correction Source Funding Income is higher than expected income due additional units Service requests is lower than expected Savings made in community libraries to fund community building Hired. Increase the budget for Skate Park Launch as per Council Resolution Service requests is lower than expected Grant received for WW1 House Names Ryde & Eastwood project
Community and Cultural program  S5030 Income - Affordable Housing S3030 Oper - Affordable Housing S5030 Income - Affordable Housing S5030 Income - Affordable Housing S811127 Home Modification & Maintenance S3101 Oper - Community Buildings - Hired S410000 Events- Community S811127 Home Modification & Maintenance S330758 WW1 House Names Ryde & Eastwood	Op Inc Op Exp From Res To Res Op Inc Op Exp Op Exp Op Exp	20,000 (20,000) 50,000 (87,840) 434,850 122,540	(24,383) 236,329 14,361	(30,000) 30,000 (50,000) 20,000 40,000 5,000 (40,000) (4,546)	Income is higher than expected income due additional units Increase expenses budget due additional units Increase expenses budget due additional units Correction Source Funding Income is higher than expected income due additional units Service requests is lower than expected Savings made in community libraries to fund community building Hired. Increase the budget for Skate Park Launch as per Council Resolution
Community and Cultural program  S5030 Income - Affordable Housing S3030 Oper - Affordable Housing S5030 Income - Affordable Housing S5031 Income - Affordable Housing S6811127 Home Modification & Maintenance S681101 Oper - Community Buildings - Hired S6410000 Events- Community S6811127 Home Modification & Maintenance S7330758 WW1 House Names Ryde & Eastwood S7330758 WW1 House Names Ryde & Eastwood S7330758 WW1 House Names Ryde & Eastwood S6442873 ANZAC and Remembrance Memorial	Op Inc Op Exp From Res To Res To Res Op Inc Op Exp Op Exp Op Exp NCP Inc	20,000 (20,000) 50,000 (87,840) 434,850 122,540	(24,383) (24,383) 236,329 14,361 36,739 (4,546)	(30,000) 30,000 (50,000) 20,000 40,000 106,500 5,000 (40,000) (4,546) 6,060	Income is higher than expected income due additional units Increase expenses budget due additional units Increase expenses budget due additional units Correction Source Funding Income is higher than expected income due additional units Service requests is lower than expected Savings made in community libraries to fund community building Hired. Increase the budget for Skate Park Launch as per Council Resolution Service requests is lower than expected Grant received for WW1 House Names Ryde & Eastwood project Budget for WW1 House Names Ryde & Eastwood project
Community and Cultural program  S5030 Income - Affordable Housing S3030 Oper - Affordable Housing S5030 Income - Affordable Housing S5030 Income - Affordable Housing S5031 Income - Affordable Housing S5030 Income - Affordable Housing S5030 Income - Affordable Housing S5031 Income - Affordable Housing S5031 Home Modification & Maintenance S3011 Oper - Community Buildings - Hired S410000 Events- Community S611127 Home Modification & Maintenance S730758 WW1 House Names Ryde & Eastwood S730758 WW1 House Names Ryde & Eastwood S730758 WW1 House Names Ryde & Eastwood S730758 ANZAC and Remembrance Memorial	Op Inc Op Exp From Res To Res To Res Op Inc Op Exp Op Exp Op Exp NCP Inc NCP Exp	20,000 (20,000) 50,000 (87,840) 434,850 122,540	33,358 (24,383) 236,329 14,361 36,739	(30,000) 30,000 (50,000) 20,000 30,000 40,000 (50,000) (40,000) (4,546) 6,060 (4,546)	Income is higher than expected income due additional units Increase expenses budget due additional units Increase expenses budget due additional units Correction Source Funding Income is higher than expected income due additional units Service requests is lower than expected Savings made in community libraries to fund community building Hired. Increase the budget for Skate Park Launch as per Council Resolution Service requests is lower than expected Grant received for WW1 House Names Ryde & Eastwood project Budget for WW1 House Names Ryde & Eastwood project which includes CoRcontribution to be transferred from Library Promotions
Community and Cultural program  55030 Income - Affordable Housing 53030 Oper - Affordable Housing 53030 Oper - Affordable Housing 53030 Oper - Affordable Housing 53030 Income - Affordable Housing 53030 Income - Affordable Housing 55030 Income - Affordable Housing 6811127 Home Modification & Maintenance 633101 Oper - Community Buildings - Hired 6410000 Events- Community 6811127 Home Modification & Maintenance 7330758 WW1 House Names Ryde & Eastwood 7330758 WW1 House Names Ryde & Eastwood 6442873 ANZAC and Remembrance Memorial	Op Inc Op Exp From Res To Res To Res Op Inc Op Exp Op Exp Op Exp NCP Inc NCP Exp Cap Inc	20,000 (20,000) 50,000 (87,840) 434,850 122,540	(24,383) (24,383) 236,329 14,361 36,739 (4,546)	(30,000) 30,000 (50,000) 20,000 30,000 40,000 (50,000) (40,000) (4,546) 6,060 (4,546)	Income is higher than expected income due additional units Increase expenses budget due additional units Increase expenses budget due additional units Correction Source Funding Income is higher than expected income due additional units Service requests is lower than expected Savings made in community libraries to fund community building Hired. Increase the budget for Skate Park Launch as per Council Resolution Service requests is lower than expected Grant received for WW1 House Names Ryde & Eastwood project Budget for WW1 House Names Ryde & Eastwood project Endit of the WW1 House Names Ryde & Eastwood project Budget for WW1 House Names Ryde & Eastwood project which includes CoRcontribution to be transferred from Library Promotions Additional grant received for ANZAC and Remembrance Memorial project
Community and Cultural program  55030 Income - Affordable Housing 53030 Oper - Affordable Housing 53030 Oper - Affordable Housing 53030 Oper - Affordable Housing 55030 Income - Affordable Housing 55030 Income - Affordable Housing 55030 Income - Affordable Housing 6811127 Home Modification & Maintenance 63101 Oper - Community Buildings - Hired 6410000 Events- Community 6811127 Home Modification & Maintenance 7330758 WW1 House Names Ryde & Eastwood 6442873 WW1 House Names Ryde & Eastwood 6442873 ANZAC and Remembrance Memorial 6442873 ANZAC and Remembrance Memorial 655030 Income - Affordable Housing 656030	Op Inc Op Exp From Res To Res To Res Op Inc Op Exp Op Exp Op Exp NCP Inc NCP Exp Cap Inc	20,000 (20,000) 50,000 (87,840) 434,850 122,540	(24,383) (24,383) 236,329 14,361 36,739 (4,546)	(30,000) 30,000 (50,000) 20,000 40,000 5,000 (40,000) (4,546) 6,060 (4,546) 5,618	Income is higher than expected income due additional units Increase expenses budget due additional units Increase expenses budget due additional units Correction Source Funding Income is higher than expected income due additional units Service requests is lower than expected Savings made in community libraries to fund community building Hired. Increase the budget for Skate Park Launch as per Council Resolution Service requests is lower than expected Grant received for WW1 House Names Ryde & Eastwood project Budget for WW1 House Names Ryde & Eastwood project Ended to the contribution to be transferred from Library Promotions Additional grant received for ANZAC and Remembrance Memorial project
Total Risk Management program  Community and Cultural program  55030 Income - Affordable Housing 53030 Oper - Affordable Housing 53030 Oper - Affordable Housing 53030 Oper - Affordable Housing 55030 Income - Affordable Housing 55030 Income - Affordable Housing 6811127 Home Modification & Maintenance 63101 Oper - Community Buildings - Hired 6410000 Events- Community 6811127 Home Modification & Maintenance 7330758 WW1 House Names Ryde & Eastwood	Op Inc Op Exp From Res To Res To Res Op Inc Op Exp Op Exp Op Exp NCP Inc NCP Exp Cap Inc	20,000 (20,000) 50,000 (87,840) 434,850 122,540	(24,383) (24,383) 236,329 14,361 36,739 (4,546)	(30,000) 30,000 (50,000) 20,000 30,000 40,000 (50,000) (40,000) (4,546) 6,060 (4,546) 5,618	Income is higher than expected income due additional units Increase expenses budget due additional units Increase expenses budget due additional units Correction Source Funding Income is higher than expected income due additional units Service requests is lower than expected Savings made in community libraries to fund community building Hired. Increase the budget for Skate Park Launch as per Council Resolution Service requests is lower than expected Grant received for WW1 House Names Ryde & Eastwood project Budget for WW1 House Names Ryde & Eastwood project Ended to the contribution to be transferred from Library Promotions Additional grant received for ANZAC and Remembrance Memorial project

Approved Budget	Actual	Proposed Changes	
2018/2019	2018/2019	2018/2019 Comments	

#### Open Space, Sport & Recreation program

2411051 CLASS	Ор Ехр	67,650		(67,650) Budget is no longer required as software has been replaced
2411581 RALC / Facilities / Parks Software License Fees	Ор Ехр	20,000		(20,000) Budget decreased because Year 1 fees are covered under project
7730752 Development of Parks Plans of Management	NCP Inc		(30,000)	(30,000) NSW Government Grant Funding to assist in the preparation of Parks Plans of Management
7730752 Development of Parks Plans of Management	NCP Exp	241,873		30,000 NSW Government Grant Funding to assist in the preparation of Parks Plans of Management
51028 Passive Parks Expansion and Improvement	Cap Inc	(1,000,000)	(565,000)	(15,000) Cricket NSW Grant Funding for Morrison Bay Park Cricket Nets
51028 Passive Parks Expansion and Improvement	Сар Ехр	2,742,431	586,253	15,000 Cricket NSW Grant Funding for Morrison Bay Park Cricket Nets
7540026 Street Tree Planting Program	Сар Ехр	90,000		(10,000) Savings made within Street Tree Planting Program to fund additional costs incurred for Park Tree Planting Program
7540027 Park & Open Space Tree Planting Program	Сар Ехр	52,000		10,000 Savings made within Street Tree Planting Program to fund additional costs incurred for Park Tree Planting Program
50012 Sportsfield Renewal & Upgrade Renewal	Сар Ехр	1,000,000	445,678	Funding identified in previous financial year not expended due to late invoice & savings made from 60,000 Playground Renewal and Upgrade to fund additional costs to removal of contaminated materials required at Meadowbank Park
50012 Sportsfield Renewal & Upgrade Renewal	From Res	(1,000,000)		Funding identified in previous financial year not expended due to late invoice & savings made from (60,000) Playground Renewal and Upgrade to fund additional costs to removal of contaminated materials required at Meadowbank Park
50016 Playground Renewal & Construction Renewal	Сар Ехр	1,380,804	822,763	(60,000) Savings made within program to fund additional cost incurred for Morrison Bay park Field 3 and removal of contaminated material at Meadowbank Park field 10
50016 Playground Renewal & Construction Renewal	From Res	(1,273,304)		60,000 Savings made within program to fund additional cost incurred for Morrison Bay park Field 3 and removal of contaminated material at Meadowbank Park field 10
7540026 Street Tree Planting Program	From Res	(90,000)		Savings made within Street Tree Planting Program to fund additional costs incurred for Park Tree Planting Program
7540027 Park & Open Space Tree Planting Program	From Res	(52,000)		(10,000) Savings made within Street Tree Planting Program to fund additional costs incurred for Park Tree Planting Program
Total Open Space, Sport & Recreation program				(87,650)

#### Centres and Neighbourhood program

4141893 West Ryde Plaza	Сар Ехр	1,565,633		225,000	Additional funds needed due to latent conditions (Unknown Services and Sydney Water Requirements) and design changes
4141893 West Ryde Plaza	From Res	(535,633)		(225,000)	Additional funds needed due to latent conditions (Unknown Services and Sydney Water Requirements) and design changes
Total Centres and Neighbourhood program			_		

Budget Actual Changes 2018/2019 2018/2019 Comments	Approved		Proposed	
2018/2019 2018/2019 2018/2019 Comments	Budget	Actual	Changes	
	2018/2019	2018/2019	2018/2019 Comments	

#### Library program

7010528 2 Graf Avenue - West Ryde Library	Ор Ехр	497,400	271,490	(19,000) Salaries and wages savings brought to account.
7010529 45 West Parade (Cnr Hillview Road) - Eastwood Library	Ор Ехр	470,610	279,654	(1,000) Salaries and wages savings brought to account.
7011150 Library Support Services	Ор Ехр	1,826,630	1,047,754	(27,000) Salaries and wages savings brought to account.
53026 Oper - Community Buildings - Libraries	Ор Ехр	516,900	202,212	(68,160) Savings made in community libraries to fund community building Hired
54026 Maint - Community Buildings - Libraries	Ор Ехр	289,460	152,562	(38,340) Savings made in community libraries to fund community building Hired
7311196 Promotions	Ор Ехр	26,330	7,972	(1,514) Budget transfer to WW1 House Names Ryde & Eastwood project
Total Library program				(155,014)

#### Internal Corporate Services program

1311025	Business Rates	Op Inc	(15,433,320)	(15,726,802)	(65,490)	Increase the budget to reflect the actuals.
2311001	WHS Development and Management	Op Inc	(66,100)	(35,551)	22,000	Adjustment premium for the period 31 July 2016 to 31 July 2017
1211001	Finance Administration	Ор Ехр			20,000	Consultant fees for fix TechOne issues
1211109	Finance Controlled Items	Ор Ехр	(46,170)		46,170	Salaries and wages savings brought account
1211463	Finance - Financial Accounting - Administration	Ор Ехр	289,450	87,826	(27,761)	Salaries and wages savings brought account
2111207	Recruitment	Ор Ехр	13,550	7,525	6,000	Budget for LinkedIn Careers Page
2411001	Information Technology Services Administration	Ор Ехр	5,820	22,643	24,180	Increase budget to reflect actual costs. Original Budget for FY18/19 should have been increased to reflect or previous year.
2411001	Information Technology Services Administration	Ор Ехр		41,041	61,720	Increase the budget to cover termination payment
2411001	Information Technology Services Administration	Ор Ехр	87,720	45,185	54,800	Increase budget for additional contracting services: Council Chamber Audio Visual; Citrix (remote access); Ezescan (document, scanning)
2411015	Autodesk (AEC Systems)	Ор Ехр		58,583	43,300	Increase budget due to changed software licence model and additional licences
2411082	Directory Listing	Ор Ехр	20,600		(19,000)	Budget reduced to align with previous year actuals and current year actuals
2411180	Uplinx Telephony Maintenance	Ор Ехр	58,000	32,281	4,000	Budget increased due to annual uplifter actuals and current year actuals.
2411241	Telecommunications - Data Lines	Ор Ехр	273,480	116,420	(27,000)	Budget reduced to align with previous year actuals and expected current year actuals
2411256	Virus Protection	Ор Ехр	17,970	48,920	52,833	Budget increased due to software licence model change and additional software for improved protection
2411558	EzeScan - Annual Software Maintenance	Ор Ехр	20,250	33,899	18,000	Budget increased due to additional licences
2411579	Adobe License Fees	Ор Ехр	25,270	45,592	28,230	Budget increased due to additional licences required for existing and new staff
1130675	Fit For The Future Action Plan Implementation	NCP Exp	110,000		(50,000)	Funding to be transferred to Best Value Review -Traffic Transport and Development project
1130675	Fit For The Future Action Plan Implementation	From Res	(110,000)		50,000	Funding to be transferred to Best Value Review -Traffic Transport and Development project
Total Inte	ernal Corporate Services program				241,982	

Approved		Proposed	
Budget	Actual	Changes	
2018/2019	2018/2019	2018/2019 Comments	

#### Governance and Civic program

2411306 InfoCouncil	Ор Ехр	26,400	(10,400) Budget reduced to align with previous year actuals and expected current year actuals
Total Governance and Civic program			(10,400)

### Land Use Planning program

Total Land Use Planning program				
4130268 LEP Review Project	To Res			100,000 Unspent grant to be transferred to Reserve
4111500 Planning Proposal	To Res	30,000		(30,000) Adjustment to Planning Proposal income to reflect Moratorium on applications
4111221 Section 7.11 Capital Income-Roads	To Res	90,050		60,000 Transfer the Section 7.11 Contribution to Reserves
4111221 Section 7.11 Capital Income-Roads	To Res	617,750		600,000 Transfer the Section 7.11 Contribution to Reserves
4111221 Section 7.11 Capital Income-Roads	To Res	1,874,430		800,000 Transfer the Section 7.11 Contribution to Reserves
4111221 Section 7.11 Capital Income-Roads	To Res	13,450,630		5,000,000 Transfer the Section 7.11 Contribution to Reserves
4111221 Section 7.11 Capital Income-Roads	To Res	3,967,140		2,000,000 Transfer the Section 7.11 Contribution to Reserves
4130268 LEP Review Project	From Res	(150,000)		150,000 Adjust source funding
4111521 Developer Contributions OPEX	From Res	(145,960)		(50,000) Increase the budget for preparation of Section 7.11 Plan drafting and exhibition
4111500 Planning Proposal	From Res			(109,880) Adjustment to Planning Proposal income to reflect Moratorium on applications.
4111221 Section 7.11 Capital Income-Roads	Cap Inc	(90,050)	(159,941)	(60,000) Increase the budget to reflect the contribution received
4111221 Section 7.11 Capital Income-Roads	Cap Inc	(13,450,630)	(19,254,542)	(5,000,000) Increase the budget to reflect the contribution received
4111221 Section 7.11 Capital Income-Roads	Cap Inc	(617,750)	(1,270,390)	(600,000) Increase the budget to reflect the contribution received
4111221 Section 7.11 Capital Income-Roads	Cap Inc	(3,967,140)	(6,760,287)	(2,000,000) Increase the budget to reflect the contribution received
4111221 Section 7.11 Capital Income-Roads	Cap Inc	(1,874,430)	(3,615,958)	(800,000) Increase the budget to reflect the contribution received
4130268 LEP Review Project	NCP Inc		(750,000)	(250,000) Grant received from State Government
4111521 Developer Contributions OPEX	Ор Ехр		43,770	50,000 Increase the budget for preparation of Section 7.11 Plan drafting and exhibition
4111500 Planning Proposal	Ор Ехр	105,770	3,481	(100,000) Transfer to Agency staff budget
4111500 Planning Proposal	Ор Ехр		76,412	100,000 Transfer funding from Consultant Fees to agency staff budget
4111500 Planning Proposal	Op Inc	(139,880)		139,880 Adjustment to Planning Proposal income to reflect Moratorium on applications

3211067 Corporate Program

Total Environmental program

		Approved Budget 2018/2019	Actual 2018/2019	Proposed Changes 2018/2019	
egulatory program					
511001 Building & Land Use Enforcement Administration	Op Inc	(1,227,400)	(863,080)	(100,000)	Income trending ahead of budget on the tail of a building boom. Market is predicted to slow.
511001 Building & Land Use Enforcement Administration	Op Inc	(104,450)	(119,153)	(25,000)	Income trending ahead of budget on a back of increased hoarding fees in December Quarter. New commencements expected to slow over next two quarters
1911156 Macquarie Park Parking Scheme	Op Inc	(1,286,520)	(1,008,798)	(150,000)	Income better than originally forecasted
411406 Civica e-services	Ор Ехр	35,870	(5,822)	(34,159)	Reduced the budget as software has been replaced
411580 Fieldworker Connectivity App Health & Bld License Fees	Ор Ехр	47,440		(37,065)	Project will be completed by the end of March Quarter, therefore only one quarter maintenance fee is required
811081 Development Assessments	Ор Ехр	713,530	223,551	50,000	Increase consultant budget to cover staff shortage
911008 Appeals	Ор Ехр	67,505	16,107	(20,000)	Reduce the budget to reflect the actuals
011134 Information Services	Ор Ехр	108,362	43,786	(15,000)	Reduce the budget to reflect the actuals
411042 Certification	Ор Ехр			10,000	Increase budget to clear backlog from staff shortage
711213 Routine Inspections	Ор Ехр			30,000	Increase to cover staff shortage and staff on extended sick leave
.211035 Case Management	Ор Ехр	73,450	24,997	(15,000)	Reduce the budget to reflet the actuals
930757 School Zone Parking Officers	NCP Inc	(216,000)		90,000	Project only commenced in November
930757 School Zone Parking Officers	NCP Exp	216,000		(90,000)	Project only commenced in November
911156 Macquarie Park Parking Scheme	To Res			150,000	Additional parking income to be transferred to Reserve as per Council Resolution
otal Regulatory program				(156,224)	
Catchment program					
33119 Oper - Road Drainage (P & C & SS)	Ор Ехр	2,339,240	610,131	190,000	Saving made from Footpath and Roads Program to fund Road Drainage Section
Total Catchment program				190,000	

(62)

(16,000)

(16,000) Reduce budget to reflect the actuals

Ор Ехр

44,780

Approved Budget	Actual	Proposed Changes	
2018/2019	2018/2019	2018/2019 Comments	

#### Traffic & Transport program

4710226 Development Management OPEX	Ор Ехр	386,653	409,649	350,000 Consolidate Temporary Staff budget into Ordinary Salaries & Wages Budget
4710226 Development Management OPEX	Ор Ехр	350,000		(350,000) Consolidate Temporary Staff budget into Ordinary Salaries & Wages Budget
53021 Oper - Car Parks	Ор Ехр	374,900	92,433	19,000 Savings made from Jetties & Wharves and Seawall to fund Car Parks
54021 Maint - Car Parks	Ор Ехр	47,970	5,135	29,000 Savings made from Jetties & Wharves and Seawall to fund Car Parks
4910001 Traffic & Transport Section Management	Ор Ехр	951,080	369,256	(35,430) Salaries and wages saving brought to account
54005 Maint - Traffic Facilities	Ор Ехр	195,570	124,694	26,170 Savings made in Maintenance Cycleways to fund Maintenance Traffic Facilities
Total Traffic & Transport program				38,740

#### Waste and Recycling program

5811086 DWM Income	Op Inc	(18,766,640)	(20,548,997)	(2,220,140)	Increase income to reflect the actuals
5811086 DWM Income	Op Inc	(936,860)		936,860	Consolidate Additional Service to the main Service Charge
5811086 DWM Income	Op Inc	(83,280)		83,280	Consolidate Additional Recycle Service to the main Service Charge
6010409 Construction Recycling OPEX	Op Inc	(360,670)	(471,240)	(400,000)	Realignment of Budgeted material disposal income with actuals
5810001 DWM Unit Management	Ор Ехр	524,945	295,445	30,000	Salary Split for new position - Resource Recovery Coordinator
5810401 DWM Education OPEX	Ор Ехр	58,550	124,168	5,000	Salary split for new position - Resource Recovery Coordinator
5810404 DWM Waste Billing OPEX	Ор Ехр	248,324	165,366	15,000	Salary split for new position - Resource Recovery Coordinator
5811588 DWM Business Admin Traineeship	Ор Ехр			35,000	Funding for two Business Trainee for CoR EEO and Diversity Management Plan
6010409 Construction Recycling OPEX	Ор Ехр	59,010	248,703	300,000	Realignment of Budgeted material disposal income with actuals
6130789 Recycle Right and Reduce Waste	NCP Exp			30,000	To allocate program funding from the EPA Better waste and recycling fund
6130790 Single Use Plastic Reduction	NCP Exp			50,000	To allocate program funding from the EPA Better waste and recycling fund
5810001 DWM Unit Management	From Res	(636,945)		(30,000)	Salary Split for new position - Resource Recovery Coordinator
5810401 DWM Education OPEX	From Res	(386,470)		(5,000)	Salary split for new position - Resource Recovery Coordinator
5810404 DWM Waste Billing OPEX	From Res	(324,654)		(15,000)	Salary split for new position - Resource Recovery Coordinator
5811588 DWM Business Admin Traineeship	From Res			(35,000)	Funding for two Business Trainee for CoR EEO and Diversity Management Plan
6130789 Recycle Right and Reduce Waste	From Res			(30,000)	To allocate program funding from the EPA Better waste and recycling fund
6130790 Single Use Plastic Reduction	From Res			(50,000)	To allocate program funding from the EPA Better waste and recycling fund
5811086 DWM Income	To Res	19,743,600		1,200,000	Increase income to reflect the actuals
Total Waste and Recycling program				(100,000)	

		Approved Budget 2018/2019	Actual 2018/2019	Proposed Changes 2018/2019	Comments
Property Portfolio program					
1830731 Ryde Central	NCP Exp	334,238		250,000	Increase the funding as per Council Resolution dated on 25 September 2018
5540810 Civic Centre- Essential Renewal	Сар Ехр	61,754		(61,754)	Reduce the budget as all works on the Civic Hall were completed
1830731 Ryde Central	From Res	(334,238)		(250,000)	Increase the funding as per Council Resolution dated on 25 September 2018
5540810 Civic Centre- Essential Renewal	From Res	(61,754)		61,754	Reduce the budget as all works on the Civic Hall were completed
Total Property Portfolio program					
Roads program					
54002 Maint - Roads	Ор Ехр	396,290	220,409	(20,000)	Saving made to fund Road Drainage Section
4941900 ITS Implementation	Сар Ехр	250,000		(50,000)	Reduction due to change in scope of works
4941900 ITS Implementation	From Res	(50,000)		12,500	Reduction due to change in scope of works
4941900 ITS Implementation	From Res	(150,000)		37,500	Reduction due to change in scope of works
Total Roads program				(20,000)	
Foreshore program					
53009 Oper - Seawalls/Retaining Walls	Ор Ехр	43,170	759	(9,000)	Savings made to fund Car Parks
53108 Oper - Jetties, Wharves	Ор Ехр	52,790		(20,000)	Savings made to fund Car Parks
54009 Maint - Seawalls/Retaining Walls	Ор Ехр	24,160	2,376	(15,000)	Savings made to fund Car Parks
54108 Maint - Jetties, Wharves	Ор Ехр	25,600	2,479	(4,000)	Savings made to fund Car Parks
Total Foreshore program				(48,000)	
Paths and Cycleways program					
53003 Oper - Footpaths & Nature Strips	Ор Ехр	1,214,020	411,680	(100,000)	Saving made to fund Road Drainage Section
54001 Maint - Cycleways	Ор Ехр	140,710	60,225	(26,170)	Savings made in Maintenance Cycleways to fund Maintenance Traffic Facilities
54003 Maint - Footpaths & Nature Strips	Ор Ехр	868,630	338,301	(70,000)	Saving made to fund Road Drainage Section
4742866 Field of Mars Shared Use Path	Cap Exp	30,000		300,000	Construct a Shared Use Path (SUP) in the vicinity of Field of Mars along Pittwater Road above the existing box culvert over Buffalo Creek and extend the SUP via the existing Buffalo Creek car park
4742866 Field of Mars Shared Use Path	From Res	(30,000)		(300,000)	Construct a Shared Use Path (SUP) in the vicinity of Field of Mars along Pittwater Road above the existing box culvert over Buffalo Creek and extend the SUP via the existing Buffalo Creek car park
Total Paths and Cycleways program				(196,170)	

Approved Budget 2018/2019	



# Consolidated Income & Expenditure Estimates 2018/2019

# Includes all Special Rates & Levies

PROJECTED OPERATING RESULT	Original Budget 2018/2019 \$'000	C/Over Budget 2018/2019 \$'000	TOTAL Original Budget 2018/2019 \$'000	Sep Changes 2018/2019 \$'000	Dec Changes 2018/2019 \$'000		Jun Changes 2018/2019 \$'000	PROPOSED Budget 2018/2019 \$'000	ACTUAL YTD 2018/2019 \$'000	Budget 2018/2019	VARIANCE TO ACTUAL 2018/2019 \$'000
OPERATING REVENUE											
Rates & Annual Charges	87,949		87,949	(357)	1,265			88,857	89,267	87,592	(410)
User Charges & Fees	17,863		17,863	86	70			18,019	11,441	17,949	6,578
Interest	4,574		4,574	688				5,262	4,111	5,262	1,151
Other Operating Revenue	12,538		12,538	(49)	461			12,950	5,938	12,489	7,012
Operating Grants & Contributions	7,360	35	7,395	(1,646)	263			6,012	4,303	5,749	1,709
TOTAL OPERATING REVENUE	130,284	35	130,319	(1,278)	2,059			131,100	115,060	129,041	16,040
OPERATING EXPENSES											
Employee Costs	49,974		49,974	194	25			50,192	24,670	50,167	25,523
Materials & Contracts	34,329	981	35,310	128	925			36,363	17,193	35,438	19,171
Borrowing Costs	133		133					133	57	133	76
Other Operating Expenses	18,124		18,124	114	13			18,250	11,103	18,238	7,147
TOTAL OPERATING EXPENSES	102,559	981	103,541	436	963			104,939	53,022	103,976	51,917
Operating Result Before Capital Amounts	27,725	(947)	26,778	(1,714)	1,096			26,161	62,038	25,065	(35,877)
Capital Grants & Contributions	20,780	55	20,835	4,191	8,480			33,505	33,897	25,026	(392)
In-kind Contributions											
Net Gain / (Loss) on Disposal of Assets									699		(699)
Total Capital Income	20,780	55	20,835	4,191	8,480			33,505	34,596	25,026	(1,090)
Operating Result Before Depreciation	48,505	(891)	47,613	2,477	9,576			59,666	96,634	50,090	(36,968)
Depreciation & Impairment	19,416		19,416					19,416	1,046	19,416	18,370
Operating Result	29,088	(891)	28,197	2,477	9,576			40,250	95,588	30,674	(55,338)



# Consolidated Income & Expenditure Estimates 2018/2019

# Includes all Special Rates & Levies

			TOTAL									
PROJECTED FUNDING	Original Budget	C/Over Budget	Original Budget	Sep Changes	Dec Changes	Mar Changes	Jun Carryovers	Jun Changes	PROPOSED Budget	ACTUAL YTD		VARIANCE TO ACTUAL
OPERATING RESULT	29,088	(891)	28,197	2,477	9,576	Changes	Carryovers	Changes	40,250	95,588		(55,338)
Funding	20,000	(001)	20,107	2, 11 1	0,070				10,200	00,000	00,071	(00,000)
ADD (Non-Cash) - Depreciation	19,416		19,416						19,416	1,046	19,416	18,370
ADD (Non-Cash) - ELE Accruals	,		,						,	.,0.0	10,110	. 0,00
ADD (Non-Cash) - Interest on Security Deposits - Accruals												
ADD Book Value of Assets Disposed	1,200		1,200						1,200	343	1,200	857
Cash Available to Fund Capital Expenditure	49,705	(891)	48,813	2,477	9,576				60,866	96,977	51,290	(36,111)
CAPITAL EXPENDITURE												
City Planning and Development	6,589	3,094	9,684	4	225				9,912	3,120	9,687	6,792
City Works and Infrastructure	32,975	11,346	44,321	3,523	203				48,048	17,011	47,845	31,037
Customer and Community Services	2,576	174	2,750	44	6				2,800	648	2,794	2,152
Corporate and Organisational Support Services	2,498	564	3,062	550					3,612	1,065	3,612	2,547
TOTAL CAPITAL EXPENDITURE	44,639	15,178	59,817	4,121	434				64,372	21,844	63,938	42,528
Cash Flow to Fund	5,066	(16,070)	(11,004)	(1,644)	9,142				(3,506)	75,133	(12,648)	(78,639)
Financed by:												
Opening Working Capital	4,608	397	5,005						5,005	5,005	5,005	
Borrowings												
New Borrowings	700		700						700		700	700
Less: Loan Repayments	(951)		(951)						(951)	(686)	(951)	(265)
Net Loan Funds (Payments/Receipts)	(251)		(251)						(251)	(686)	(251)	435
Reserves	(4,815)	16,070	11,255	1,644	(9,142)				3,757	50	12,899	3,707
Closing Working Capital	4,608	397	5,005	0	0				5,005	79,502	5,005	(74,497)